



Corrigendum: Exploration of the Role of Serine Proteinase Inhibitor A3 in Alcohol Dependence Using Gene Expression Omnibus Database

Bo Zhang 1t, Gang Wang 2t, Cheng Bing Huang 3t, Jian Nan Zhu 3, Yong Xue 3 and Jian Hu 1t

¹ Department of Psychiatry, The First Affiliated Hospital of Harbin Medical University, Harbin, China, ² Department of Substance Dependence, Wuhan Mental Health Center, Wuhan, China, ³ The Third People's Hospital of Huai'an, Huai'an, China

Keywords: alcohol dependence, bioinformatics analysis, differently expressed genes, SERPINA3, relapse biomarkers

A Corrigendum on

OPEN ACCESS

Edited and reviewed by:

Francesco Paolo Busardò, Marche Polytechnic University, Italy

*Correspondence:

Jian Hu hj13936170818@163.com

[†]These authors have contributed equally to this work

Specialty section:

This article was submitted to Addictive Disorders, a section of the journal Frontiers in Psychiatry

Received: 18 January 2022 Accepted: 09 February 2022 Published: 15 March 2022

Citation:

Zhang B, Wang G, Huang CB, Zhu JN, Xue Y and Hu J (2022) Corrigendum: Exploration of the Role of Serine Proteinase Inhibitor A3 in Alcohol Dependence Using Gene Expression Omnibus Database. Front. Psychiatry 13:857211. doi: 10.3389/fpsyt.2022.857211 Exploration of the Role of Serine Proteinase Inhibitor A3 in Alcohol Dependence Using Gene Expression Omnibus Database

by Zhang, B., Wang, G., Huang, C. B., Zhu, J. N., Xue, Y., and Hu, J. (2022). Front. Psychiatry 12:779143. doi: 10.3389/fpsyt.2021.779143

In the original article, there was a mistake in **Figure 5** as published. We found a problem with the layout of the images. **Figure 5** should contain two charts, the **Figures 5**, **6** in the original article as published.

In the original article, there was a mistake in **Figure 6** as published. We found a problem with the layout of the images. **Figure 6** should be **Figure 7** in the original article as published.

In the original article, there was a mistake in **Figure 7** as published. We found a problem with the layout of the images. **Figure 7** should be **Figure 8** in the original article as published.

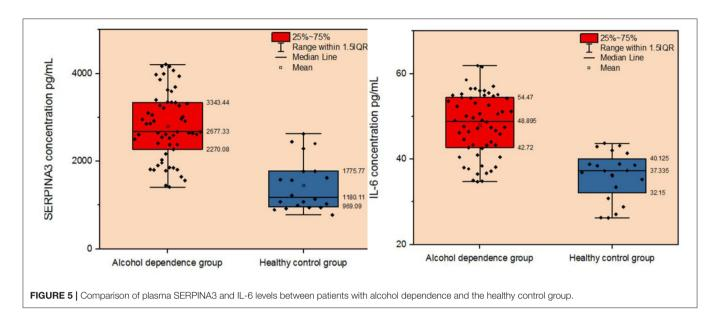
In the original article, there was a mistake in **Figure 8** as published. We found a problem with the layout of the images. **Figure 8** should be the chart which was contained inside the Supplemental Material in the original article as published. The corrected figures appear below.

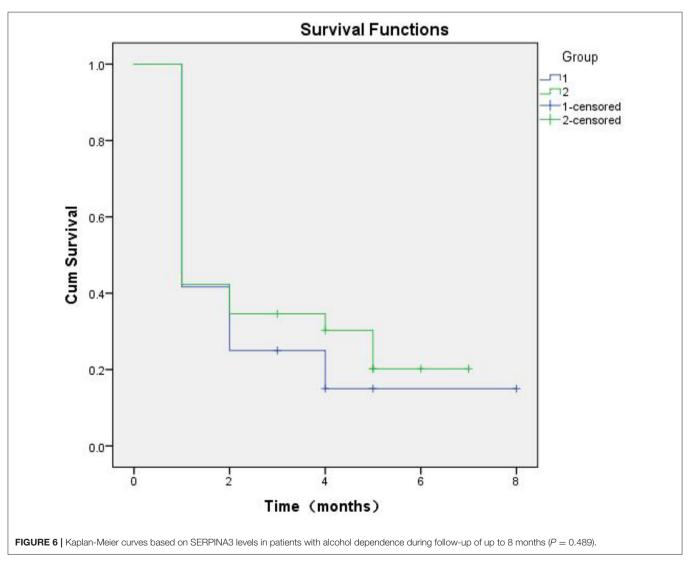
The authors apologize for these errors and state that they do not change the scientific conclusions of the article in any way. The original article has been updated.

Publisher's Note: All claims expressed in this article are solely those of the authors and do not necessarily represent those of their affiliated organizations, or those of the publisher, the editors and the reviewers. Any product that may be evaluated in this article, or claim that may be made by its manufacturer, is not guaranteed or endorsed by the publisher.

Copyright © 2022 Zhang, Wang, Huang, Zhu, Xue and Hu. This is an open-access article distributed under the terms of the Creative Commons Attribution License (CC BY). The use, distribution or reproduction in other forums is permitted, provided the original author(s) and the copyright owner(s) are credited and that the original publication in this journal is cited, in accordance with accepted academic practice. No use, distribution or reproduction is permitted which does not comply with these terms.

1





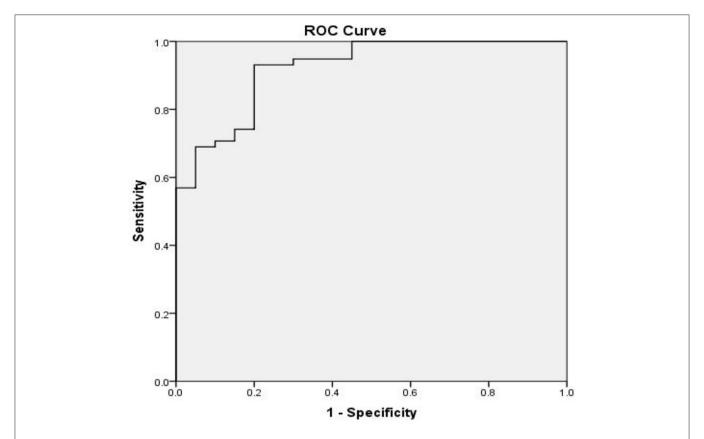


FIGURE 7 | Receiver operator characteristic (ROC) curve based on SERPINA3 levels in patients with alcohol dependence. The area under the curve (AUC) for SERPINA3 was 0.921 (P < 0.0001), sensitivity was 93.1%, and specificity was 80.0%.

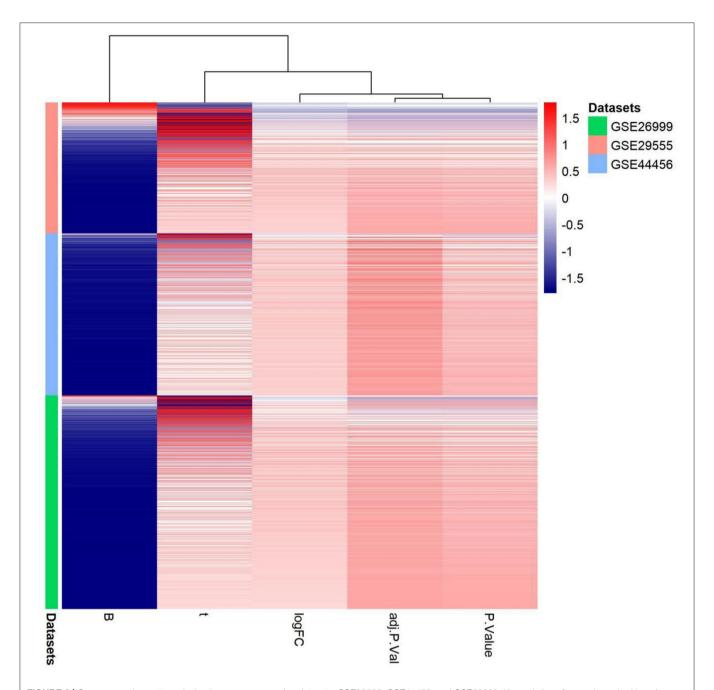


FIGURE 8 | Gene expression patterns in the three gene expression datasets: GSE29555, GSE44456, and GSE62699. Upregulation of genes is marked in red; downregulation of genes is marked in blue.