

Water and Nitrogen Management at the Booting Stage Affects Yield, Grain Quality, Nutrient Uptake, and Use Efficiency of Fragrant Rice Under the Agro-Climatic Conditions of South China

Siying Deng^{1,2}, Umair Ashraf^{1,3*}, Mohsin Nawaz⁴, Ghulam Abbas⁵, Xiangru Tang^{1,2} and Zhaowen Mo^{1,2*}

OPEN ACCESS

Edited by:

Mohsin Tanveer, University of Tasmania, Australia

Reviewed by:

Min Huang, Hunan Agricultural University, China Md Abdur Rouf Sarkar, Bangladesh Rice Research Institute, Bangladesh Deepak Kumar Verma, Indian Institute of Technology Kharagpur, India Sai Sravan, ICAR-CRIDA, India

*Correspondence:

Umair Ashraf umair.ashraf@ue.edu.pk Zhaowen Mo scaumozhw@126.com

Specialty section:

This article was submitted to Crop and Product Physiology, a section of the journal Frontiers in Plant Science

Received: 29 March 2022 Accepted: 23 May 2022 Published: 13 June 2022

Citation:

Deng S, Ashraf U, Nawaz M, Abbas G, Tang X and Mo Z (2022) Water and Nitrogen Management at the Booting Stage Affects Yield, Grain Quality, Nutrient Uptake, and Use Efficiency of Fragrant Rice Under the Agro-Climatic Conditions of South China. Front. Plant Sci. 13:907231. doi: 10.3389/fpls.2022.907231 ¹State key Laboratory for Conservation and Utilization of Subtropical Agro-Bioresources, College of Agriculture, South China Agricultural University, Guangzhou, China, ²Scientific Observing and Experimental Station of Crop Cultivation in South China, Ministry of Agriculture, Guangzhou, China, ³Division of Science and Technology, Department of Botany, University of Education, Lahore, Pakistan, ⁴College of Agriculture, Hainan University, Haikou, China, ⁵Plant Physiology Section, Agronomic Research Institute, Ayub Agricultural Research Institute, Faisalabad, Pakistan

The present study was conducted to assess the effects of water and nitrogen applications at the booting stage on yield, grain quality, and nutrient use efficiencies in fragrant rice in the early (March–July) and late (July–November) seasons of 2013. The experiment was comprised of two fragrant rice cultivars, i.e., Nongxiang 18 and Basmati; three nitrogen levels, i.e., 0kgNha⁻¹ (N0), 30kgNha⁻¹ (N1), and 60kgNha⁻¹ (N2); and three water levels, i.e., 2–4 cm water layer well-watered (W0), water with a soil water potential of -15 ± 5 kPa (W1), and water with a soil water potential of -25±5kPa (W2), which were randomized in a split-split plot design. Results showed that Basmati produced a higher grain yield than Nongxiang 18 (16.20 and 9.61% in the early and late season, respectively), whereas the W1 exhibited the maximum grain yield and harvest index. The moderate application of nitrogen (N1) at the booting stage resulted in higher grain yield, nevertheless, cultivar, water, and nitrogen revealed different trends for some of the grain quality attributes, i.e., brown rice rate, milled rice rate, head milled rice rate, protein content, and amylose content as well as nutrient uptake and use efficiencies in the double rice production system. Basmati had a higher nitrogen harvest index (NHI; 18.28-20.23%) and P harvest index (PHI; 3.95–12.42%) but lower physiological P use efficiency for biomass (PPUEB; 7.66–23.66%) and physiological K use efficiency for biomass (PKUEB; 2.53–7.10%) than Nongxiang 18 in both seasons. Furthermore, the grain number per panicle, biomass yield, grain P uptake, and the whole plant P uptake were significantly related to the grain yield of fragrant rice. In both seasons, the interaction of water and nitrogen (W×N) had a significant effect on panicle number, grain quality attributes, and N, P uptake of straw, as well as the physiological N, P use efficiency for grain and the physiological N, K use efficiency for biomass. Overall, results suggest that moderate nitrogen and irrigation input at the booting stage could be feasible to improve the productivity and quality of the double rice production system with improved nutrient use efficiency under the agro-climatic conditions of South China.

Keywords: biomass, grain yield, nutrient, rice quality, water management

INTRODUCTION

China contributes about 30% of global rice production wherein fragrant rice is popular due to its pleasant aromatic character and excellent cooking qualities (Bryant and McClung, 2011; Mo et al., 2015; Ashraf and Tang, 2017; Dias et al., 2021). Fragrant rice is traded worldwide at a premium price due to its excellent cooking qualities (Sakthivel et al., 2009), thus increasing the farmers' interest in enhancing areas under fragrant rice cultivation in China (Li et al., 2022; Lin et al., 2022). Fragrant rice is an ancient, well-known rice type that has secured a leading position due to end-user preference for its aroma and other qualities (Fu et al., 2021; Xie et al., 2021). However, regional climate variabilities as well as management and genetic factors not only affect growth and productivity but also regulate the quality of the fragrant rice (Singh et al., 2005, 2006; Ashraf et al., 2017; Li et al., 2021a,b). Moreover, substantial improvements have also been made to enhance the productivity and quality of fragrant rice by integrating advanced agricultural practices with modern plant breeding approaches (Sautter et al., 2006; Zhang et al., 2021).

Furthermore, efficient nutrient management could also be important to improve the productivity and quality of fragrant rice (Li et al., 2021a,b). Nitrogen (N), which is an important plant nutrient component, ranged from 2.17 to 52.61 mg/g in leaves with 17.55 mg/g dry weight in the north-south transect of eastern China (Ren et al., 2007). Moreover, the nitrogen content of japonica and indica rice was 27 and 25g/kg dry weight, respectively, which can be used as a critical index of nitrogen deficiency in rice (Wang et al., 2016). Furthermore, the grain quality of rice was found to be strongly linked with nitrogen fertilization (Ishfaq et al., 2020), whereas N application also exhibits a considerable role in the milling quality of rice and aggravates the lusciousness of cooked rice (Champagne et al., 2009). The increase in protein content and decrease in amylose content as a result of N application makes the cooked rice hard, scabrous, and sticky in texture and increased the gel cohesiveness (Gunaratne et al., 2011; Singh et al., 2011), and such characteristics are therefore dependent on N-fertilizer application and the characteristics of cultivars (Hussain et al., 2014).

On the other hand, increased nitrogenous fertilizer application rates did not achieve high utilization efficiency in China, where this was found to be 20-30% lower than the world's average (Yan et al., 2017). The average N application rate for rice is 180 kg N ha⁻¹ year⁻¹ in China, but in some parts, it exceeded 450 kg Nha-1 (Zhang and Li, 2003; Miao et al., 2011; Zhao et al., 2012; Ju et al., 2015). During the last three decades, the average amount of nitrogen fertilizer applied in South China was 284 kg ha⁻¹ (Huang et al., 2020). However, some unreasonable applications of nitrogen fertilizer phenomena limit the optimization of nitrogen fertilizer uptake and utilization efficiency (Ju and Gu, 2014; Zhao et al., 2015), which might be attributed to farmers' traditional ideas and lack of interest in utilizing advanced agronomic management measures (Yao et al., 2018; Li et al., 2020). Moreover, excessive use of N fertilizers in fragrant rice promotes vegetative growth and reduces the seed set and/or grain formation (Singh et al., 2017). The low nitrogen use efficiency (NUE) in the rice production system has not only decreased the stability of the rice yield but also increased the burden on environmental sustainability (Azusa et al., 2016).

In addition to N, there is no doubt that water management is crucial in the rice production systems of South China. The area using the double-cropping rice system in South China is about 620×10^4 hm² (Ai et al., 2014), whereas the demand for water irrigation is 135 mm for early rice and 265 mm for late rice in the region of South China (Luo et al., 2022). However, excess application of water and low water use efficiencies have always been problems in rice production systems (Hamoud et al., 2019). Various water-saving technologies have recently been developed in rice-based cropping systems to improve water use efficiencies as well as to maintain and/or improve rice productivity (Li, 2006; Sagwal et al., 2022). In this regard, alternate wetting and drying (AWD) is one of the best methods to improve water use efficiency and cost-effective rice production (Bouman and Tuong, 2001; Ashraf et al., 2018). Its application largely depends on the weather conditions and/or soil water contents/potential. Based on Emergy analysis, the doublecropping rice pattern in South China produces less environmental pressure and greater potential for sustainable development (Feng et al., 2019). So, unlike genetic, the agronomical and crop management factors thus largely affect the productivity, quality, and resource use efficiencies of rice-based cropping systems.

Moderate water-nitrogen interaction is beneficial to reducing a series of ecological and environmental problems (He et al., 2016) as well as regulating nitrogen within the rhizosphere and root ecological environment (Wu et al., 2021). Compared with local farmers' practice (LFP), field-specific nitrogen management and irrigation with alternate wetting and moderate drying not only improved grain yield but also nitrogen and water use efficiency (Xue et al., 2013). Meanwhile, water and nitrogen fertilizer management had altered the magnitude of nitrogen, phosphorus, and potassium uptake in rice; significant synergistic effects of nitrogen, phosphorus, and potassium under the condition of water and nitrogen interaction were even observed (Sun et al., 2011; Yu et al., 2019). Although water and nitrogen management measures are important management for fragrant rice production, there is still a lack of specific information in this regard. Therefore, the present study was conducted to determine the relationships between N levels and water regimes for possible contemporary improvements in the yield, quality, and water and nitrogen use efficiencies as well as to evaluate the relationships between grain yield and nutrient uptake and use efficiencies in the double rice production system in South China.

MATERIALS AND METHODS

Experimental Site, Description, and Design

Field experiments were conducted over two seasons—during the early (March–July) and late (July–November) seasons in 2013—at the Experimental Research Farm, College of Agriculture, South China Agricultural University (SCAU), Guangzhou, China (23°09'N,

113°22′E and 11m above the sea level). This region has a sub-tropical type of climate with an annual average temperature between 21 and 29°C with 70–80% relative humidity (RH). The experimental farm has been under paddy cultivation for many years. The soil properties of the experimental site and meteorological data are been presented in **Tables 1** and **2**, respectively.

Two popular fragrant rice cultivars, i.e., Nongxiang 18 and Basmati, were grown during both early and late seasons. The N, P2O5, and K2O were applied at 90, 90, and 195 kgha-1 in the form of urea, calcium superphosphate, and potassium chloride, respectively, as basal doses. Additional doses of N were applied at the tillering at 30 kg N ha⁻¹. The experimental treatments comprised of three N levels, i.e., 0kgNha⁻¹ (N0), 30kgNha⁻¹ (N1), and 60 kg N ha⁻¹ (N2), and three levels of water treatments, i.e., 2-4 cm water layer well-watered (W0), water with a soil water potential of -15 ± 5 kPa (W1), and water with a soil water potential of -25 ± 5 kPa (W2) at the booting stage. The water treatments were in accordance with Yang et al. (2007). The treatment period for both seasons was 30 days, i.e., 12 May to 12 June for the early season and 1 September to 1 October 2013 for the late season. Apart from the treatment period, all plots were flooded 3 days after transplanting with a water depth of 2-4 cm for 7 days before maturity. The pest and weed control were implemented according to the guidelines for fragrant rice cultivation in South China (Tang et al., 2014).

The treatments were randomized in a split-split plot design with cultivars in the main plot, water levels in sub-plots, and nitrogen levels in sub-sub plots in triplicate. The plot size was $3 \text{ m} \times 5 \text{ m}$ (375 hills plot⁻¹). Seedlings from early rice (21 days old) and late rice (17 days old) from wet bed nurseries were transplanted at a rate of 2 seedlings per hill at a $20 \text{ cm} \times 20 \text{ cm}$ (2.5×10^5 hills ha⁻¹) planting distance on 31 March and 2 August and harvested on 12 July and 1 November for the early and late seasons, respectively. The nursery of the late season develops earlier and grows faster than the early season due to the natural climatic conditions of the region (Li et al., 2016).

Sampling and Data Collection

At maturity, 25 hills from each plot were harvested in triplicate, threshed manually, and three 100g samples were oven-dried at 105° C to constant weight to calculate the water content and then converted into 14% grain moisture content. Panicles were threshed manually from five random hills to count the total and filled grain percentage. A rice blower and husk separator were used to separate the filled and empty hulls, and the seed setting rate was calculated as the filled grains/total number of grains ×100. Five samples of 1,000 grains were taken randomly from the filled seed lot and weighed to get the 1,000-grain weight (g). The panicle numbers were counted from 1 m^2 to measure the

number of panicles per m², and then five hills were separated into leaves, stems, and grains for dry matter determination and nutrient (N, P, and K) accumulation and distribution analyses. The plant parts were dried to a constant weight in an oven at 80°C. For nutrient measurement in plant tissues, oven-dried samples were ground into powder and digested and analyzed for N, P, and K by the method described by Lu (1999). The digestion was then used to determine the total N content by the Kjeldahl method with a 2300 Kjeltec Analyzer Unit (Foss Tecator AB, Swedish). The P and K contents were determined by using the UV-VIS Spectrophotometer UV-2550 (SHIMADZU, Japan) and the Atomic Absorption Spectrophotometer AA-6300C (SHIMADZU, Japan) method, respectively.

The harvest index was calculated as (grain yield/aboveground dry biomass) \times 100%. The physiological N, P, and K use efficiency for grain (biomass) was defined as the weight of grain (biomass) divided by total N, P, and K uptake (Jiang et al., 2004). The N, P, and K harvest index was defined as the total N, P, and K uptake in grain divided by total N, P, and K in the whole plant (Albrizio et al., 2010).

The grains (500g) from the harvested seed lot (stored at room temperature in a well-aerated storage room for at least 3 months) were taken for quality analyses. The brown rice rate was tested with a rice huller (Jiangsu, China) whereas the milled rice and head milled rice rates were estimated with a Jingmi testing rice grader (Zhejiang, China) and calculated as follows:

Brown rice rate = brown rice weight/rice sample weight $\times 100\%$

Milled rice rate = milled rice weight/rice sample weight \times 100%. Head milled rice rate = milled rice weight/rice sample weight \times 100%.

The amylose and protein contents of grains were measured by using an Infratec 1241 grain analyzer (FOSS-TECATOR).

Data Analysis

The data analyses and correlation coefficients were estimated with Statistix version 8 (Analytical, and Tallahassee, Florida, United States) whilst the differences amongst treatments were separated by the least significant difference (LSD) test at a 0.05 level of significance.

RESULTS

Dry Biomass, Yield, and Yield Components

For water treatments, the W1 had the highest grain yield in the early season (748.24 gm^{-2}), followed by the late season (621.14 gm^{-2}). Compared with W0, the grain yield was increased by 30.57 and 21.83% under W1 and W2 treatments during the early season whilst it was decreased by 0.18 and 5.11% under the same water

TABLE 1 | Properties of the experimental field soil during both the early and late seasons of the double rice cropping system in South China.

Growing seasons	Organic matter (g kg ⁻¹)	Total N (g kg⁻¹)	Total P (g kg⁻¹)	Total K (g kg⁻¹)	Available N (mg kg ⁻¹)	Available P (mg kg ⁻¹)	Available K (mg kg ⁻¹)
Early season	23.3	1.1	1.1	24.4	114.3	61.3	127.0
Late season	25.7	1.4	1.0	17.5	85.5	25.1	153.2

TABLE 2	The meteorological data of the experimental site during the early	y and late seasons of the double rice cropping system in South China.

Month	Mar.	Apr.	May.	Jun.	Jul.	Aug.	Sep.	Oct.	Nov.
Temperature (°C)	19.6	20.9	25.6	28	27.9	27.9	27	23.6	19.5
Humidity (%)	80	86	86	81	82	83	79	66	71
Rainfall (mm)	177.1	268.4	302.7	229.1	273.3	396.6	203.7	5.9	40.3
Sunshine hours (h)	86.8	38.8	73.9	167.3	177.3	162.3	176.1	224.4	150.1

TABLE 3 | Grain yield and yield components as affected by water, nitrogen, and cultivars in the early and late seasons of double rice cropping system in South China.

Treatment		Grain yield (g m⁻²)	Panicle number per m ²	Grain number per panicle	Seed setting rate (%)	1,000 grain weight (g)
Early season						
Cultivar	Nongxiang 18	622.54 b	199.44 a	148.22 b	77.474 a	27.587 a
	Basmati 385	723.75 a	195.19 b	185.50 a	77.228 a	26.914 b
Water	WO	573.06 b	190.83 c	157.64 b	70.086 b	27.342 a
	W1	748.24 a	195.56 b	180.42 a	79.565 a	27.131 b
	W2	698.15 a	205.56 a	162.53 b	79.403 a	27.274 ab
Nitrogen	NO	666.07 a	184.17 c	171.72 a	78.834 a	27.014 b
	N1	668.37 a	201.39 b	166.74 b	76.318 a	27.343 a
	N2	685.01 a	206.39 a	162.12 c	76.901 a	27.394 a
ANOVA	Water (W)	45.01**	39.95**	34.06**	11.92*	4.29 ns
	Nitrogen (N)	0.49 ns	69.99***	3.52 ns	2.40 ns	21.61***
	W×N	2.00 ns	7.84**	10.34***	5.79**	37.19***
	Cultivar (C)	31.54***	11.02**	120.46***	0.09 ns	253.17***
	W×C	8.53**	56.02***	2.57 ns	17.30***	6.67**
	N×C	1.22 ns	11.08***	3.10 ns	1.49 ns	54.88***
	W×N×C	1.07 ns	0.96 ns	1.05 ns	2.37 ns	22.92***
Late season						
Cultivar	Nongxiang 18	583.24 b	205.56 a 162.53 b 79.403 184.17 c 171.72 a 78.834 201.39 b 166.74 b 76.318 206.39 a 162.12 c 76.901 39.95^{**} 34.06^{**} 11.92^{**} 69.99^{***} 3.52 ns 2.40 n 7.84^{**} 10.34^{***} 5.79^{**} 11.02^{**} 120.46^{***} 0.09 n 56.02^{***} 2.57 ns 17.30^{**} 11.08^{***} 3.10 ns 1.49 n 0.96 ns 1.05 ns 2.37 n 237.15 a 124.28 b 79.172 225.67 b 139.22 a 85.869 233.17 a 139.15 a 80.288 232.33 a 132.17 b 85.541 228.72 a 123.94 c 81.322 214.83 c 134.33 a 83.312 232.61 b 131.09 a 82.928 246.78 a 129.84 a 81.321 1.10 ns 41.48^{**} 9.46^{*} 79.37^{***} 2.36 ns 2.00 n	79.172 b	27.121 b	
	Basmati 385	639.30 a	225.67 b	139.22 a	85.869 a	28.138 a
Water	WO	622.24 a	233.17 a	139.15 a	80.288 b	27.542 a
	W1	621.14 a	232.33 a	132.17 b	85.541 a	27.748 a
	W2	590.43 b	228.72 a	123.94 c	81.732 b	27.598 a
Nitrogen	NO	584.00 b	214.83 c	134.33 a	83.312 a	27.502 b
	N1	629.11 a	232.61 b	131.09 a	82.928 a	28.034 a
	N2	620.70 a	246.78 a	129.84 a	81.321 a	27.353 b
ANOVA	Water (W)	7.00*	1.10 ns	41.48**	9.46*	2.16 ns
	Nitrogen (N)	15.54***	79.37***	2.36 ns	2.00 ns	12.46**
	W×N	2.55 ns	9.09**	0.85 ns	2.23 ns	3.18 ns
	Cultivar (C)	94.85***	29.57***	59.98***	62.24***	258.61***
	W×C	26.37***	7.67**	1.46	4.26*	4.33*
	N×C	28.45***	19.25***	5.96*	1.67 ns	1.49 ns
	W×N×C	8.96***	1.23 ns	3.46*	1.33 ns	24.40***

Different low case letters indicate the significant difference among treatments at 0.05 level. N0: $0 \log Nha^{-1}$, N1: $30 \log Nha^{-1}$, N2: $60 \log Nha^{-1}$. W0: well-watered, W1: soil water potential was $-15 \pm 5 kPa$, W2: soil water potential was $-25 \pm 5 kPa$. *Significant at p < 0.05, **Significant at p < 0.01, ***Significant at p < 0.001, and ns: non-significant.

treatments during the late season, respectively. However, the reduction in grain yield was found non-significant for W1 in the late season rice. Compared to N0, N1, and N2 significantly increased grain yield by 7.72 and 6.28%, respectively, in the late season rice. The improvement of grain yield was also observed for N1 and N2 in the early season but remained non-significant. Moreover, Basmati showed a significantly higher grain yield than Nongxiang 18 (16.20 and 9.61% in the early and late seasons, respectively). Moreover, Basmati had a lower panicle number (2.13 and 4.84%) and low harvest index (2.13 and 4.84%) than Nongxiang 18 but had a higher grain number per panicle (25.15 and 12.03%), higher straw weight (20.37 and 9.05%), and a higher biomass yield (18.18 and 15.89%) in the early and late season, respectively. Regarding cultivars, the seed setting rate and 1,000 grain weight

showed an opposite trend for both seasons. Reduced water levels resulted in higher panicle numbers, grain numbers per panicle, and biomass yield in the early season than well-water treatments, however, an opposite trend was observed for the late season. The straw weight was found the highest under W2 treatment in the early season (914.58 gm⁻²) whilst lower than control in the late season. The N1 and N2 resulted in an increased panicle number, straw weight, and biomass yield but decreased grain number per panicle and seed setting rate. The 1,000 grain weight increased with increasing nitrogen levels, but the opposite trend was investigated for harvest index in the early season. The N1 treatment had the highest 1,000 grain weight (28.03 g) and harvest index (43.39%) in the late season (**Tables 3** and 4). In addition, water and nitrogen (W×N) were found statistically significant (P<0.05)

Treatment		Strew weight(g/m²)	Biomass yield (g/m²)	Harvest index (%)
Early season				
Cultivar	Nongxiang 18	785.09 b	1405.7 b	44.67 a
	Basmati 385	945.01 a	1661.3 a	43.68 a
Water	WO	847.32 b	1455.1 c	39.73 b
	W1	833.25 b	1494.0 b	50.52 a
	W2	914.58 a	1651.5 a	42.28 b
Nitrogen	NO	827.15 b	1511.7 b	44.70 a
0	N1	854.55 b	1512.1 b	44.19 a
	N2	913.45 a	1576.8 a	43.64 a
ANOVA	Water (W)	16.20*	158.24***	28.62**
	Nitrogen (N)	9.04**	17.89***	0.26ns
	W×N	3.52*	7.22**	1.92 ns
	Cultivar (C)	253.09***	528.49***	0.61 ns
	W×C	12.47***	68.21***	0.01 ns
	N×C	21.21***	22.94***	4.40*
	W×N×C	30.17***	52.69***	4.31*
Late season				
Cultivar	Nongxiang 18	871.23 b	1337.9 b	43.86 a
	Basmati 385	950.12 a	1550.5 a	41.52 b
Water	WO	964.83 a	1552.6 a	40.51 c
	W1	910.71 ab	1455.1 b	42.78 b
	W2	856.48 b	1324.9 c	44.77 a
Nitrogen	NO	854.62 b	1375.6 b	42.84 a
0	N1	929.33 a	1453.6 a	43.39 a
	N2	948.08 a	1503.4 a	42.83 a
ANOVA	Water (W)	13.15*	51.06**	21.28**
	Nitrogen (N)	9.34**	8.64**	1.07 ns
	W×N	1.61 ns	1.06 ns	0.76 ns
	Cultivar (C)	8.89**	54.14***	5.76*
	W×C	2.83 ns	6.43**	2.59 ns
	N×C	0.81 ns	1.52 ns	4.63*
	W×N×C	2.98*	2.03 ns	0.86 ns

TABLE 4 | Straw weight, biomass yield, and harvest index as affected by water, nitrogen, and cultivar in the early and late seasons of double rice cropping system in South China.

Different lower case letters indicate the significant difference among treatments at 0.05 level. N0: $0 \text{ kg} \text{ Nha}^{-1}$, N1: $30 \text{ kg} \text{ Nha}^{-1}$, N2: $60 \text{ kg} \text{ Nha}^{-1}$. W0: well-watered, W1: soil water potential was $-15 \pm 5 \text{ kPa}$. W2: soil water potential was $-25 \pm 5 \text{ kPa}$. "Significant at p < 0.05, "Significant at p < 0.01, "Significant at p < 0.01, and ns: non-significant.

regarding panicle number, grain number per panicle, seed setting rate, and 1,000 grain weight as well as straw weight and biomass yield in the early season and only for panicle numbers in the late season.

Correlation Between Yield and Yield Components and Biomass

Grain number per panicle and biomass yield were significantly and positively correlated with grain yield in both the early and late season (**Figures 1A,E**), however, the grain yield was significantly related to seed setting rate and harvest index only for the early season (**Figures 1B,F**). Further, significant and positive associations of grain yield with 1,000 grain weight and straw weight were also recorded for the late season (**Figures 1C,D**).

Grain Quality Attributes

Basmati was found to be superior to Nongxiang 18 in the late season regarding the brown rice rate, whereas reduced

irrigations increased the brown rice rate for the early season while results were found otherwise for the late season. The N2 had the highest brown rice rate, i.e., 80.22 and 83.14% in the early and the late season, respectively. The Nongxiang 18 had a substantially higher milled rice rate than Basmati for the early season, while it was lower for the late season. The milled rice rate significantly increased with the decrease in water for the early season, while an opposite trend was found for the late season. Likewise, the milled rice rate significantly decreased with the increase in nitrogen for the early season, while an opposite trend was found for the late season. Furthermore, W1 and W2 had significantly higher head milled rice rates than W0 in the early season whereas the N0 and N1 resulted in higher head milled rice rates than N2. However, a substantial increase in head milled rice rate was recorded with the increase in nitrogen for the late season. The Nongxiang 18 had a significantly lower protein content than Basmati in the early season. The protein content significantly increased under WI and W2 water treatments than W0 for the early season, while W2 showed significantly higher protein than W1 for the late season. The highest protein content was recorded in N1, i.e., 7.08 and 9.01% in the early and the seasons, respectively, compared to N0. The trend of amvlose contents under different N treatments was recorded as N0 > N2 > N1 (Table 5). In addition, water and nitrogen interaction (W×N) was found statistically significant (p < 0.05) regarding brown rice rate (%), milled rice rate (%), head milled rice rate (%), the protein content (%) and amylose content (%) in the early season. However, water and nitrogen interaction (W×N) was found statistically significant (p < 0.05) regarding all quality traits except for brown rice rate in late season rice (Table 5).

N, P, and K Uptake

Basmati showed higher grain N uptake (14.06–60.76%), grain P uptake (32.83–72.85%), straw P uptake (25.63–38.89%), whole plant P uptake (28.61–53.10%), grain K uptake (5.60–25.79%), straw K uptake (20.03–31.18%), and whole plant K uptake (20.58–28.40%) than Nongxiang 18 in both seasons. However, a lower straw N uptake and whole plant N uptake were detected for Basmati compared to Nongxiang 18 in the late season (**Table 6**).

The grain N uptake, straw N uptake, whole plant N uptake, straw P uptake, whole plant P uptake, and grain K uptake increased with the decrease in water during the early season, while an opposite trend was seen during the late season. The grain P uptake increased with the decrease in water during the early season, but the straw K uptake and the whole plant K uptake decreased with the decrease in water during the late season. In addition, the highest grain P uptake (2.10 gm^{-2}) was observed in W1 during the late season, while the highest straw K uptake (27.71 gm^{-2}) and the whole plant K uptake (30.798 gm^{-2}) were recorded in W2 during the early season (**Table 6**).

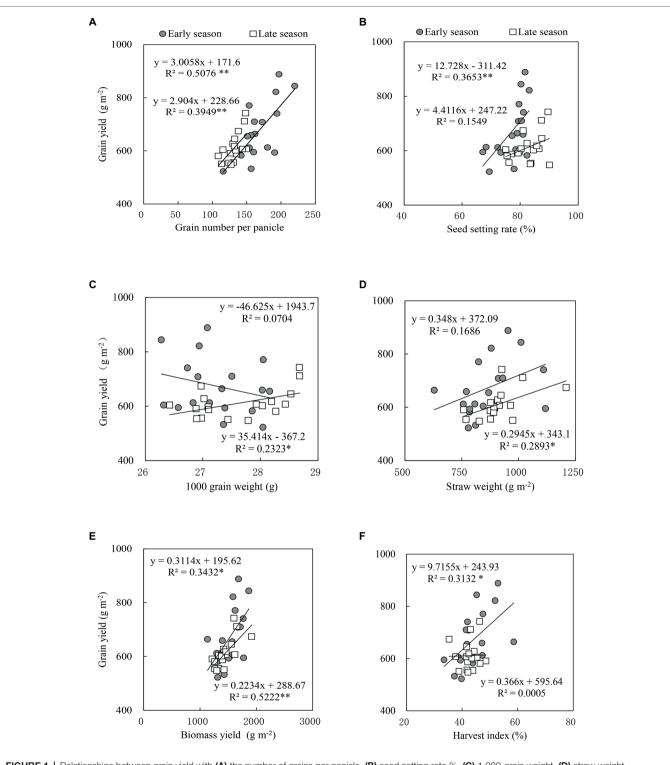


FIGURE 1 | Relationships between grain yield with (A) the number of grains per panicle, (B) seed setting rate %, (C) 1,000-grain weight, (D) straw weight, (E) biomass yield, and (F) harvest index of the early and late season of double rice cropping system in South China. **Significant at p < 0.05; *Significant at p < 0.01. A smaller R^2 value means greater variability.

The straw and whole plant P and K uptake increased with the increase in nitrogen application for both seasons. The highest grain K uptake was observed in N2, i.e., 3.00 and $2.32 \,\mathrm{g}\,\mathrm{m}^{-2}$ for the early and late seasons, respectively. In addition, water and nitrogen interaction (W×N) was found to be statistically significant (p < 0.05) regarding SNU, WPNU,

Treatment		Brown rice rate (%)	Milled rice rate (%)	Head milled rice rate (%)	Protein content (%)	Amylose content (%
Early season						
Cultivar	Nongxiang 18	80.00 a	67.90 a	49.77 a	6.79 b	23.77 a
	Basmati 385	80.06 a	66.97 b	39.69 b	6.94 a	23.67 a
Water	WO	79.39 b	66.16 c	41.87 b	6.60 c	23.81 a
	W1	80.37 a	67.83 b	45.90 a	6.68 b	23.61 a
	W2	80.32 a	68.31 a	46.41 a	7.31 a	23.74 a
Nitrogen	NO	79.99 b	67.61 a	46.89 a	6.78 b	24.42 a
	N1	79.87 b	67.56 a	47.19 a	7.07 a	22.45 b
	N2	80.22 a	67.13 b	40.11 b	6.73 b	24.28 a
ANOVA	Water (W)	226.22***	399.51***	361.00***	497.70***	0.64 ns
	Nitrogen (N)	15.65***	11.55**	518.15***	56.36***	62.20***
	W×N	5.33*	10.10***	64.62***	223.97***	48.16***
	Cultivar (C)	0.70 ns	110.66***	1626.78***	42.11***	0.88 ns
	W×C	6.83**	0.53 ns	9.36**	1168.92***	2.24 ns
	N×C	5.80*	2.57 ns	11.86***	169.29***	98.69***
	W×N×C	15.15***	32.83***	22.00***	611.51***	254.14***
Late season						
Cultivar	Nongxiang 18	82.22 b	68.04 b	61.11 b	9.02 a	18.87 a
	Basmati 385	83.05 a	69.85 a	64.37 a	8.67 b	18.89 a
Water	WO	82.79 a	69.21 a	62.73 a	8.83 ab	18.75 a
	W1	82.71 a	68.94 b	62.99 a	8.78 b	18.81 a
	W2	82.41 b	68.68 c	62.50 a	8.93 a	19.07 a
Nitrogen	NO	82.14 c	68.62 b	61.83 c	8.91 b	18.94 a
-	N1	82.63 b	68.78 b	62.68 b	9.01 A	18.71 a
	N2	83.13 a	69.43 a	63.71 a	8.63 c	18.93 a
ANOVA	Water (W)	8.75*	18.96**	0.70 ns	7.00*	0.79 ns
	Nitrogen (N)	18.06***	28.94***	18.71***	212.80***	0.38 ns
	W×N	3.23 ns	10.27***	5.78**	109.43***	17.56***
	Cultivar (C)	50.44***	366.15***	119.28***	307.20***	0.01 ns
	W×C	0.41 ns	0.56 ns	4.70*	140.40***	10.12**
	N×C	3.71*	9.20**	2.23 ns	20.80***	17.68***
	W×N×C	3.10*	1.81 ns	4.11*	147.70***	21.96***

TABLE 5 | Grain quality attributes as affected by water, nitrogen, and cultivar in early and late seasons of double rice cropping system in South China.

Different low case letters indicate the significant difference among treatment at 0.05 level. N0: $0 kg Nha^{-1}$, N1: $30 kg Nha^{-1}$, N2: $60 kg Nha^{-1}$. W0: well-watered, W1: soil water potential was $-15 \pm 5 kPa$, W2: soil water potential was $-25 \pm 5 kPa$. "Significant at p < 0.05, "Significant at p < 0.01, "Significant at p < 0.001, and ns: non-significant.

SPU, WPPU, SKU, and WPKU in the early season rice and regarding GNU, SNU, WPNU, SPU, SKU, and WPKU in the late season rice (**Table 6**).

N, P, and K Use Efficiency

Basmati had a higher NHI (18.28-20.23%) and P harvest index (PHI; 3.95-12.42%) but lower PPUEB (7.66-23.66%) and physiological K use efficiency for biomass (PKUEB; 2.53-7.10%) than Nongxiang 18 in both seasons. Opposite trends were observed regarding PNUEG, PNUEB, PPUEG, and PKUEG, and the K harvest index (KHI) was recorded for both rice cultivars. The NHI and PPUEG increased with the decrease in irrigations for both seasons, whilst the PNUEB decreased with decreased water application rate for the early season while the opposite was seen for the late season. The PPUEG and PHI were decreased with the increase in nitrogen application (Table 7). In addition, water interaction with nitrogen (W×N) was found to be statistically significant (p < 0.05) regarding PNUEG, PNUEB, NHI, PPUEG, PPUEB, and PKUEB in early season rice. However, water interaction with nitrogen (W×N) was found to be statistically significant (p < 0.05) regarding PNUEG, PNUEB, NHI, PPUEG, PHI, and PKUEB in late season rice.

Correlation Analyses Between Yield NPK Uptake and Use Efficiency

Significant relationships were observed between grain yield and grain P uptake and the whole plant P uptake for both seasons. For the early season, the grain yield was significantly related to grain N uptake, straw N uptake, whole plant N uptake, and PNUEB. During the late season, grain yield was positively associated with straw P uptake, grain K uptake, PPUEG, and PPUEB for the late season (**Figure 2**).

DISCUSSION

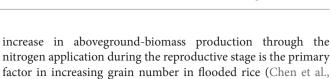
This study investigated the effects of different levels of water and nitrogen application at the booting stage on yield, grain quality, and nutrient use efficiencies in fragrant rice during the early and late seasons of the double rice cropping system in South China. Nutrient management is an important aspect of aromatic rice production whereas the application of organic/inorganic manure/ fertilizers at an appropriate dose is necessary to get higher yields with improved grain quality characters (Paul et al., 2021). In this study, the grain yield for late season rice was remarkably affected TABLE 6 | The N, P, and K uptake in grain, straw, and the whole plant as affected by water, nitrogen, and cultivar in the early and late seasons double rice cropping systems in South China.

Treatment		GNU (gm⁻²)	SNU (g m⁻²)	WPNU (g m ⁻²)	GPU (g m⁻²)	SPU (g m ⁻²)	WPPU (g m ⁻²)	GKU (g m ⁻²)	SKU (g m⁻²)	WPKU (g m ⁻²)
Early season										
	Nongxiang	3.63 b	6.39 b	10.02 b	1.66 b	2.34 b	4.01 b	2.73 a	22.42 b	25.16 b
Cultivar	18									
	Basmati 385	5.83 a	8.00 a	13.84 a	2.21 a	2.94 a	5.16 a	2.89 a	29.41 a	32.30 a
Water	WO	3.83 c	6.62 b	10.45 c	1.73 b	2.44 c	4.18 c	2.61 b	25.59 ab	28.20 b
	W1	4.64 b	7.01 b	11.66 b	1.99 a	2.67 b	4.67 b	2.74 b	24.44 b	27.19 b
	W2	5.72 a	7.96 a	13.68 a	2.09 a	2.82 a	4.92 a	3.08 a	27.71 a	30.79 a
Nitrogen	NO	5.06 a	7.16 b	12.23 a	1.92 a	2.38 c	4.30 b	2.75 ab	22.65 b	25.40 c
	N1	4.51 b	6.86 b	11.38 b	1.86 a	2.51 b	4.37 b	2.68 b	26.80 a	29.49 b
	N2	4.61 b	7.57 a	12.18 a	2.04 a	3.05 a	5.09 a	3.00 a	28.29 a	31.29a
ANOVA	Water (W)	282.92***	13.23*	108.78***	14.82*	70.98****	63.24***	11.05*	8.00*	10.73*
	Nitrogen (N)	7.05**	9.53**	20.77***	2.36 ns	72.84***	68.67***	3.22 ns	25.93***	29.18***
	W×N	1.98 ns	51.08***	59.85***	0.22 ns	11.34***	8.70**	2.62 ns	8.19**	8.50**
	Cultivar (C)	275.13***	116.25***	375.80***	68.50***	112.77***	230.10***	2.38 ns	76.73***	88.33***
	W×C	25.71***	44.17***	71.78***	8.10**	8.22**	8.84**	2.80 ns	2.83 ns	3.91*
	N×C	11.01***	1.21 ns	4.95*	8.96**	18.24***	12.53***	7.54**	12.85***	14.51***
	W×N×C	15.55***	24.76***	1.34ns	3.91*	12.19***	18.48****	1.55	30.51***	34. 26***
Late season										
Cultivar	Nongxiang 18	3.59 b	6.60 a	10.19 a	1.40 b	1.90 b	3.31 b	1.87 a	17.49 b	19.36 b
	Basmati 385	4.09 a	5.51 b	9.61 a	2.42 a	2.64 a	5.07 a	2.35 a	20.99 a	23.35 a
Water	WO	4.14 a	6.94 a	11.09 a	1.94 ab	2.54 a	4.48 a	2.53 a	21.12 a	23.65 a
	W1	3.92 a	6.20 b	10.12 b	2.10 a	2.21 b	4.31 a	2.07 b	18.31 b	20.36 b
	W2	3.46 b	5.02 c	8.49 c	1.69 b	2.07 b	3.77 b	1.74 b	18.28 b	20.05 b
Nitrogen	NO	3.89 ab	5.29 c	9.19 b	1.84 a	1.99 c	3.84 b	1.83 a	18.58 a	20.42 a
	N1	3.61 b	6.87 a	10.49 a	1.95 a	2.33 b	4.29 a	2.19 a	19.11 a	21.30 a
	N2	4.04 a	6.01 b	10.03 a	1.94 a	2.49 a	4.43 a	2.31 a	20.02 a	22.34 a
ANOVA	Water (W)	8.92*	46.96**	89.50***	8.78*	11.66*	55.44**	18.24**	10.76*	21.78**
	Nitrogen (N)	3.45 ns	19.75***	10.82**	0.71 ns	27.03***	12.77**	2.34 ns	1.58 ns	2.33 ns
	W×N	5.61**	5.59**	6.18**	2.40 ns	15.67***	1.87 ns	0.37 ns	4.23*	3.84*
	Cultivar (C)	8.85**	11.54**	2.76 ns	131.71***	123.30***	249.42***	4.40 ns	40.89***	48.32***
	W×C	8.32**	5.96*	2.03 ns	5.17*	7.64**	11.97***	1.85 ns	40.18***	42.72***
	N×C	1.29 ns	9.90**	11.53***	8.32**	10.07**	16.97***	0.69 ns	19.88***	18.27***
	W×N×C	14.35***	2.15 ns	4.78**	1.00 ns	6.69**	0.95 ns	0.99 ns	46.56***	40.39***

GNU, SNU, WPNU, GPU, SPU, WPPU, GKU, SKU, and WPKU represent Grain N uptake, Straw N uptake, Whole plant N uptake, Grain P uptake, Straw P uptake, Whole plant P uptake, Grain K uptake, and Whole plant K uptake, respectively. Different low case letters indicate the significant difference among treatments at 0.05 level. No: 0 kg Nha^{-1} , N1: 30 kg Nha^{-1} , N2: 60 kg Nha^{-1} . W0: well-watered, W1: soil water potential was $-15 \pm 5 \text{ kPa}$, W2: soil water potential was $-25 \pm 5 \text{ kPa}$. *Significant at p < 0.05, **Significant at p < 0.001, and ns: non-significant.

by changing the nitrogen (N) and water levels at the booting stage, and Basmati showed a significantly higher grain yield than Nongxiang 18, while the water and nitrogen interaction $(W \times N)$ had no significant effect on grain yield during both seasons (Table 3). However, Zhou et al. (2006) reported the positive coupling effect of water and fertilizer on rice yield as well as improved heading rate and biomass yield of rice (Wu et al., 2020). Moreover, both rice cultivars remained substantially different regarding panicles number, grain number per panicle, grain weight, straw weight, and biomass yield in both seasons (Tables 3 and 4), whereas Basmati produced more grain per panicle (25.15% in the early season and 12.03% in late season), higher straw weight (20.37% in early season and 9.05% in the late season), and a higher biomass yield (increased by 18.18 and 15.89% during the early and late seasons, respectively) than Nongxiang 18 (Table 3). Our findings corroborate with those of Laenoi et al. (2017) and Fageria et al. (2010) who found seasonal variations of rice cultivars regarding head rice yield in different rice cultivars.

For grain yield, Mo et al. (2017), Ali et al. (2012), and Ning et al. (2009) reported that urea application increased rice grain yield by 5-18% in the upland rice paddy soils. In the present study, nitrogen has affected the panicles number, grain weight, straw weight, and biomass yield with obvious effects during both seasons (Tables 3 and 4). Additional application of nitrogen increased panicle number, straw weight, and biomass yield but decreased grain number per panicle and seed setting rates. Li et al. (2016) reported a 0-12.9% increase in rice yield with different nitrogen application rates. Additionally, Nakano and Morita (2008) also reported that the increased amount of nitrogen enhanced the dry matter yield by up to 10%. The difference in dry matter production depends on the effect of nitrogen on leaf production and individual leaf dry weight (Cechin and Fumis, 2004). More grain and biomass yield might be explained by the higher capability of the rice cultivar to utilize more nitrogen through a better growth pattern and more dry matter. It is confirmed that an



Water-Nitrogen Affects on Rice

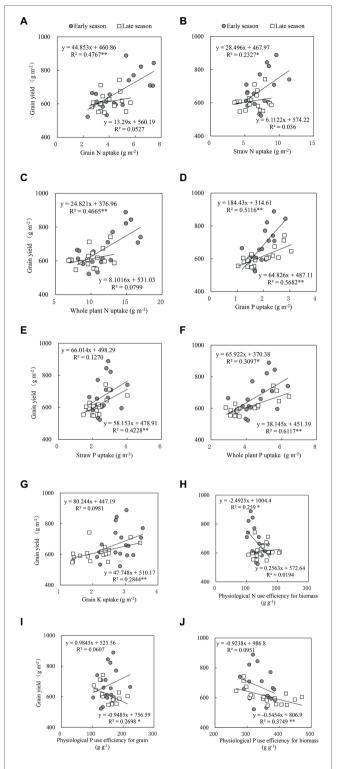


FIGURE 2 | Relationship between grain yield and **(A)** grain N uptake, **(B)** straw N uptake, **(C)** whole plant N uptake, **(D)** grain P uptake, **(E)** straw P uptake, **(F)** whole plant P uptake, **(G)** grain K uptake, **(H)** physiological N use efficiency for biomass, **(I)** physiological P use efficiency for grain, and **(J)** physiological P use efficiency for the biomass of both the early and late season double rice cropping systems in South China. **Significant at p < 0.05; *Significant at p < 0.01. A smaller R^2 value means greater variability.

nitrogen application during the reproductive stage is the primary factor in increasing grain number in flooded rice (Chen et al., 2012). The integrative crop management with judicious use of the N fertilizer not only increased grain yield, NUE, but also enhanced agronomic performance with an improved tillering ability (Zhang et al., 2005). Undoubtedly, a large number of rice varieties is reported to produce non-productive tillers, which limit the rice grain yield (Peng et al., 1999). Fageria (2007) reported that improved crop production through an increase in plant density generally results in a dense crop stand, which is more susceptible to lodging and damage from insects and diseases. On the contrary, low plant densities could lead to low grain yield, which is a common problem under the local farmer's practice in current rice production in China (Chen et al., 2014; Ju et al., 2015). In our study, the plant density is the same for both cultivars but the difference in the performance owing to efficient utilization of the resources.

Furthermore, a positive correlation between grain yield, 1,000 grain weight, and straw weight was observed (Figures 1C,D). However, there was a negative correlation between grain yield and 1,000 grain weight of early rice with a smaller R^2 value (Figure 1C). The difference in growth and yield formation of rice might be due to the variations in external temperature and/or weather conditions. For instance, higher temperature at night decreased yield (90%) by affecting the spikelet sterility (61%), grain length (2%), width (2%), and decreased yield due to increased spike sterility (Prasad et al., 2006; Mohammed and Tarpley, 2010). Xiong et al. (2016) reported that the rice area of South China is high and rainy, which might make early rice precocious in the late grouting stage. Lower dry matter yield is associated with a higher temperature at the heading stage in the early season than in the late season (Kong et al., 2017). Furthermore, a higher brown rice rate was found in Basmati than Nongxiang 18 (Table 5). Laenoi et al. (2017) studied four different rice cultivars and reported that the "Pathum Thani 1" rice cultivar produced a substantially higher rice yield than all other cultivars and found a negative correlation between the number of grains, tillers, and panicles. Increased sink capacity in the rice plant, i.e., panicles and spikelet per unit area, is the presumption of higher crop yield (Xu et al., 2005; Zhang et al., 2013).

Moreover, reduced amylose contents (the early season 22.46% and the late season 18.76%) was observed in N1, and the interaction of water-nitrogen (W×N) also significantly affected protein content and amylose content in both seasons (**Table 6**). In general, the hardness of the grain is associated with the higher amylose contents in grains and more glutinous (Singh et al., 2003; Koutroubas et al., 2004). Rice quality attributes such as the protein content in a head rice increased considerably with the decrease in irrigation water. Guo et al. (2020) reported that the ground cover rice production system (GCRPS) reduces irrigation water but increases yield with a slight reduction in grain quality. Simultaneously, head rice percentage and grain protein content were significantly enhanced by N application (Ning et al., 2009). Furthermore,

TABLE 7 | Physiological N, P and K use efficiency for grain and biomass and N, P, and K harvest index as affected by water, nitrogen, and cultivar in the early and late season of double rice cropping system in South China.

Treatment		PNUEG (g g⁻¹)	PNUEB (g g ⁻¹)	NHI (%)	PPUEG (g g⁻¹)	PPUEB (g g ⁻¹)	PHI (%)	PKUEG (g g ^{−1})	PKUEB (g g ⁻¹)	KHI (%)
Early season										
Cultivar	Nongxiang 18	63.909 a	142.60 a	35.896 b	142.22 b	353.05 a	41.48 a	25.72 a	57.57 a	11.21 a
	Basmati 385	52.978 b	123.23 b	42.457 a	157.60 a	325.99 b	43.12 a	23.55 b	53.49 b	9.36 b
Water	WO	55.241 b	140.21 a	36.591 b	140.83 b	352.52 a	41.83 a	21.78 c	54.18 a	9.78 a
	W1	67.654 a	134.54 b	38.748 ab	144.69 b	323.46 b	42.12 a	28.56 a	56.60 a	10.54 a
	W2	52.435 b	124.00 c	42.191 a	164.21 a	342.58 a	42.95 a	23.57 b	55.80 a	10.53 a
Nitrogen	NO	57.354 a	127.52 b	40.549 a	160.57 a	358.24 a	44.00 a	27.05 a	60.49 a	11.02 a
0	N1	59.643 a	135.50 a	39.508 ab	152.50 a	347.58 b	42.46 ab	23.28 b	52.94 b	9.50 b
	N2	58.333 a	135.73 a	37.472 b	136.66 b	312.73 c	40.44 b	23.58 b	53.16 b	10.33 ab
ANOVA	Water (W)	56.88**	48.28**	9.70*	15.88*	13.67*	0.65 ns	213.94***	1.03 ns	2.48 ns
	Nitrogen (N)	0.67 ns	25.68***	3.09 ns	10.64**	58.42**8	2.76 ns	7.88**	18.42***	3.66 ns
	W×N	6.42**	105.67***	10.23***	6.60**	13.58***	1.22 ns	1.78 ns	5.96**	3.18 ns
	Cultivar (C)	34.75***	105.19***	67.58***	9.69**	25.29***	2.37 ns	5.45*	8.97**	12.47**
	W×C	10.99***	49.69***	0.46 ns	2.31 ns	12.54***	6.83**	2.71 ns	7.12**	0.20 ns
	N×C	2.30 ns	1.86 ns	3.88*	7.46**	2.68 ns	9.57**	10.43***	8.26**	3.22 ns
	W×N×C	1.77 ns	21.09***	37.28***	6.47**	2.62 ns	0.22 ns	14.68****	22.94***	6.72**
Late season										
Cultivar	Nongxiang 18	59.587 b	135.03 b	35.817 b	177.85 a	406.79 a	42.553 b	23.233 b	71.871 a	10.06 a
	Basmati 385	68.919 a	166.37 a	43.061 a	128.57 b	310.53 b	47.838 a	31.407 a	70.050 a	10.54 a
Water	WO	57.489 b	142.95 b	38.048 a	146.57 b	360.72 a	42.771 a	29.052 b	70.856 a	11.29 a
	W1	63.181 b	148.20 b	38.948 a	151.17 b	354.21 a	48.286 a	30.694 ab	73.554 a	10.47 a
	W2	72.089 a	160.95 a	41.322 a	161.88 a	361.04 a	44.530 a	31.124 a	68.471 a	9.14 a
Nitrogen	NO	65.923 a	154.87 a	42.714 a	155.28 a	362.63 a	47.731 a	30.226 a	70.088 a	9.27 a
	N1	63.408 a	145.53 b	35.214 b	152.31 a	353.50 a	44.572 ab	30.383 a	70.624 a	10.89 a
	N2	63.428 a	151.69 ab	40.389 a	152.02 a	359.84 a	43.284 b	30.351 a	72.168 a	10.73 a
ANOVA	Water (W)	21.49**	18.24**	2.60	9.92*	0.67 ns	4.01	4.21 ns	3.06 ns	1.81 ns
	Nitrogen (N)	0.79 ns	3.20 ns	16.67***	0.28 ns	0.37 ns	4.66*	0.01 ns	0.80 ns	1.81 ns
	W×N	3.92*	7.53**	6.63**	3.63*	2.93 ns	8.31**	1.99 ns	3.49*	0.58 ns
	Cultivar (C)	13.44**	65.08***	20.00***	133.23***	266.04***	14.91**	7.15*	0.96 ns	0.21 ns
	W×C	3.26 ns	7.39**	11.27***	0.28 ns	8.75**	1.48	25.60***	18.56***	0.57 ns
	N×C	11.91***	19.56***	3.96*	7.56**	26.06***	2.10	23.65***	9.80**	1.61 ns
	W×N×C	4.37*	14.03***	7.91***	2.02 ns	7.10**	4.13*	27.24***	34.91***	5.27**

PNUEG, PNUEB, NHI, PPUEG, PPUEB, PHI, PKUEG, PKUEB, and KHI represent physiological N use efficiency for grain, physiological N use efficiency for biomass, N harvest index, physiological P use efficiency for grain, physiological K use efficiency for biomass, and K harvest index, physiological K use efficiency for grain, physiological K use efficiency for biomass, and K harvest index, respectively. Different low case letters indicate the significant difference among treatments at 0.05 level. N0: 0kgNha⁻¹, N1: 30kgNha⁻¹, N2: 60kgNha⁻¹. W0: well-watered, W1: soil water potential was –15±5kPa, W2: soil water potential was –25±5kPa. *Significant at p<0.05, *Significant at p<0.01, ***Significant at p<0.001, and ns: non-significant.

Wopereis-Pura et al. (2002) revealed that different timings of N application also affected the head rice percentage whereas N application at booting and heading stages led to an increase in head rice percentage and grain amylose content.

The improvement in grain yield and yield components with an additional application of N fertilizer at the booting stage might be associated with efficient nutrient uptake. The nitrogen application effect on straw N uptake, the whole plant N uptake, straw P uptake, and the whole plant P uptake was observed notably in both seasons (**Table 6**). Wopereis-Pura et al. (2002) and Fan et al. (2005) reported the higher application rates resulted in an increase in the N-uptake and whole plant N content. In addition, the N, P, and K use efficiency were remained variable in both experimental seasons under additional N application whilst the significant effects of nitrogen were observed on PNUEB, PPUEG, PPUEB, PKUEG, and PKUEB for the early season rice only (**Table 7**), where the grain yield showed negative

relations with PNUEB and PPUEB of early rice (Figures 2H,J). Plant growth and nutrient use efficiency (NUE) are perceived to be controlled by genetic and physiological behavior and are modified by altering environmental conditions (Xie et al., 2019). The N had a substantial impact on the plant growth and development, followed by P and K, but the balance of the N, P, and K content in rice is frequently disturbed by the external environment (Ma et al., 2022). Pan et al. (2009) reported significant interactions between water and nitrogen on total N uptake and NUE in a 2-year field experiment, but grain yield in the first year was higher than in the subsequent year possibly due to conducive environmental conditions. Moreover, grain yield, water use efficiency, and NUE in rice are greatly determined by irrigation regimes and their interaction with nitrogen rates (Wang et al., 2016; Ku et al., 2017; Yan et al., 2022) whereas the fertilizer use efficiency is greatly influenced by mineral nutrient absorption rate, mobilization, and utilization in plant cultivars (Li et al., 2014).

CONCLUSION

Overall, W1 and N2 treatments resulted in a higher rice grain vield. Regarding cultivars, Basmati showed higher grain N uptake, grain P uptake, straw P uptake, whole plant P uptake, grain K uptake, straw K uptake, and whole plant K uptake than Nongxiang 18. However, lower straw N uptake and the whole plant N uptake were detected for Basmati than Nongxiang 18. Meanwhile, Basmati had the higher NHI and PHI but lower PPUEB and PKUEB than Nongxiang 18 in both seasons. In summary, intermittent irrigation with an additional N dose at the booting stage improved the yield and quality attributes as well as NPK uptake and use efficiencies in fragrant rice. This study contains basic information regarding the water and nitrogen regulations at the booting stage and their effect on yield, quality, and nutrient use efficiencies; however, further studies are still needed before any recommendations are made to the farmers.

REFERENCES

- Ai, Z., Guo, X., Liu, W., Ma, G., and Qing, X. (2014). Analysis of the possible influence of agricultural climate resources on cropping rice production. J. Nat. Resour. 29, 2089–2102. doi: 10.11849/zrzyxb.2014.12.010 (in Chinese).
- Albrizio, R., Todorovic, M., Matic, T., and Stellacci, A. M. (2010). Comparing the interactive effects of water and nitrogen on durum wheat and barley grown in a Mediterranean environment. *Field Crop Res.* 115, 179–190. doi: 10.1016/j.fcr.2009.11.003
- Ali, M., Farouque, M., Haque, M., and ul Kabir, A. (2012). Influence of soil amendments on mitigating methane emissions and sustaining rice productivity in paddy soil ecosystems of Bangladesh. *J. Environ. Sci. Nat. Resour.* 5, 179–185. doi: 10.3329/jesnr.v5i1.11574
- Ashraf, U., Hussain, S., Akbar, N., Anjum, S. A., Hassan, W., and Tang, X. (2018). Water management regimes alter Pb uptake and translocation in fragrant rice. *Ecotoxicol. Environ. Saf.* 149, 128–134. doi: 10.1016/j. ecoenv.2017.11.033
- Ashraf, U., Kanu, A. S., Deng, Q., Mo, Z., Pan, S., Tian, H., et al. (2017). Lead (Pb) toxicity; physio-biochemical mechanisms, grain yield, quality, and Pb distribution proportions in scented rice. *Front. Plant Sci.* 8:259. doi: 10.3389/fpls.2017.00259
- Ashraf, U., and Tang, X. (2017). Yield and quality responses, plant metabolism and metal distribution pattern in aromatic rice under lead (Pb) toxicity. *Chemosphere* 176, 141–155. doi: 10.1016/j.chemosphere.2017.02.103
- Azusa, O., Arunima, M., Keiichiro, K., Arne, G., Shota, N., and Manfred, L. (2016). Substantial nitrogen pollution embedded in international trade. *Nat. Geosci.* 9, 111–115. doi: 10.1038/ngeo2635
- Bouman, B. A. M., and Tuong, T. P. (2001). Field water management to save water and increase its productivity in irrigated lowland rice. *Agric. Water Manag.* 49, 11–30. doi: 10.1016/S0378-3774(00)00128-1
- Bryant, R. J., and McClung, A. M. (2011). Volatile profiles of aromatic and non-aromatic rice cultivars using SPME/GCeMS. *Food Chem.* 124, 501–513. doi: 10.1016/j.foodchem.2010.06.061
- Cechin, I., and Fumis, T. (2004). Effect of nitrogen supply on growth and photosynthesis of sunflower plants grown in the greenhouse. *Plant Sci.* 166, 1379–1385. doi: 10.1016/j.plantsci.2004.01.020
- Champagne, E. T., Bett-Garber, K. L., Thomson, J. L., and Fitzgerald, M. A. (2009). Unravelling the impact of nitrogen nutrition on cooked rice flavor and texture. *Cereal Chem.* 86, 274–280. doi: 10.1094/CCHEM-86-3-0274
- Chen, X., Cui, Z., Fan, M., Vitousek, P., Zhao, M., Ma, W., et al. (2014). Producing more grain with lower environmental costs. *Nature* 514, 486–489. doi: 10.1038/nature13609

DATA AVAILABILITY STATEMENT

The original contributions presented in the study are included in the article/supplementary material, further inquiries can be directed to the corresponding authors.

AUTHOR CONTRIBUTIONS

ZM designed the experiments. SD and ZM performed the traits investigation. SD, UA, and ZM analyzed the data and wrote the manuscript. ZM, UA, MN, GA, and XT revised and edited the manuscript. All authors contributed to the article and approved the submitted version.

FUNDING

This study was financially supported by the National Natural Science Foundation of China (31271646 and 31601244).

- Chen, X., Li, Y., Liu, L., Fang, S., Fang, P., and Lin, X. (2012). Effect of irrigation patterns and nitrogen supply levels on nitrogen utilization efficiency in rice. *Plant Nutr. Fert. Sci.* 18, 283–290. (in Chinese with English Abstract).
- Dias, L. G., Hacke, A., Bergara, S. F., Villela, O. V., Mariutti, L. R. B., and Bragagnolo, N. (2021). Identification of volatiles and odor-active compounds of aromatic rice by OSME analysis and SPME/GC-MS. *Food Res. Int.* 142:110206. doi: 10.1016/j.foodres.2021.110206
- Fageria, N. K. (2007). Yield physiology of rice. J. Plant Nutr. 30, 843–879. doi: 10.1080/15226510701374831
- Fageria, N. K., Baligar, V. C., and Jones, C. A. (2010). Growth and Mineral Nutrition of Field Crops. Boca Raton, FL: CRC Press.
- Fan, M., Jiang, R., Liu, X., Zhang, F., Lu, S., Zeng, X., et al. (2005). Interactions between non-flooded mulching cultivation and varying nitrogen inputs in rice-wheat rotations. *Field Crop Res.* 91, 307–318. doi: 10.1016/j.fcr.2004.08.006
- Feng, H., Chen, X., Tan, K., and Wang, X. (2019). Evaluation of sustainability of double-cropping rice in South China based on energy value analysis. *Guangdong Agric. Sci.* 46, 9–14. (in Chinese with English Abstract).
- Fu, X., Ma, L., Gui, R., Ashraf, U., Li, Y., Yang, X., et al. (2021). Differential response of fragrant rice cultivars to salinity and hydrogen rich water in relation to growth and antioxidative defense mechanisms. *Int. J. Phytoremediation* 23, 1203–1211. doi: 10.1080/15226514.2021.1889963
- Gunaratne, A., Sirisena, N., Ratnayaka, U. K., Ratnayaka, J., Kong, X., Arachchi, V., et al. (2011). Effect of fertiliser on functional properties of flour from four rice varieties grown in Sri Lanka. J. Sci. Food Agric. 91, 1271–1276. doi: 10.1002/jsfa.4310
- Guo, L., Liu, M., Tao, Y., Zhang, Y., Li, G., Lin, S., et al. (2020). Innovative water-saving ground cover rice production system increases yield with slight reduction in grain quality. *Agric. Syst.* 180:102795. doi: 10.1016/j.agsy.2020.102795
- Hamoud, Y. A., Guo, X., Wang, Z., Shaghaleh, H., Chen, S., Hassan, A., et al. (2019). Effects of irrigation regime and soil clay content and their interaction on the biological yield, nitrogen uptake and nitrogen-use efficiency of rice grown in southern China. *Agric. Water Manag.* 213, 934–946. doi: 10.1016/j. agwat.2018.12.017
- He, H., Yang, R., Liao, J., Wu, L., Kong, L., and Huang, Y. (2016). Research progress on high quality and high yield and high efficiency in irrigated rice. *Chin. Agric. Sci.* 49, 305–318. (in Chinese with English Abstract).
- Huang, J., Liu, L., Ma, C., Xue, Y., Han, T., Liu, K., et al. (2020). Space and temporal changes of nitrogen balance and nitrogen fertilizer partial productivity in Chinese rice area in the past 30 years. *Plant Nutr. Fert. Sci.* 26, 987–998. (in Chinese with English Abstract).
- Hussain, S., Fujii, T., McGoey, S., Yamada, M., Ramzan, M., and Akmal, M. (2014). Evaluation of different rice varieties for growth and yield characteristics. *J. Anim. Plant Sci.* 24, 1504–1510.

- Ishfaq, M., Akbar, N., Zulfiqar, U., Hussain, S., Murtza, K., Batool, Z., et al. (2020). Influence of nitrogen management regimes on milling recovery and grain quality of aromatic rice in different rice production systems. *Agronomy* 10:1841. doi: 10.3390/agronomy10111841
- Jiang, L., Dai, T., Jiang, D., Cao, W., Gan, X., and Wei, S. (2004). Characterizing physiological N-use efficiency as influenced by nitrogen management in rice cultivars. *Field Crop Res.* 88, 239–250. doi: 10.1016/j.fcr.2004.01.023
- Ju, C., Buresh, R. J., Wang, Z., Zhang, H., Liu, L., Yang, J., et al. (2015). Root and shoot traits for rice varieties with higher grain yield and higher nitrogen use efficiency at lower nitrogen rates application. *Field Crop Res.* 175, 47–55. doi: 10.1016/j.fcr.2015.02.007
- Ju, X., and Gu, B. (2014). Current situation, problems and trends of nitrogen fertilizer application in farmland in China. *Plant Nutr. Fert. Sci.* 20, 783–795. (in Chinese with English Abstract).
- Kong, L., Ashraf, U., Cheng, S., Rao, G., Mo, Z., Tian, H., et al. (2017). Short-term water management at early filling stage improves early-season rice performance under high temperature stress in South China. *Eur. J. Agron.* 90, 117–126. doi: 10.1016/j.eja.2017.07.006
- Koutroubas, S. D., Mazzini, F., Pons, B., and Ntanos, D. A. (2004). Grain quality variation and relationships with morpho-physiological traits in rice (*Oryza sativa* L.) genetic resources in Europe. *Field Crop Res.* 86, 115–130. doi: 10.1016/S0378-4290(03)00117-5
- Ku, H., Hayashi, K., Agbisit, R., and Villegas-Pangga, G. (2017). Evaluation of fertilizer and water management effect on rice performance and greenhouse gas intensity in different seasonal weather of tropical climate. *Sci. Total Environ.* 601-602, 1254–1262. doi: 10.1016/j.scitotenv.2017.05.277
- Laenoi, S., Rerkasem, B., and Lordkaew, S. (2017). Seasonal variation in grain yield and quality in different rice varieties. *Field Crop Res.* 221, 350–357. doi: 10.1016/j.fcr.2017.06.006
- Li, Y. (2006). Water saving irrigation in China. Irrig. Drain. 55, 327-336. doi: 10.1002/ird.233
- Li, M., Ashraf, U., Tian, H., Mo, Z., Pan, S., Anjum, S. A., et al. (2016). Manganese-induced regulations in growth, yield formation, quality characters, rice aroma and enzyme involved in 2-acetyl-1-pyrroline biosynthesis in fragrant rice. *Plant Physiol. Biochem.* 103, 167–175. doi: 10.1016/j.plaphy.2016.03.009
- Li, Y., Liang, L., Li, W., Ashraf, U., Ma, L., Tang, X., et al. (2021b). ZnO nanoparticle-based seed priming modulates early growth and enhances physio-biochemical and metabolic profiles of fragrant rice against cadmium toxicity. J. Nanobiotechnol. 19:75. doi: 10.1186/s12951-021-00820-9
- Li, Y., Mo, Z., Li, Y., Nie, J., Kong, L., Ashraf, U., et al. (2021a). Additional nitrogen application under different water regimes at tillering stage enhanced rice yield and 2-acetyl-1-pyrroline (2AP) content in fragrant rice. J. Plant Growth Regul. 41, 954–964. doi: 10.1007/s00344-021-10351-0
- Li, L., Wang, Y., Nie, L., Ashraf, U., Wang, Z., Zhang, Z., et al. (2022). Deep placement of nitrogen fertilizer increases rice yield and energy production efficiency under different mechanical rice production systems. *Field Crop Res.* 276:108359. doi: 10.1016/j.fcr.2021.108359
- Li, T., Zhang, W., Cao, H., Ying, H., Zhang, Q., Ren, S., et al. (2020). Regionspecific nitrogen management indexes for sustainable cereal production in China. *Environ. Res. Commun.* 2:75002. doi: 10.1088/2515-7620/aba12d
- Li, M., Zhang, H., Yang, X., Ge, M., Ma, Q., Wei, H., et al. (2014). Accumulation and utilization of nitrogen, phosphorus and potassium of irrigated rice cultivars with high productivities and high N use efficiencies. *Field Crop Res.* 161, 55–63. doi: 10.1016/j.fcr.2014.02.007
- Lin, L., Zheng, Z., Hua, T., Ashraf, U., Hamoud, Y. A., Tang, X. R., et al. (2022). Nitrogen deep placement combined with straw mulch cultivation enhances physiological traits, grain yield and nitrogen use efficiency in mechanical pot-seedling transplanting rice. *Rice Sci.* 29, 89–100. doi: 10.1016/j. rsci.2021.12.008
- Lu, R. K. (1999). Analysis Measures for Agro-Chemical on Soil. Beijing: China Agricultural Science and Technology Press, 1–638. (In Chinese).
- Luo, W., Chen, M., Kang, Y., Li, W., Li, D., Cui, Y., et al. (2022). Analysis of crop water requirements and irrigation demands for rice: Implications for increasing effective rainfall. *Agric. Water Manag.* 260:107285. doi: 10.1016/j. agwat.2021.107285
- Ma, J., Chen, T., Lin, J., Fu, W., Feng, B., Li, G., et al. (2022). Functions of nitrogen, phosphorus and potassium in energy status and their influences on Rice growth and development. *Rice Sci.* 29, 166–178. doi: 10.1016/j. rsci.2022.01.005

- Miao, Y., Stewart, B. A., and Zhang, F. (2011). Long-term experiments for sustainable nutrient management in China. A review. Agron. Sustain. Dev. 31, 397–414. doi: 10.1051/agro/2010034
- Mo, Z., Lei, S., Ashraf, U., Khan, I., Li, Y., Pan, S., et al. (2017). Silicon fertilization modulates 2-acetyl-1-pyrroline content, yield formation and grain quality of aromatic rice. *J. Cereal Sci.* 75, 17–24. doi: 10.1016/j. jcs.2017.03.014
- Mo, Z., Li, W., Pan, S., Fitzgerald, T. L., Xiao, F., Tang, Y., et al. (2015). Shading during the grain filling period increases 2-acetyl-1-pyrroline content in fragrant rice. *Rice* 8, 1–10. doi: 10.1186/s12284-015-0040-y
- Mohammed, A. R., and Tarpley, L. (2010). Effects of high night temperature and spikelet position on yield-related parameters of rice (*Oryza sativa* L.) plants. *Eur. J. Agron.* 33, 117–123. doi: 10.1016/j.eja.2009.11.006
- Nakano, H., and Morita, S. (2008). Effects of time of first harvest, total amount of nitrogen, and nitrogen application method on total dry matter yield in twice harvesting of rice. *Field Crop Res.* 105, 40–47. doi: 10.1016/j.fcr.2007.07.002
- Ning, H., Liu, Z., Wang, Q., Lin, Z., Chen, S., Li, G., et al. (2009). Effect of nitrogen fertilizer application on grain phytic acid and protein concentrations in japonica rice and its variations with genotypes. J. Cereal Sci. 50, 49–55. doi: 10.1016/j.jcs.2009.02.005
- Pan, S., Cao, C., Cai, M., Wang, J., Wang, R., Yuan, B., et al. (2009). Effects of nitrogen application on nitrogen use efficiency, grain yield and quality of rice under different water regimes. *Plant Nutr. Fert. Sci.* 15, 283–289.
- Paul, N. C., Tasmim, M. T., Imran, S., Mahamud, M. A., Chakrobortty, J., Rabbi, R. H. M., et al. (2021). Nutrient management in fragrant rice: a review. Agric. Sci. 12, 1538–1554. doi: 10.4236/as.2021.1212098
- Peng, S., Cassman, K. G., Virmani, S. S., Sheehy, J., and Khush, G. S. (1999). Yield potential trends of tropical rice since the release of IR8 and the challenge of increasing rice yield potential. *Crop Sci.* 39, 1552–1559. doi: 10.2135/cropsci1999.3961552x
- Prasad, P. V. V., Boote, K. J., Allen, L. H. Jr., Sheehy, J. E., and Thomas, J. M. G. (2006). Species, ecotype and cultivar differences in spikelet sterility and harvest index of rice in response to high temperature stress. *Field Crop Res.* 95, 398–411. doi: 10.1016/j.fcr.2005.04.008
- Ren, S., Yu, G., Tao, B., and Wang, S. (2007). The stoichiometric characteristics of leaf nitrogen and phosphorus of 654 species in the north-south transect of eastern China. *Environ. Sci.* 12, 2665–2673. (in Chinese with English Abstract).
- Sagwal, P., Khandai, S., Bhowmick, M. K., Singh, K., Srivastava, A. K., Dhillon, B. S., et al. (2022). "Scale-appropriate mechanization for improving productivity, profitability, and sustainability of rice-based cropping systems in India," in *Innovation in Small-Farm Agriculture* (Boca Raton, FL: CRC Press), 195–206.
- Sakthivel, K., Sundaram, R. M., Shobha Rani, N., Balachandran, S. M., and Neeraja, C. N. (2009). Genetic and molecular basis of fragrance in rice. *Biotechnol. Adv.* 27, 468–473. doi: 10.1016/j.biotechadv.2009.04.001
- Sautter, C., Poletti, S., Zhang, P., and Gruissem, W. (2006). Biofortification of essential nutritional compounds and trace elements in rice and cassava. *Proc. Nutr. Soc.* 65, 153–159. doi: 10.1079/PNS2006488
- Singh, D. K., Akhtar, Z., Gupta, S., Srivastava, A., and Chakraborty, M. (2017). Production strategies of organic basmati rice in Tarai region of Uttarakhand. *India. Org. Agric.* 7, 21–30. doi: 10.1007/s13165-015-0143-1
- Singh, N., Kaur, L., Sandhu, K. S., Kaur, J., and Nishinari, K. (2006). Relationships between physicochemical, morphological, thermal, rheological properties of rice starches. *Food Hydrocoll.* 20, 532–542. doi: 10.1016/j. foodhyd.2005.05.003
- Singh, N., Kaur, L., Sodhi, N. S., and Sekhon, K. S. (2005). Physicochemical, cooking and textural properties of milled rice from different Indian rice cultivars. *Food Chem.* 89, 253–259. doi: 10.1016/j.foodchem.2004.02.032
- Singh, N., Pal, N., Mahajan, G., Singh, S., and Shevkani, K. (2011). Rice grain and starch properties: effects of nitrogen fertilizer application. *Carbohydr. Polym.* 86, 219–225. doi: 10.1016/j.carbpol.2011.04.039
- Singh, N., Sodhi, N. S., Kaur, M., and Saxena, S. K. (2003). Physicochemical, morphological, thermal, cooking and textural properties of chalky and translucent rice kernels. *Food Chem.* 82, 433–439. doi: 10.1016/S0308-8146(03)00007-4
- Sun, Y., Sun, Y., Liu, S., Yang, Z., Cheng, H., Jia, X., et al. (2011). Effect of water management and nitrogen fertilizer transport research on nutrient uptake, transport and distribution in rice. *Crop J.* 37, 2221–2232. (in Chinese with English Abstract). doi: 10.3724/SPJ.1006.2011.02221

- Tang, X., Pan, S., Duan, M., Tian, H., Zhong, K., and Xiao, L. (2014). Technique rule of aromatic rice cultivation. *Guangdong Agric. Sci.* 41, 5–7. (in Chinese with English Abstract).
- Wang, Z., Zhang, W., Beebout, S. S., Zhang, H., Liu, L., Yang, J., et al. (2016). Grain yield, water and nitrogen use efficiencies of rice as influenced by irrigation regimes and their interaction with nitrogen rates. *Field Crop Res.* 193, 54–69. doi: 10.1016/j.fcr.2016.03.006
- Wopereis-Pura, M. M., Watanabe, H., Moreira, J., and Wopereis, M. C. S. (2002). Effect of late nitrogen application on rice yield, grain quality and profitability in the Senegal River valley. *Eur. J. Agron.* 17, 191–198. doi: 10.1016/S1161-0301(02)00009-6
- Wu, Y., Guo, C. S. Y., Liu, F., Zhang, Q., Xiang, K., Sun, Y., et al. (2020). Population quality and nitrogen fertilizer utilization characteristics of direct seeding rice under water-nitrogen interaction. *Chin. J. Appl. Ecol.* 31, 899–908. (in Chinese with English Abstract).
- Wu, L., Tian, C., Zhang, L., Huang, J., Zhu, L., Zhang, J., et al. (2021). Research on regulating growth and development, photosynthesis and nitrogen utilization in rice field. J. Appl. Ecol. 32, 1498–1508. (in Chinese with English Abstract).
- Xie, W., Li, Y., Li, Y., Ma, L., Ashraf, U., Tang, X., et al. (2021). Application of γ-aminobutyric acid under low light conditions: effects on yield, aroma, element status, and physiological attributes of fragrant rice. *Ecotoxicol. Environ. Saf.* 213:111941. doi: 10.1016/j.ecoenv.2021.111941
- Xie, X., Shan, S., Wang, Y., Cao, F., Chen, J., Huang, M., et al. (2019). Dense planting with reducing nitrogen rate increased grain yield and nitrogen use efficiency in two hybrid rice varieties across two light conditions. *Field Crop Res.* 236, 24–32. doi: 10.1016/j.fcr.2019.03.010
- Xiong, W., Feng, L., Ju, H., and Yang, D. (2016). Analysis of the possible effects of high temperature on rice yield in China in the context of future climate change. *Adv. Earth Sci.* 31, 515–528. (in Chinese).
- Xu, Z., Chen, W., Zhang, L., and Yang, S. (2005). Design principles and parameters of rice ideal panicle type. *Chin. Sci. Bull.* 50, 2253–2256. doi: 10.1007/BF03182678
- Xue, Y., Duan, H., Liu, L., Wang, Z., Yang, J., and Zhang, J. (2013). An improved crop management increases grain yield and nitrogen and water use efficiency in rice. *Crop Sci.* 53, 271–284. doi: 10.2135/ cropsci2012.06.0360
- Yan, X., Jin, J., and Liang, M. (2017). Fertilizer yield increase effect and fertilizer utilization efficiency of major grain crops in China. Soil 49, 1067–1077.
- Yan, J., Wu, Q., Qi, D., and Zhu, J. (2022). Rice yield, water productivity, and nitrogen use efficiency responses to nitrogen management strategies under supplementary irrigation for rain-fed rice cultivation. *Agric. Water Manag.* 263:107486. doi: 10.1016/j.agwat.2022.107486
- Yang, J., Zhang, J., Liu, K., Wang, Z., and Liu, L. (2007). Involvement of polyamines in the drought resistance of rice. J. Exp. Bot. 58, 1545–1555. doi: 10.1093/jxb/erm032
- Yao, Y., Zhang, M., Tian, Y., Zhao, M., Zhang, B., Zeng, K., et al. (2018). Urea deep placement in combination with Azolla for reducing nitrogen loss and improving fertilizer nitrogen recovery in rice field. *Field Crop Res.* 218, 141–149. doi: 10.1016/j.fcr.2018.01.015

- Yu, H., Ding, F., Yin, Y., Yang, Z., Sun, Y., and Ma, J. (2019). Absorption and transport of nitrogen, phosphorus and potassium in hybrid rice under different water and nitrogen management. *J. Hunan Agric. Univ.* 45, 337–343. (in Chinese with English Abstract).
- Zhang, H., Chen, T., Liu, L., Wang, Z., Yang, J., and Zhang, J. (2013). Performance in grain yield and physiological traits of rice in the Yangtze river basin of China during the last 60 yr. J. Integr. Agric. 12, 57–66. doi: 10.1016/S2095-3119(13)60205-1
- Zhang, F., and Li, L. (2003). Using competitive and facilitative interactions in intercropping systems enhances crop productivity and nutrient-use efficiency. *Plant Soil* 248, 305–312. doi: 10.1023/A:1022352229863
- Zhang, G., Tu, N., Yuan, J., Liu, P., and Zhang, S. (2005). Effects of sowing stage on the sprouting of axillary bud and yield of ratooning rice. *J. Hunan Agric. Univ.* 31, 229–232. (in Chinese with English abstract).
- Zhang, Z., Wang, Y., Chen, Y., Ashraf, U., Li, L., Zhang, M., et al. (2021). Effects of different fertilization methods on grain yield, photosynthetic characteristics and nitrogen synthetase enzymatic activities of direct-seeded rice in South China. J. Plant Growth Regul. 41, 1642–1653. doi: 10.1007/ s00344-021-10404-4
- Zhao, M., Tian, Y., Ma, Y., Zhang, M., Yao, Y., Xiong, Z., et al. (2015). Mitigating gaseous nitrogen emissions intensity from a Chinese rice cropping system through an improved management practice aimed to close the yield gap. *Agric. Ecosyst. Environ.* 203, 36–45. doi: 10.1016/j. agee.2015.01.014
- Zhao, X., Zhou, Y., Min, J., Wang, S., Shi, W., and Xing, G. (2012). Nitrogen runoff dominates water nitrogen pollution from rice-wheat rotation in the Taihu Lake region of China. *Agric. Ecosyst. Environ.* 156, 1–11. doi: 10.1016/j. agee.2012.04.024
- Zhou, M., Zhao, R., Gu, Y., Zhang, F., and Xu, H. (2006). Effect of water and fertilizer coupling on partial growth and physiological traits of rice. J. Agric. Eng. 22, 38–43. (in Chinese with English Abstract).

Conflict of Interest: The authors declare that the research was conducted in the absence of any commercial or financial relationships that could be construed as a potential conflict of interest.

Publisher's Note: All claims expressed in this article are solely those of the authors and do not necessarily represent those of their affiliated organizations, or those of the publisher, the editors and the reviewers. Any product that may be evaluated in this article, or claim that may be made by its manufacturer, is not guaranteed or endorsed by the publisher.

Copyright © 2022 Deng, Ashraf, Nawaz, Abbas, Tang and Mo. This is an openaccess article distributed under the terms of the Creative Commons Attribution License (CC BY). The use, distribution or reproduction in other forums is permitted, provided the original author(s) and the copyright owner(s) are credited and that the original publication in this journal is cited, in accordance with accepted academic practice. No use, distribution or reproduction is permitted which does not comply with these terms.