Check for updates

OPEN ACCESS

EDITED BY Leo Sabatino, University of Palermo, Italy

REVIEWED BY Roberto Ruggeri, University of Tuscia, Italy Mario Licata, University of Palermo, Italy

*CORRESPONDENCE Qigen Dai qgdai@yzu.edu.cn

SPECIALTY SECTION

This article was submitted to Crop and Product Physiology, a section of the journal Frontiers in Plant Science

RECEIVED 29 September 2022 ACCEPTED 07 November 2022 PUBLISHED 21 November 2022

CITATION

Gao P, Wang H, Deng S, Dong E and Dai Q (2022) Influence of organic rice production mode on weed composition in the soil seed bank of paddy fields. *Front. Plant Sci.* 13:1056975. doi: 10.3389/fpls.2022.1056975

COPYRIGHT

© 2022 Gao, Wang, Deng, Dong and Dai. This is an open-access article distributed under the terms of the Creative Commons Attribution License (CC BY). The use, distribution or reproduction in other forums is permitted, provided the original author(s) and the copyright owner(s) are credited and that the original publication in this journal is cited, in accordance with accepted academic practice. No use, distribution or reproduction is permitted which does not comply with these terms.

Influence of organic rice production mode on weed composition in the soil seed bank of paddy fields

Pinglei Gao^{1,2}, Haoyu Wang^{1,2}, Shiwen Deng^{1,2}, Erjia Dong³ and Qigen Dai^{1,2*}

¹Jiangsu Key Laboratory of Crop Genetics and Physiology, Jiangsu Co-Innovation Center for Modern Production Technology of Grain, Research Institute of Rice Industrial Engineering Technology, Yangzhou University, Yangzhou, China, ²Jiangsu Key Laboratory of Crop Cultivation and Physiology, Jiangsu Co-Innovation Center for Modern Production Technology of Grain, Research Institute of Rice Industrial Engineering Technology, Yangzhou University, Yangzhou, China, ³Anhui Pujiwei Modern Agriculture Group Co., Ltd., Tongling, China

Introduction: It is of great significance to determine the composition of the soil weed seed bank under different organic rice production modes to provide decision making support for rational integrated weed management in organic rice production.

Methods: The soil weed seed bank of the four dominant organic production modes, namely, rice-green manure rotation (RG), rice monoculture (RM), rice-crayfish coculture (RC) and rice-duck coculture (RD), with different numbers of consecutive planting years (3 to 10 years) in different sites in Jiangsu Province were investigated to determine the influence of organic rice production mode on weed composition.

Results and Discussion: There were significant differences in the weed composition in the soil seed bank among the four organic rice production modes. The most dominant weed group was broadleaf weeds in the soil seed bank under the RG and RM modes; however, under the RM mode, the most dominant weed species were sedge and grass weeds. Sedge and grass weeds dominated the soil seed bank of the RC and RD modes, respectively. Therefore, specific weed management strategies could be formulated based on the differences in weed composition under different organic rice production modes. The application of organic fertilizer and irrigation were identified as primary factors associated with the differences in weed composition in the soil seed banks, which had higher effects on the weed composition than hand weeding. Consequently, fertilization and irrigation strategies that alter weed composition could be used as improved weed management program components in organic rice production systems. Long-term organic rice

planting is beneficial for increasing weed diversity in paddy fields. Our results indicated that weed species diversity increased and weed community evenness and dominance decreased with the increase in the number of consecutive planting years under all four organic rice production modes.

KEYWORDS

organic agriculture, rice-green manure rotation, rice integrated planting-breeding, weed composition, weed biodiversity

Introduction

Rice (Oryza sativa) is one of China's major food crops, where it accounts for approximately 18% of the world's rice planting area, and is a staple food resource for more than half of the global population (Kraehmer et al., 2016; Arunrat et al., 2021). Conventional rice production is heavily dependent on synthetic chemical fertilizers and pesticides to ensure rice yield. However, long-term heavy application of synthetic chemical fertilizers and pesticides has contributed to environmental hazards around the world, including water contamination, soil erosion, biodiversity loss and pesticide resistance, and is also accompanied by an increase in rice production costs (Poudel et al., 2002; Brown and Funk, 2008; Shaner, 2014). Few would disagree that it is necessary to develop and promote ecologically and environmentally sustainable agricultural systems to cope with the environmental crisis caused by conventional agriculture. Organic agriculture is considered a promising solution for reducing the negative impacts of conventional agriculture on the environment due to the lower use of off-farm inputs, higher input-output efficiency and environmental benefits (Ikemura et al., 2008; Seufert et al., 2012; Arunrat et al., 2021). Along with increasing public knowledge about health and healthy lifestyles, the demand for organic products by consumers all over the world is increasing (Hazra et al., 2018). Organic agriculture is defined as a food production system that relies on ecological processes, biodiversity and cycles adapted to local conditions to maintain soil, ecosystem and human health (Suh, 2015). Based on the ecological characteristics of paddy fields and to meet the fertilizer and pest control demands during rice planting, in addition to basic rice monoculture, a variety of organic rice production modes have been developed. These include rice-green manure rotation, which uses green manure to reduce the application of organic fertilizer (Hazra et al., 2018; Du et al., 2022), and rice integrated planting-breeding, which makes use of the aquatic environment of paddy fields to achieve mutual benefits for rice planting and waterfowl or aquatic animal breeding (Nair et al., 2014; Pirdashti et al., 2015; Xu et al., 2019).

Weed competition is one of the major factors constraining rice yield, especially in organic rice production, in which chemical herbicides have been prohibited (Hokazono et al., 2009). Weed infestation can usually reduce rice yield by 10–20%, and when the field is severely infested, the yield can be reduced by more than 50% or even to no harvest (Rathod and Somasundaram, 2017). The existence of weed seeds in the soil seed bank is the main source leading to the continuous infestation of weeds in farmland (Barberi and Lo Cascio, 2001). The composition and succession of the weed community are closely related to the soil weed seed bank, which is influenced by farming practices, such as tillage and fertilization practices, rotation and continuous cropping and weeding methods (Yin et al., 2005; Chamanabad et al., 2009; Chauhan and Opena, 2012; Santínmontanyá et al., 2013). Studies on the composition of weed seed banks and the factors affecting their formation in farmland soils could help predict the infestation of weed populations and improve decision-making for managing specific weed problems (Chauhan and Johnson, 2010; Gao et al., 2020).

Rice is the first and foremost grain crop in Jiangsu Province, and its perennial planting area and yield account for approximately 42% and 55% of the total planting area and yield of grain crops in the province, respectively (National Bureau of Statistics, 2020). With the improvement in people's living standards and environmental awareness, the demand for organic rice has increased, and a variety of organic production modes have been developed, such as rice monoculture, rice-green manure rotation, rice-duck coculture, rice-crab coculture, rice-crayfish coculture and rice-frog coculture in Jiangsu Province. According to Du et al. (2022), the total planting area of organic rice in Jiangsu Province was 4410 ha. Among the organic production modes, rice-green manure rotation (RG), rice-duck coculture (RD), rice-crayfish coculture (RC) and rice monoculture (RM) were the four dominant organic rice production modes, and weed control in organic rice fields mainly depended on hand weeding. However, hand weeding is becoming problematic due to the shortage of labor and increasing labor costs in agricultural production (Liu and Zhou, 2022). Therefore, it is of great significance to determine the composition characteristics of the soil weed seed bank under different organic rice production modes to provide decisionmaking support for rational integrated weed management in organic rice production. In the present study, the soil weed seed bank under the four dominant organic production modes (RG, RM RC and RD) with different numbers of consecutive planting years (3 to 10 years) in different sites in Jiangsu Province were investigated to: (i) determine whether the composition of the weed seed bank is similar among different sites under the same organic rice production mode; (ii) identify the main farming practices leading to the differences in the composition of weed seed banks under different organic rice production modes; and (iii) establish the variation in the total seed density and diversity of the weed seed bank over consecutive years under a certain organic production mode.

Materials and methods

Study site

Jiangsu Province is located in the center of the east coast of mainland China (30°45′ to 35°20′N, 116°18′ to 121°57′E, Figure 1). The land area of Jiangsu is 103229.17 km², of which the plain area accounts for 86.89%. There are many rivers and lakes in Jiangsu, so it has a dense crisscross water network. Jiangsu belongs to the East Asian monsoon climate zone, with an annual average temperature between 13.6°C and 16.1°C and precipitation between 704 mm and 1250 mm; affected by the monsoon, the temperature and precipitation in northern and southern Jiangsu are significantly different (www.weather.com. cn). The unique landform, hydrological and climatic environment of Jiangsu make it the most suitable territory for

rice planting, and various organic rice production modes are widely distributed throughout the province.

Data collection

In the north, middle and south of Jiangsu Province, one sampling site for organic rice fields under the RG, RM, RC and RD modes was selected, respectively, for a total of 12 sampling sites (Figure 1), which were sampled in early November after each rice harvest in 2020. For weed seed bank sampling, three nonadjacent fields (area of 0.2-0.4 ha per field) were selected at each sampling site, in which nine 1 m^2 ($1 \text{ m} \times 1 \text{ m}$) quadrats were positioned in accordance with the inverted "W" 9-point sampling method (Thomas, 1985), and eighteen soil cores (3.5 cm in diameter and 15 cm deep, which is equal to the plow layer) were equidistantly sampled from each quadrat. After being smashed and air-dried, soil samples from each sampling site were passed through a 4-mm sieve to remove large stones and debris. Subsequently, each soil sample was divided into five parts, and the seed content of each part was equated to a seed density of 0.016 m² in 15 cm deep soil, three of which were determined by elutriation (Wiles et al., 1996). After elutriation, the remnant of each divided part was air-dried and examined under a binocular dissecting mirror (maximum magnification of 400X) to determine the weed species and number of each species.

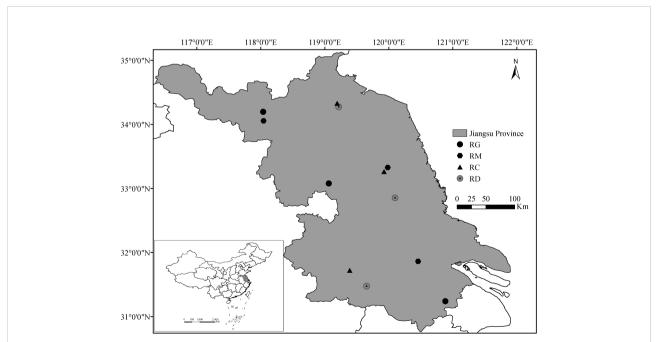


FIGURE 1

Sampling sites of the four organic rice production modes in Jiangsu Province. RG, rice-green manure rotation; RM, rice monoculture; RC, rice-crayfish co-culture; RD, rice-duck co-culture.

In addition, the location, number of consecutive planting years, and farming practices, including rice varieties, tillage, irrigation, organic fertilizer application, green manure (Chinese Milk Vetch (Astragalus sinicus)) burying, juvenile crayfish and duckling input, and weeding were also recorded during sampling. Two rice varieties, Nanjing9108 and Nanjing46, was continuously planted in each sampling site of different organic rice planting modes, respectively. Rice seedlings were transplanted by transplanting machine from June 15 to 21 of every year at a hill spacing of 12 cm by 30 cm (27.75 by 104 hills ha⁻¹) with three seedlings per hill in every sampling field. The irrigation of the RG and RM mode was the same as that of conventional rice production, while the amounts of irrigation were higher in the RC and RD mode to provide suitable living environments for crayfish and duck. Before transplanting, all organic rice production modes conducted the same three times of tillage, including two rotary tillage (15 cm depth before and 12 cm depth after irrigation) and one harrow tillage (5 cm depth), besides, an additional rotary tillage (15 cm depth) was carried out in the RG mode to bury green manure 30 days before rice transplanting. The organic fertilizer was commercial organic fertilizer which consisted of 45.4% organic matter, 2.0% N, 2.9% P₂O₅, 1.2% K₂O, and 29.1% water and applied before tillage in all sampling fields. The input of juvenile crayfish and duckling input was 2 weeks after transplanting every year in the RC and RD mode. Weeds were uprooted and removed two times at middle tillering stage (around 20 days after transplanting) and 3

weeks later every year in each sampling field by hand weeding. The details of the location, number of consecutive planting years and farming practices, including rice varieties, times of tillage per year, annual irrigation volume, annual application amount of organic fertilizer, fresh weight of green manure buried every year, annual input of juvenile crayfish and duckling, and annual hand weeding time in each sampling site were presented in Table 1.

Data processing

The soil weed seed bank data were expressed as the number of seeds per square meter. Phytosociological structure was assessed by common parameters, including absolute and relative frequency, density and abundance and importance value (IV) for each weed species, which were calculated with the following equations (Lal et al., 2016):

$$= \frac{number of quadrats with species present}{total number of quadrats}$$

Relative frequency (RF)

=	absolute		frequ	лепсу	of	а	species
	sum	of	all	absol	ute	free	auencies

Location ^a	PM ^b	CP ^c	RV^d	T ^e	$\mathbf{I}^{\mathbf{f}}$	OF ^g	GM^h	CF^i	$\mathbf{D}^{\mathbf{j}}$	HW^{k}
TS	RG	3	Nanjing9108	4	5.6	6.0	27.6	0	0	41
QF	RG	10	Nanjing9108	4	5.4	5.9	29.6	0	0	43
HS	RG	5	Nanjing46	4	5.6	6.1	26.4	0	0	42
WJ	RM	3	Nanjing9108	3	5.6	13.1	0	0	0	41
HJ	RM	8	Nanjing9108	3	5.5	12.8	0	0	0	43.5
TL	RM	5	Nanjing46	3	5.6	12.9	0	0	0	43
YS	RC	6	Nanjing9108	3	7.8	5.4	0	442.5	0	19.5
QN	RC	3	Nanjing9108	3	8.0	5.5	0	427.5	0	21.5
XB	RC	8	Nanjing9108	3	7.7	5.3	0	480	0	21
BP	RD	4	Nanjing9108	3	6.5	6.1	0	0	270	24
DY	RD	6	Nanjing46	3	6.3	6.1	0	0	240	23
YX	RD	10	Nanjing46	3	6.1	5.9	0	0	255	21

TABLE 1 The consecutive plant years and farming practices of each organic rice production mode in each sampling site.

^aTS, Tushan Town; Xuzhou City; QF, Qianfeng Town, Huaian City; HS, Huashi Town, Wuxi City; WJ, Weiji Town, Xuzhou City; HJ, Hengji Town, Yancheng City; TL, Tongli Town, Suzhou City; YS, Yishan Town, Liangyungang City; QN, Qinnan Town, Yancheng City; XB, Xuebu Town, Changzhou City; BP, Banpu Town, Liangyungang City; DY, Diaoyu Town, Huaian City; YX, Yangxiang Town, Wuxi City.

^bProduction mode, RG, rice-green manure rotation, RM, rice monoculture; RC, rice-crayfish co-culture; RD, rice-duck co-culture.

^cConsecutive planting years.

^dRice varieties.

eTimes of tillage per year.

^fAnnual irrigation volume (10³m³·ha⁻¹).

^gAnnual application amount of organic fertilizer (10³kg·ha⁻¹).

^hFresh weight of green manure buried every year (10³kg·ha⁻¹).

ⁱAnnual hand weeding time (hours·ha⁻¹).

^jAnnual input of juvenile crayfish (kg ha⁻¹).

^kAnnual input of duckling (duckling ha⁻¹).

/

Absolute density (AD)

=
$$\frac{total number of individuals of a species}{total sampled area}$$

Relative density (RD)
= $\frac{absolute \ density \ of \ a \ species}{sum \ of \ all \ absolute \ densities}$
Absolute abundance (AA)
= $\frac{total \ number \ of \ individuals \ of \ a \ species}{total \ number \ of \ quadrats}$

Relative abundance (RA)

$$= \frac{absolute \ abundance \ of \ a \ species}{sum \ of \ all \ absolute \ abundances}$$

Importance value (IV) = RF + RD + RA

The species diversity of the soil weed seed bank was assessed with the following indices (Gao et al., 2020):

Shannon index
$$(H') = -\sum_{i=1}^{S} \frac{n_i}{N} ln\left(\frac{n_i}{N}\right)$$

Simpson index $(\lambda) = 1 - \sum_{i=1}^{S} \left(\frac{n_i}{N}\right)^2$
Evenness index $(E) = \frac{\lambda^{-1} - 1}{e^{H'} - 1}$
Ecological dominance $(C) = \sum_{i=1}^{S} \frac{n_i(n_i - 1)}{N(N - 1)}$

where S is the total number of species in the community, n_i is the number of individuals in species *i*, and N is the total number of seeds of all species in a quadrat. H' and λ are commonly used indices to determine species richness in which H' is more sensitive to dense species, while λ is more sensitive to sparse species (Magurran, 1988). E reflects the evenness of individual distribution among species, that is, the evenness of species abundance (Lal et al., 2016). C refers to the degree to which community dominance is concentrated in one or several species (Gao et al., 2020).

To visualize the differences in weed community composition of soil seed bank among the different organic rice production modes, based on *IV*, nonmetric multidimensional scaling (NMDS) was performed using the metaMDS function in the vegan package in R v.3.6.0 (R Development Core Team, 2019) with 250 ordination runs (Oksanen et al., 2019). Permutational multivariate analysis of variance (PERMANOVA) was also performed to evaluate whether weed communities of soil seed bank differed according to organic rice production mode or sampling site, based on 999 permutations via the adonis function in the vegan package in R v.3.6.0. To quantify the effect of farming practices, including rice varieties, times of tillage per year, annual irrigation volume, annual application amount of organic fertilizer, fresh weight of green manure buried every year, annual input of juvenile crayfish and duckling, and annual hand weeding time in each sampling site on the weed community composition, aggregated boosted tree (ABT) analysis was performed using the gbmplus package with 500 trees for boosting (De'ath, 2007) in R v.3.6.0. One-way analysis of variance (ANOVA) was conducted to determine the effects of number of consecutive planting years on the total seed density and species diversity of the soil weed seed bank under different organic rice production modes at a significance level of 5%. The total seed density data and E values were log(x+1)-transformed to ensure that they satisfied the assumptions of normal distribution of residuals (Shapiro-Wilk W-test) and homoscedasticity (Levene's test). Least significant difference (LSD) tests were also conducted to compare the means of total seed density and species diversity indices at a significance level of 5%. These analyses were conducted using SPSS 20 software (SPSS Inc., Chicago, IL, USA), and figures were generated using OriginPro 2021 (OriginLab, Hampton, MA, USA).

Results

Weed community composition in different organic production modes

In total, 61 weed species belonging to 48 genera and 21 families were recorded in the soil seed banks of the four organic rice production modes (Table 2). Among the 61 weed species, there were 32 rice-associated weed species. Fourteen species, *Echinochloa crusgalli, Leptochloa chinensis, Cyperus difformis, Cyperus iria, Najas minor, Ludwigia prostrata, Ammannia baccifera, Rotala indica, Lindernia procumbens, Monochoria vaginalis, Beckmannia syzigachne, Myosoton aquaticum and Mazus japonicus, were widely distributed in all sampled fields. Cnidium monnieri and Glycine soja were found only in one field under RM. <i>Juncellus serotinus* was found only in one field under RD.

The NMDS results showed that the fields with the same organic production modes were slightly clustered, which indicated that the species composition in the soil weed seed bank varied according to organic production mode rather than sampling site (Figure 2). The ordinations of the 95% confidence intervals showed that the composition of the weed communities in the seed bank under RG, RC and RD were partly similar to that under RM but were different from each other. PERMANOVA is widely used to compare the significance of

		RM	RC	RD	Weed species	RG	RM	RC	RD
Alopecurus japonicus ^b ++		++	++	++	Aeschynomene indica ^d	+	-	+	_
Beckmannia syzigachne ^b	+++	+++	+++	+++	Carpesium abrotanoides ^d	-	++	-	_
Cynodon dactylon ^b	-	++	+	-	Eclipta prostrata ^d	++	++	+	_
Digitaria sanguinalis ^b	+	+++	+++	+	Lapsana apogonoides ^d	+++	+++	+	+
Eleusine indica ^b	-	+++	+	++	Hemistepta lyrate ^d	+	+++	+++	+++
Leptochloa chinensis ^b	+++	+++	+++	+++	Chenopodium album ^d	+	+++	+++	+++
Sclerochloa dura ^b	+	+	-	-	Polygonum aviculare ^d	++	+++	+++	-
Alopecurus aequalis ^b	+++	++	+++	+++	Polygonum lapathifolium ^d	++	+++	++	++
Echinochloa crusgalli ^b	+++	+++	+++	+++	Polygonum nepalense ^d	-	+	+	-
Panicum bisulcatum ^b	-	++	+	+	Polygonum posumbu ^d	-	+++	-	_
Polypogon fugax ^b	+	+++	+++	++	Polygonum viscosum ^d	++	++	-	-
Setaria viridis ^b	+	+++	+	+	Rumex dentatus ^d	-	+++	++	-
Cyperus difformis ^c	+++	+++	+++	+++	Ludwigia prostrata ^d	+++	+++	+++	+++
Cyperus iria ^c	+++	+++	+++	+++	Geranium carolinianum ^d	+	-	+	-
Fimbristylis miliacea ^c	+	++	+	-	Clematis hexapetala ^d	+++	+++	+++	++
Heleocharis yokoscensis ^c	-	+++	+++	+++	Ammannia baccifera ^d	+++	+++	+++	+++
Juncellus serotinus ^c	-	-	+	-	Ammannia multiflora ^d	+++	++	++	+++
Kyllinga brevifolia ^c	-	-	-	+	Rotala indica ^d	+++	+++	+++	+++
Scirpus juncoides ^c	++	++	+++	++	Galium aparine ^d	+	+	++	+++
Scirpus triangulatus ^c	+++	++	+++	+++	Cnidium monnieri ^d	+	-	-	-
Scirpus wallichii ^c	-	+	+++	+++	Capsella bursa-pastoris ^d	+++	++	-	++
Scirpus yagara ^c	+	+	-	++	Rorippa indica ^d	+	+	++	+
Ajuga ciliate ^d	-	+	-	-	Myosoton aquaticum ^d	+++	+++	+++	+++
Najas foveolate ^d	-	++	-	-	Lindernia procumbens ^d	+++	+++	+++	+++
Najas minor ^d	+++	+++	+++	+++	Mazus japonicus ^d	+++	+++	+++	+++
Acalypha australis ^d	+	-	-	+	Veronica peregrina ^d	+	+	-	+++
Astragalus sinicus ^d	++	-	-	-	Veronica undulata ^d	-	+	-	++
Glycine soja ^d	+	-	-	-	Monochoria vaginalis ^d	+++	+++	+++	+++
Medicago polymorpha ^d	+	-	+	-	Alisma plantago-aquatica ^d	-	+	+	++
Vicia gigantea ^d	+	-	+	-	Trigonotis peduncularis ^d	-	-	+	+
Vicia hirsuta ^d	++	-	-	-					

TABLE 2 Weed species of the soil seed banks in different organic rice production modes^a.

^aRG, rice-green manure rotation; RM, rice monoculture; RC, rice-crayfish co-culture; RD, rice-duck co-culture. +++, ++, and + represented occurrence of the listed weed species in 3, 2, and 1 sampling field/s, respectively; -, no occurrence of the listed weed species.

^bGrass weeds.

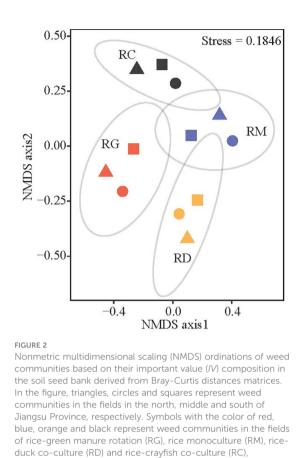
^cSedge weeds.

^dBroadleaf weeds.

community structure differences among groups and to analyze how much of the total variance can be explained by grouping factors (Qian et al., 2020). The PERMANOVA results indicated that there were significant differences (P = 0.001) in community composition in the soil weed seed bank among different organic rice production modes, and the organic rice production mode explained 82% ($R^2 = 0.82$) of the total variation in weed community composition (data not shown).

The *IV* values were used to determine the composition of grass, broadleaf and sedge weeds and the dominant weed species in the soil seed bank under different organic rice production modes (Figure 3). Broadleaf weeds were the dominant weed group, which accounted for 74.76% of the total *IV* value, followed by sedge (12.82%) and grass (12.42%) weeds, and

Monochoria vaginalis, A. baccifera, Rotala indica, C. difformis, L. procumbens, L. prostrata, M. japonicus, E. crusgalli, Capsella bursa-pastoris and A. aequalis were the top ten dominant weed species in the seed bank under the RG mode. In the soil seed bank under the RM mode, broadleaf weeds were also the dominant weed group, accounting for 42.98% of the total *IV* value, but the sedge weed *C. difformis* and grass weeds *E.* crusgalli and *B. syzigachne* were the three most dominant weed species, followed by *L. prostrata*, *L. procumbens*, *M.* vaginalis, *L. chinensis*, *A. baccifera*, Polypogon fugax and *M.* japonicus. In the soil seed bank under the RC mode, sedge weeds were the most dominant weed group, which accounted for 46.51% of the total *IV* value, followed by broadleaf (33.04%) and grass (20.45%) weeds, and *C. difformis*, Scirpus triangulatus,



respectively. Ellipses represent 95% confidence interval.

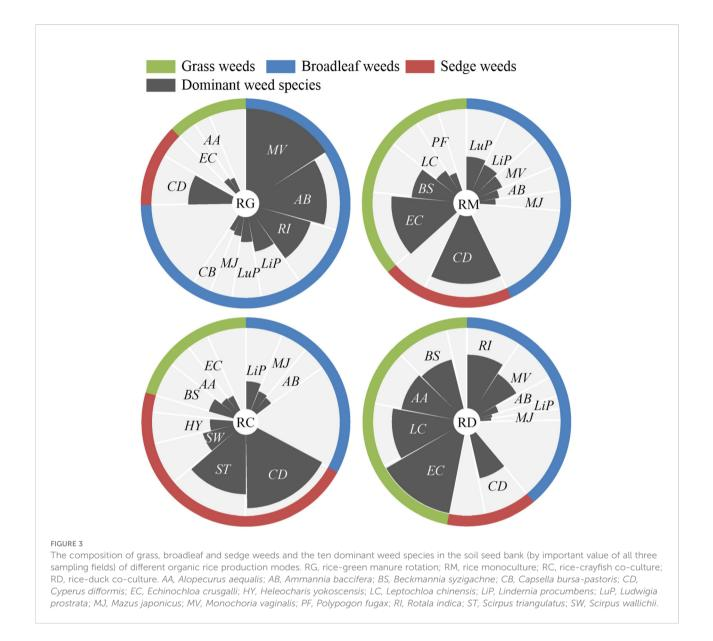
Scirpus wallichii, L. procumbens, B. syzigachne, Heleocharis yokoscensis, M. japonicus, A. baccifera, A. aequalis and E. crusgalli were the top ten dominant weed species. Grass weeds were the dominant weed group, which accounted for 46.94% of the total IV value, followed by broadleaf (38.96%) and sedge (14.10%) weeds, and E. crusgalli, L. chinensis, A. aequalis, R. indica, B. syzigachne, C. difformis, M. vaginalis, A. baccifera, L. procumbens and M. japonicus were the top ten dominant weed species in the soil seed bank under the RD mode.

The ABT model is good at analyzing the nonlinearity and interaction between variables and quantitatively evaluating the relative influence of each explanatory variable on the response variables (De'ath, 2007). Therefore, ABT models were employed to interpret the relative influence of cultivation practices and frequency of hand weeding on the composition of the weed community in the soil seed bank (Figure 4). The annual application amount of organic fertilizer, irrigation volume and hand weeding frequency were identified as primary factors associated with the differences in the composition of weed communities, with relative influences of 33.53%, 24.00% and 18.56%, respectively.

The variations in the total seed density and diversity of weed communities in the soil seed bank among consecutive planting years under the different organic rice production modes are presented in Figure 5. There were significant differences in the total seed density of the soil seed bank among consecutive planting years under all four organic production modes. However, these differences varied according to the number of consecutive planting vears under the different organic production modes. The λ values of the weed community in the soil seed bank were significantly affected by the number of consecutive planting years and showed an increasing trend with the increase in consecutive planting years under all four organic production modes. Therefore, it indicated that the weed biodiversity increased with the increase in consecutive planting years under all four organic production modes. Although there was no significant effect of number of consecutive planting years on the *E* value of the weed community in the soil seed bank under the RG mode, the mean E value decreased with the increase in the number of consecutive planting years. In contrast, the E values of the weed communities in the soil seed bank under the RM, RC and RD modes were significantly affected by the number of consecutive planting years and decreased with the increase in consecutive planting years. Similarly, the C values of the weed community in the soil seed bank were significantly affected by the number of consecutive planting years and decreased with increasing number of consecutive planting years under all four organic production modes.

Discussion

Weeds are plant species associated with crops that negatively affect crop growth and yield by competing with them for the same resources, mainly sunlight, water and nutrients (Smith et al., 2010; Keller et al., 2014). Therefore, changes in farming practices for crops, such as tillage (Chauhan and Opena, 2012), fertilization (Yin et al., 2005), irrigation (Mahajan et al., 2014), weeding methods and continuous and rotation cropping (Chamanabad et al., 2009; Santínmontanyá et al., 2013), affect the composition, density and diversity of weed communities in crop fields. As mentioned above, the RG, RM, RC, and RD modes are associated with a set of relatively independent farming practices for organic rice planting. To date, there are few reports on the composition of weed communities in organic rice fields, which were only partly analyzed in a few studies on rice-duck co-culture. A study on the influence of rice-duck farming on weed community composition for four consecutive years demonstrated that the control effect of rice-duck farming on broadleaf weeds was better than that on grass weeds, and the weed density in rice fields decreased with the increase in the number of consecutive years, among which the density of E. crusgalli decreased the most slowly (Wei et al., 2006). Zhao et al. (2014) reported that A. aequalis and B. syzigachne were



always the most dominant weed species in wheat field seed banks over 13 consecutive years of rice-duck and wheat rotation farming. Similarly, our results showed that the grass weeds *E. crusgalli*, *A. aequalis* and *B. syzigachne* were the most dominant species in the soil seed bank under the RD mode. In contrast, the broadleaf weeds *M. vaginalis*, *A. baccifera* and *R. indica* and the sedge weeds *C. difformis*, *S. triangulatus* and *S. wallichii* were the most dominant species in the soil seed bank under the RG and RC modes, respectively. The soil seed bank of the RM mode was also dominated by broadleaf weeds, however, the most dominant weed species were sedge weed *C. difformis* and grass weeds *E. crusgalli* and *L. chinensis*. Therefore, more attention should be given to the control of grass weeds in the RD mode; while broadleaf weeds and sedge weeds should be the primary control targets in the RG and RC modes, respectively; besides, attention should also be paid to the outbreak of broadleaf weeds during the control of the dominant weeds *C. difformis*, *E. crusgalli* and *L. chinensis* in the RM mode; when formulating weed management strategies for organic rice fields.

Fertilizer is one of the major input costs in cropping systems, and its application is considered crucial for determining the competition relationship between crops and weeds, and it affects the species composition and biodiversity of weeds by stimulating plant growth and modulating competition for aboveground (e.g., light and space) and belowground (soil nutrients) resources (Yin et al., 2005; Zhang et al., 2019). The ABT analysis results indicated that the application amount of organic fertilizer made the largest contribution to the difference in weed

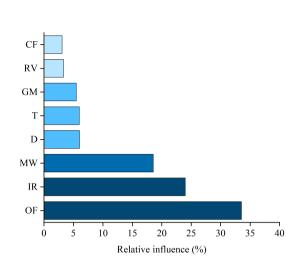


FIGURE 4

Aggregated boosted tree (ABT) analysis showed the relative influence of farming practices and frequency of hand weeding on the composition of weed community in the soil seed bank assigned to functional guild. OF, Annual application amount of organic fertilizer (kg·ha⁻¹); IR, Annual irrigation volume (m³·ha⁻¹); HW, Annual hand weeding time (hours·ha⁻¹); D, Annual input of duckling (duckling·ha⁻¹); GM, Fresh weight of green manure buried every year (kg·ha⁻¹); T, Times of tillage per year; RV, Rice varieties; CF, Annual input of juvenile crayfish (kg·ha⁻¹).

composition of the soil seed bank under different organic rice production modes. The growth of green manure in the RG mode decreased the application amount of organic fertilizer, and in the RC and RD modes, the crayfish and duck waste and forage overapplication increased the nutrient supply for rice and reduce its dependence on organic fertilizers; therefore, the application amount of organic fertilizer and nutrient sources differed among the RG, RM, RD and RC modes. A study on the impacts of longterm composted manure and straw amendments on riceassociated weeds in a rice-wheat rotation system indicated that A. baccifera, E. crusgalli, and M. vaginalis could gain competitive advantages in fertile or infertile soil, while nutrient deficiency was more favorable to the infestation of sedge weeds (Gao et al., 2022). In our study, A. baccifera, E. crusgalli, and M. vaginalis were also dominant in the soil seed bank of all four organic rice production modes (except for M. vaginalis in the RC mode), and the lower input of organic fertilizer could be one of the reasons for the higher infestation of sedge weeds in the RC mode. Water is a powerful selective agent for weed management in paddy fields, and flooding is a key factor influencing the severity of weed competition (Kim et al., 2001; Caton et al., 2002). To provide a more suitable living environment for ducks and crayfish, the amount of irrigation in the RD and RC modes was higher than that in the RG and RM modes. Ducks and crayfish can prey on weed seedlings (Pirdashti et al., 2015; Yuan

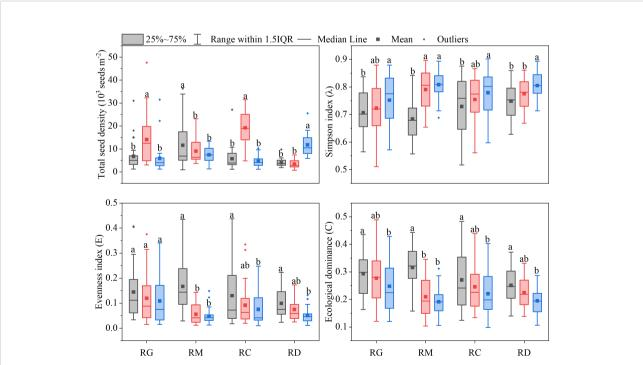


FIGURE 5

The variations of total seed density and diversity of weed communities in soil seed bank among consecutive planting years of different organic rice production modes. Gray box: consecutive planting for less 5 years; Red box: consecutive planting for more than or equal to 5 years but less than 8 years; Blue box: consecutive planting for more than or equal to 8 years. Boxes with the different lowercase letters are significantly different with different consecutive plantings years in the same organic production mode as determined by the LSD test at P< 0.05.

et al., 2021), which reduces the inputs required for hand weeding in the RD and RC modes. Our results indicated that although hand weeding and duck and crayfish breeding directly affected weed density, their influence on the variation in weed composition in the soil seed bank was lower than that of irrigation. Correspondingly, we also found that although the weed composition was similar under the same organic rice production mode at different sampling sites, there were significant differences in the total weed seed density in the soil seed bank. Wei et al. (2006) reported that the weed species richness and diversity decreased in an organic rice-duck coculture field over four years of consecutive planting. Our results indicated that weed species diversity increased and weed community evenness and dominance decreased with the increase in the number of consecutive planting years under all four organic rice production modes. The differences in the responses of weed species diversity in the RD mode may be due to the smaller number of consecutive planting years of riceduck coculture in the study of Wei et al. (2006). Similarly, a nineyear study by Guo et al. (2020) demonstrated that weed diversity in the first four consecutive planting years of rice-crayfish coculture (with chemical fertilizer application but without weeding) showed a downward and then upward trend.

Conclusion

Our results indicated the weed composition differed in the soil seed bank among the organic rice production modes of rice-green manure rotation, rice monoculture, rice-crayfish coculture, and rice-duck coculture. The most dominant weed group was broadleaf weeds in the soil seed bank of the rice-green manure rotation. The soil seed bank of the rice monoculture was also dominated by broadleaf weeds; however, the most dominant weed species were sedge and grass weeds. Sedge and grass weeds dominated the soil seed bank of rice-crayfish coculture and riceduck coculture, respectively. Therefore, specific weed management strategies could be formulated based on the compositional differences in the weed community under different organic rice production modes. The application of organic fertilizer and irrigation had greater effects on the weed composition in the soil seed bank than hand weeding. Consequently, fertilization and irrigation strategies that alter weed composition could be used as improved weed management program components in organic rice production systems. Unlike the biodiversity loss in the long-term conventional rice planting which based on chemical fertilizer and herbicide, long-term organic rice planting was beneficial for increasing weed diversity in paddy fields. Our results also indicated that weed community evenness and dominance decreased with the increase in the number of consecutive planting years under all four organic rice production modes.

Data availability statement

The raw data supporting the conclusions of this article will be made available by the authors, without undue reservation.

Author contributions

QD contributed to the conception of the study and helped perform the analysis with constructive discussions; PG, HW, SD, and ED performed the field survey and contributed significantly to analysis and manuscript preparation; PG performed the data analyses and wrote the manuscript. All authors contributed to the article and approved the submitted version.

Funding

This study was financially supported by the Key Research & Development Program of Jiangsu Province (BE2019343), the Postdoctoral Science Foundation of China (2020M671616), the Jiangsu Natural Science Foundation (BK20220565) and the National Key Research and Development Program of China (2021YFD1700805).

Acknowledgments

We would like to thank Department of Agriculture and Rural Development of Jiangsu Province for help with the survey and data collection.

Conflict of interest

Author ED was employed by Anhui Pujiwei Modern Agriculture Group Co., Ltd.

The remaining authors declare that the research was conducted in the absence of any commercial or financial relationships that could be construed as a potential conflict of interest.

Publisher's note

All claims expressed in this article are solely those of the authors and do not necessarily represent those of their affiliated organizations, or those of the publisher, the editors and the reviewers. Any product that may be evaluated in this article, or claim that may be made by its manufacturer, is not guaranteed or endorsed by the publisher. Arunrat, N., Sereenonchai, S., and Wang, C. (2021). Carbon footprint and predicting the impact of climate change on carbon sequestration ecosystem services of organic rice farming and conventional rice farming: A case study in phichit province, Thailand. *J. Environ. Manage.* 289, 112458. doi: 10.1016/j.jenvman. 2021.112458

Barberi, P., and Lo Cascio, B. (2001). Long-term tillage and crop rotation effects on weed seedbank size and composition. *Weed. Res.* 41, 325–340. doi: 10.1046/j.1365-3180.2001.00241.x

Brown, M. E., and Funk, C. C. (2008). Food security under climate change. Science 319, 580–581. doi: 10.1126/science.1154102

Caton, B. P., Hill, J. E., Mortimer, M., Foin, T. C., and Lubigan, R. T. (2002). Canopy development of direct-seeded rice and some important grass and sedge weeds in response to water management. *Agric. For. Meteorol.* 111, 39–53. doi: 10.1016/S0168-1923(02)00008-4

Chamanabad, H. R. M., Ghorbani, A., Asghari, A., Tulikov, A. M., and Zargarzadeh, F. (2009). Long-term effects of crop rotation and fertilizers on weed community in spring barley. *Turk. J. Agric. For.* 33, 315–323. doi: 10.3906/tar-0712-47

Chauhan, B. S., and Johnson, D. E. (2010). The role of seed ecology in improving weed management strategies in the tropics. *Adv. Agron.* 105, 221–262. doi: 10.1016/S0065-2113(10)05006-6

Chauhan, B. S., and Opena, J. (2012). Effect of tillage systems and herbicides on weed emergence, weed growth, and grain yield in dry-seeded rice systems. *Field Crop Res.* 137, 56–69. doi: 10.1016/j.fcr.2012.08.016

De'ath, G. (2007). Boosted trees for ecological modeling and prediction. *Ecology* 88, 243–251. doi: 10.1890/0012-9658

Du, H. M., Wang, H. Y., Jing, P. P., Gao, P. L., Yang, H. J., and Dai, Q. G. (2022). Investigation on the current situation of organic rice production in jiangsu province. *China Rice.* 28, 84–87. doi: 10.3969/j.issn.1006-8082.2022.03.016

Gao, P. L., Hong, A. M., Han, M., Song, M. H., Duan, Y. H., Zhang, H., et al. (2022). Impacts of long-term composted manure and straw amendments on rice-associated weeds in a rice-wheat rotation system. *Weed. Sci.* 70, 120–133. doi: 10.1017/wsc.2021.75

Gao, P. L., Zhang, Z., Shen, J. M., Mao, Y. X., Wei, S. H., Wei, J. G., et al. (2020). Weed seed bank dynamics responses to long-term chemical control in a rice-wheat cropping system. *Pest Manage. Sci.* 76, 1993–2003. doi: 10.1002/ps.5731

Guo, Y., Xiao, Q. Q., Cao, C. G., Jiang, Y., Yuan, P. L., Sun, Z. C., et al. (2020). Effects of rice-crayfish ecosystems on weed community composition and species diversity in paddy fields. *Journal of huazhong agricultural university* 39, 14–27. doi: 10.13300/j.cnki.hnlkxb.2020.02.003

Hazra, K. K., Swain, D. K., Bohra, A., Singh, S. S., Kumar, N., and Nath, C. P. (2018). Organic rice: potential production strategies, challenges and prospects. *Org. Agr.* 8, 39–56. doi: 10.1007/s13165-016-0172-4

Hokazono, S., Hayashi, K., and Sato, M. (2009). Potentialities of organic and sustainable rice production in Japan from a life cycle perspective. *Agron. Res.* 7, 257–262. doi: 10.1007/s007760050123

Ikemura, Y., Shukla, M. K., Tahboub, M., and Leinauer, B. (2008). Some physical and chemical properties of soil in organic and conventional farms for a semi-arid ecosystem of new Mexico. *J. Sustain. Agric.* 31, 149–170. doi: 10.1300/J064v31n04_10

Keller, M., Gutjahr, C., Möhring, J., Weis, M., Sökefeld, M., and Gerhards, R. (2014). Estimating economic thresholds for site-specific weed control using manual weed counts and sensor technology: an example based on three winter wheat trials. *Pest Manage. Sci.* 70, 200–211. doi: 10.1002/ps.3545

Kim, J. K., Kang, Y. S., Lee, M. H., Kim, S. S., and Park., S. T. (2001). "Wetseeded rice cultivation technology in Korea," in *Rice research for food security and poverty alleviation*. Eds. S. Peng and B. Hardy (Los Banos, Philippines: International Rice Research Institute), p 545–p 560.

Kraehmer, H., Jabran, K., Mennan, H., and Chauhan, B. S. (2016). Global distribution of rice weeds-a review. *Crop Prot.* 80, 73-86. doi: 10.1016/j.cropro.2015.10.027

Lal, B., Gautam, P., Raja, R., Tripathi, R., Shahid, M., Mohanty, S., et al. (2016). Weed seed bank diversity and community shift in a four-decade-old fertilization experiment in rice-rice system. *Ecol. Eng.* 86, 135–145. doi: 10.1016/j.ecoleng.2015.10.030

Liu, H., and Zhou, L. L. (2022). The change of rural labor force structure and the path of agricultural technology progress. J. Southwest. Univ. Nationalities. (Humanities. Soc. Science). 43, 94–104. doi: 10.3969/j.issn.1004-3926.2022.01.012

Magurran, A. E. (1988). "Choosing and interpreting diversity measures," in *Ecological diversity and its measurement*. Ed. A. E. Magurran (Netherlands, Dordrecht: Springer), 61–80. doi: 10.1007/978-94-015-7358-0_4

Mahajan, G., Chauhan, B., and Kumar, V. (2014). "Integrated weed management in rice," In Recent advances in weed management. Ed. B.

Chauhan, G. Mahajan (U.S.A., New York: Springer), 123–153. doi: 10.1007/978-1-4939-1019-9_6

Nair, C. M., Salin, K. R., Joseph, J., Aneesh, B., Geethalakshmi, V., and New, M. B. (2014). Organic rice-prawn farming yields 20 % higher revenues. *Agron. Sustain. Dev.* 34, 569–581. doi: 10.1007/s13593-013-0188-z

National Bureau of Statistics (2020). China Statistical yearbook (Beijing: China Statistics Press).

Oksanen, J., Guillaume-Blanchet, F., Friendly, M., Legendre, P., and Wagner, H. (2019) *Vegan: Community ecology package. r package version 2.5-4*. Available at: https://CRAN.R-project.org/package=vegan.

Pirdashti, H., Pirdashti, M., Mohammadi, M., Baigi, M. G., and Movagharnejad, K. (2015). Efficient use of energy through organic rice-duck mutualism system. *Agron. Sustain. Dev.* 35, 1489–1497. doi: 10.1007/s13593-015-0311-4

Poudel, D., Horwath, W., Lanini, W., Temple, S., and van Bruggen, A. (2002). Comparison of soil n availability and leaching potential, crop yields and weeds in organic, low-input and conventional farming systems in northern California. *Agric. Ecosyst. Environ.* 90, 125–137. doi: 10.1016/S0167-8809(01)00196-7

Qian, X. B., Chen, T., Xu, Y. P., Chen, L., Sun, F. X., Lu, M. P., et al. (2020). A guide to human microbiome research: study design, sample collection, and bioinformatics analysis. *Chin. Med. J-Peking.* 133, 1844–1855. doi: 10.1097/CM9.00000000000871

Rathod, B. S., and Somasundaram, E. (2017). Effect of different non-chemical methods of weed management practices on growth and yield parameters of organic rice (*Oryza sativa* l.). *Crop Res.* 52, 109–115. doi: 10.5958/2454-1761.2017.00001.8

R Development Core Team (2019). R version 3.6.0: a language and environment for statistical computing (Vienna: R Foundation for Statistical Computing).

Santínmontanyá, M. I., Martínlammerding, D., Walter, I., Zambrana, E., and Tenorio, J. (2013). Effects of tillage, crop systems and fertilization on weed abundance and diversity in 4-year dry land winter wheat. *Eup. J. Agron.* 48, 43– 49. doi: 10.1016/j.eja.2013.02.006

Seufert, V., Ramankutty, N., and Foley, J. (2012). Comparing the yields of organic and conventional agriculture. *Nature* 485, 229-232. doi: 10.1038/ nature11069

Shaner, D. L. (2014). Lessons learned from the history of herbicide resistance. Weed. Sci. 62, 427-431. doi: 10.1614/WS-D-13-00109.1

Smith, R. G., Mortensen, D. A., and Ryan, M. R. (2010). A new hypothesis for the functional role of diversity in mediating resource pools and weed-crop competition in agroecosystems. *Weed. Res.* 50, 37–48. doi: 10.1111/j.1365-3180.2010.00775.x

Suh, J. (2015). Communitarian cooperative organic rice farming in hongdong district, south Korea. J. Rural. Stud. 37, 29–37. doi: 10.1016/j.jrurstud.2014.11.009

Thomas, A. G. (1985). Weed survey system used in Saskatchewan for cereal and oilseed crops. *Weed. Sci.* 33, 34–43. doi: 10.1111/j.1365-3180.1985.tb00668.x

Wei, S. H., Qiang, S., Ma, B., Wei, J. G., Chen, J. W., Wu, J. Q., et al. (2006). Influence of long-term rice-duck farming systems on the composition and diversity of weed communities in paddy fields. *Chin. J. Plant Ecol.* 30, 9–16. doi: 10.17521/ cjpe.2006.0002

Wiles, L. J., Barlin, D. H., Schweizer, E. E., Duke, H. R., and Whitt, D. E. (1996). A new soil sampler and elutriator for collecting and extracting weed seeds from soil. *Weed. Technol.* 10, 35–41. doi: 10.1017/S0890037X0004567X

Xu, Q., Wang, X. L., Xiao, B., and Hu, K. L. (2019). Rice-crab coculture to sustain cleaner food production in liaohe river basin, China: An economic and environmental assessment. *J. Clean. Prod.* 208, 188–198. doi: 10.1016/j.jclepro.2018.10.092

Yin, L. C., Cai, Z. C., and Zhong, W. H. (2005). Changes in weed composition of winter wheat crops due to long-term fertilization. *Agric. Ecosyst. Environ.* 107, 181–186. doi: 10.1016/j.agee.2004.11.003

Yuan, Q., Tian, Z. H., Lv, W. W., Huang, W. W., Sun, X. L., Lv, W. G., et al. (2021). Effects of common rice field weeds on the survival, feeding rate and feeding behaviour of the crayfish *Procambarus clarkii. Sci. Rep.* 11, 19327. doi: 10.1038/ s41598-021-98936-3

Zhang, H. Y., Sun, Y. C., Li, Y., Sun, G. J., Yuan, F., Han, M., et al. (2019). Composted manure and straw amendments in wheat of a rice-wheat rotation system alter weed richness and abundance. *Weed. Sci.* 67, 318–326. doi: 10.1017/ wsc.2018.90

Zhao, C., Dai, W. M., Li, S. S., Wei, S. H., Wei, J. G., Zhang, C. B., et al. (2014). Change in weed seed bank diversity over 13 consecutive years of rice-duck and straw returning farming system in the rice-wheat rotated wheat fields. *Biodiv. Sci.* 22, 366–374. doi: 10.3724/SP.J.1003.2014.13264