Check for updates

OPEN ACCESS

EDITED BY Mehdi Rahimi, Graduate University of Advanced Technology, Iran

REVIEWED BY Honghai Luo, Shihezi University, China Wei Hu, Nanjing Agricultural University, China Jia Gao, China Agricultural University, China

*CORRESPONDENCE Jiwang Zhang jwzhang@sdau.edu.cn

[†]These authors have contributed equally to this work

SPECIALTY SECTION

This article was submitted to Plant Abiotic Stress, a section of the journal Frontiers in Plant Science

RECEIVED 13 September 2022 ACCEPTED 07 October 2022 PUBLISHED 21 October 2022

CITATION

Wang S, Hu J, Ren B, Liu P, Zhao B and Zhang J (2022) Effects of hydrogen peroxide priming on yield, photosynthetic capacity and chlorophyll fluorescence of waterlogged summer maize. *Front. Plant Sci.* 13:1042920. doi: 10.3389/fpls.2022.1042920

COPYRIGHT

© 2022 Wang, Hu, Ren, Liu, Zhao and Zhang. This is an open-access article distributed under the terms of the Creative Commons Attribution License (CC BY). The use, distribution or reproduction in other forums is permitted, provided the original author(s) and the copyright owner(s) are credited and that the original publication in this journal is cited, in accordance with accepted academic practice. No use, distribution or reproduction is permitted which does

not comply with these terms.

Effects of hydrogen peroxide priming on yield, photosynthetic capacity and chlorophyll fluorescence of waterlogged summer maize

Shouran Wang[†], Juan Hu[†], Baizhao Ren, Peng Liu, Bin Zhao and Jiwang Zhang^{*}

State Key Laboratory of Crop Biology and College of Agronomy, Shandong Agricultural University, Tai'an, Shandong, China

Extreme rainfall events during the summer maize growth and development periods, which have induced losses in summer maize production. There was a completely randomized block experiment being designed with four treatments: waterlogging for 6 days at the V3 stage (C-W), H_2O_2 -priming + non-waterlogging (H-CK), H₂O₂-priming + waterlogging for 6 days at the V3 stage (H-W) and control (C-CK). This study investigated the effects of H_2O_2 priming on yield and photosynthetic parameters of (Zea mays. L) summer maize hybrid DengHai605 (DH605) by measuring the leaf area index (LAI), soil and plant analyzer development (SPAD) value, stomatal morphology, gas exchange parameters, and chlorophyll fluorescence parameters. The results showed that the net photosynthetic rate (Pn) was decreased after waterlogging through the stomatal limitation of CO₂ supply and reduction of PSII photochemical efficiency, which led to the decrease in dry matter accumulation and grain yield. H₂O₂ priming increased the number of opening stomas, the stomatal length, and width, thus increasing Ci by 12.1%, which enhanced the Pn by 37.5%. Additionally, H₂O₂ priming could improve the energy of dark reaction carbohydrates by increasing the light energy absorption and utilization, alleviating the function of PSII reaction centers, protecting the PSII receptor and donor side, and the electron transport chain. The ϕ Eo, ϕ Po, ϕ Ro, and Ψ o of H-W were increased by 89.9%, 16.2%, 55.4%, and 63.9% respectively, and the ϕ Do was decreased by 23.5%, compared with C-W. Therefore, H₂O₂ priming significantly enhanced the PSII photochemical efficiency, and increased the CO₂ supply in dark reactions to promote carbon assimilation, alleviating the waterlogging-induced damage to maize plant growth and grain yield.

KEYWORDS

summer maize, H2O2 priming, photosynthesis characteristics, waterlogging stress, grain yield

1 Introduction

In recent years, due to anthropogenic contributions including industrialization and urbanization, the environmental conditions have deteriorated, causing waterlogging disasters to occur frequently all over the world (Pan, 2022; Voesenek and Bailey-Serres, 2015). Waterlogging, as one of the main abiotic stresses for the normal growth and development of summer maize, seriously harmed crop production in nearly 16% of the world's agricultural production areas (Seng et al., 2012; Zhou et al., 2020). In the Huang huai hai region, the seedling stage (especially in the V3 stage) of summer maize coincided with the period of frequent rainfall (Yu, 2015). The Huang huai hai Plain was the main summer maize producing area in China, whose planting area and yield accounted for more than 1/3 of all maize planting areas in China (Gao, 2018), and 70% of annual precipitation was concentrated during the growing period of summer maize. Such a large amount of precipitation would lead to frequent rainfallinduced waterlogging, which could seriously affect the yield and quality of summer maize (Ren et al., 2015). It is thus desirable to explore effective management to mitigate the waterlogging damages to maize production.

When water content exceeded 80% of the maximum field water capacity, plant growth and development of summer maize were significantly inhibited, and the greatest impact occurred at the V3 stage (Ren et al., 2017). From the point of view of phenotypic characteristics: The leaves turn yellow and lose their green colour, which decreased the leaf area index and SPAD values, and reduced the production capacity by optical contraction (Ren et al., 2015). From the physiological point of view: Waterlogging stress resulted in stomatal closure, thus blocking the CO₂ uptake, which significantly reduced the photosynthetic rate of summer maize, and inhibited the ability of photosynthetic assimilation ability (Ren et al., 2018). With the prolonged waterlogging duration, the PSII system of summer maize was damaged, photosynthetic electron transport was blocked, and carbon assimilation was inhibited (Hu et al., 2020; Ren et al., 2020; Yu et al., 2021). So, when the plants encountered waterlogging stress, the stomatal performance and the PSII photoinhibition of leaves were limited, which further reduced production capacity and reduced the grain yield finally.

Chemical priming could improve the plant plasticity to abiotic stresses (Kaori et al., 2020). Plant priming was related to stress "memory" which as a potential way of improving crosstolerance (When the plants were exposed to a mild stress, the subsequence severe stresses were improved) (Munné-Bosch and Alegre, 2013). H_2O_2 , as one of the chemical priming agents, played an important role in the stress signal transduction pathway that was essential for crop growth and adaptation to adversity (Gao et al., 2010; Hossain et al., 2015). H_2O_2 played a wide role in plants responding to abiotic stresses by regulating a

multitude of physiological processes such as acquiring resistance, antioxidant defense, photosynthesis, and stomatal opening (Petrov and Breusegem, 2012; Gdsa et al., 2020). Previous studies have demonstrated that pretreatments with 70 mM H₂O₂ favored the increase in net physiological rate, PSII efficiency, plant biomass, and antioxidant activity of leaves in soybean (Glycine max [L.] Merr.) (Andrade et al., 2018). It has been well summarized in several reviews that H₂O₂ priming could enhance plant tolerance to abiotic stress (Perez and Brown, 2014; Ayano et al., 2015; Kaori et al., 2020). Recent publications have reported that exogenous treatment of H₂O₂ could preserve plants from low temperature (Wahid et al., 2007), drought (Zhang et al., 2022), salt (Gondim et al., 2009), waterlogging (Andrade et al., 2018), and other stresses. Nonetheless, the use of H₂O₂ as a chemical priming agent has been rarely studied under waterlogging stress, especially in H₂O₂ alleviating the effects of waterlogging stress on photosynthetic characteristics (Perez & Brown, 2014; Ayano et al., 2015). As one of the most basic physiological activities of plants, photosynthesis which provided material and energy for plant life activities was also one of the important indicators of the ability of plants to withstand adversity and stress. The photosynthesis in the leaves decreased under waterlogging pressure, which would reduce crop yield and quality (Ashraf and Harris, 2013; Tian et al., 2019). This study was to investigate the effects of H₂O₂ priming on the yield and photosynthetic characteristics of summer maize subjected to waterlogging stress, thus providing theoretical and technical support for the chemical regulation of summer maize under waterlogging stress.

2 Materials and methods

2.1 Experimental materials and design

This experiment was conducted in 2020 and 2021 to explore the effects of H₂O₂ priming on waterlogged summer maize at the Shandong Agricultural University experimental farm (36.10°N, 117.09°E). Summer maize hybrid Denghai605 (DH605) was used as experimental materials. DH605 was approved by the approval committee of China in 2010 which was suitable for planting with in Shandong province and widely grown in China (Hu et al., 2020). Seed soaking for 12 h with 0.1% H₂O₂ [relevant literature showed that 0.1% H2O2 significantly promoted the germination of maize seeds (Zhang, 1996)]. Summer maize was sown on June 9 in 2020 and 2021 with the density of 67500 plants ha⁻¹, and waterlogging at the V3 stage for 6 days (Extreme rainfall events were frequent in the Huang huai hai region from June to July which was the V3 stage of summer maize (Supplementary Figure 1). At the same time, the plant growth and development of summer maize were significantly inhibited

TABLE 1	Waterlogging	treatments	for	summer	maize	in	the	field
from 202	0 to 2021.							

Abbreviation	Treatment			
C-CK	Non-waterlogging treatment			
C-W	Waterlogging at V3 stage			
H-CK	H ₂ O ₂ priming – Non-waterlogging treatment			
H-W	$\rm H_2O_2$ priming - Waterlogging at V3 stage			

after waterlogging, and the greatest impact occurred at the V3 stage (Ren et al., 2017)). For details, see (Table 1). N, P, and K fertilizers were applied as base fertilizers: 210 kg ha⁻¹ N (urea, 46% N), 52.5 kg ha⁻¹ P_2O_5 (calcium superphosphate, 17% P_2O_5), and 67.5 kg ha⁻¹ K₂O (muriate of potash, 60% K₂O). Management of other diseases, insects, grasses, and pests by reference to high-yield fields. The details were shown in (Hu et al., 2021). Complete randomized block design. Plot planting test was used in this experiment. A square plot was formed by 4 pieces of PVC board with $4 \text{ m} \times 4 \text{ m}$ to form a 16 m² reservoir. Each piece of PVC plate was a length 4 m and width 2.3 m, which was used to bury 2.0 m below the underground and 0.3m above ground to facilitate the formation of a 2-3 cm water layer. The climatic conditions of the maize growing season in 2020 and 2021 are shown in (Supplementary Figure 1). The total annual precipitations were 805.8 and 939.1mm in 2020 and 2021, and mean temperatures were 25.1 and 25.3°C during the summer maize growth cycles in the two years.

2.2 Leaf area index

After 6 days of continuous waterlogging, six representative plant samples were signed from each plot (H-CK, H-W, C-CK, C-W) to measure and calculate leaf area. LAI was calculated as follows (Ren et al., 2016).

Leaf area (cm²)=L (cm)×W (cm)×0.75

LAI=(leaf area per plant×plant number per plot)/plot area

2.3 Soil and plant analyzer development value

After 6 days of continuous waterlogging, a chlorophyll meter (SPAD-502, Soil-plant Analysis Development Section, MinoltaMinolta-CameraCo., Osaka, Japan) was used to measure 12 times of each plot to obtain the leaf SPAD value.

2.4 Dry matter accumulation

After 6 days of continuous waterlogging, three typical plant samples were selected from each plot. The samples were placed in the oven at 105°C in a force-draft oven for 30 min, and then dried to constant weight at 80°C and weighed separately. Refer to the specific method as follows (Ren et al., 2017).

2.5 Stomatal phenotypic characteristics of leaves

After 6 days of continuous waterlogging, the stomatal samples were collected during 9:00-11:00 am. First of all, we collected stomatal imprints from the middle section of the new fully expanded leaf using colorless transparent nail polish. Three leaves were selected for each plot and two replicates per leaf. After drying, the leaf was cut with scissors and then pasted with colorless transparent tape on the leaf with nail polish to be tested on the slide (Zheng et al., 2013; Yan et al., 2021). The imprints were observed and photographed in the laboratory with a microscope (Biological microscope, Nikon of Japan, Ni-u). A total of 30 photos $(3 \times 2 \times 5)$ were taken from 5 randomly selected fields of vision at 200 × for stomatal density (SD, number of pores per unit area) and proportion of open stomata (POS), and 30 photos were taken at 400 × for open stomatal length (SL), width (SW), perimeter (SP) and area (SA) measurement and recording (Li et al., 2018).

2.6 Leaf gas exchange parameters

After 6 days of continuous waterlogging, the leaf gas exchange parameters: the net photosynthetic rate (Pn), stomatal conductance (Gs), intercellular CO₂ concentration (Ci), and transpiration rate (Tr) of ear leaves were measured between 10:00-12:00 am under saturating irradiance using a portable infrared gas analyzer (CIRAS-3, PP System, Hanstaech, U.K) and then calculated the pore limit value (Ls). Leaves with consistent growth and good light exposure under different treatments were selected. Five leaves were measured randomly for each treatment. Measurement conditions were kept consistent: LED light source and photosynthetically available radiation (PAR) of 1600 μ mol m⁻². CO₂ concentration was maintained at a constant level of 360 μ mol mol-1 using a CO₂ injector with a high-pressure liquid CO₂ cartridge.

Ls=(Ca-Ci)/Ca, in this formula, Ci was intercellular CO_2 concentration and Ca was environmental CO_2 concentration (Berry, 1982; Seng et al., 2012).

2.7 Chlorophyll fluorescence parameters

After 6 days of continuous waterlogging, photo-induced transients' photoinduced transients (Supplementary Table 1) of Fo, Fm, Fv/Fm, Wk, Vj, TRo/CSm, ETo/CSm, DIo/CSm, ABS/CSm, ψ O, φ Do, φ Eo, φ Po, PI_{ABS} of the five typical leaves each plot was measured by M-PEA (Multi-Function Plant Efficiency Analyser, Hansatech Instruments Limited, U.K). See (Strasser, 2004) for the specific meanings of the parameters. The M-PEA data version was 1.10, the measurement duration was 10.0s, the number of data points was 145, and the red-light intensity was 3000 μ mol m⁻² s⁻¹. The determination time was consistent with that of photosynthetic parameters. The leaves should be dark-treated with clamps for 20 min before determination. Representative plants with good growth should be selected, with 5 plants in each treatment.

2.8 Grain yield

At R6, 30 ears harvested continuously selected from three rows were used to determine yield and ear traits. Grain yield was calculated as follows (Ren et al., 2016).

Grain yield (kg ha⁻¹) = Harvest ear (ears ha⁻¹)×Number of kernel per ear×1,000-grain weight (g/1000 grains)/ 10^6 ×(1-moisture content%)/(1-14%)

2.9 Statistical analysis

Microsoft Excel 2016 (Microsoft, Redmond, WA, USA) was used for data processing and analysis. IBM SPSS Statistics 18.0 (IBM Cor-poration, Armonk, NY, USA) was used for data analysis. Analysis of variance (ANOVA) and LSD (Least significant difference) tests was used for comparisons analysis. The coefficient of pearson was used for the analysis of correlation. The significant differences are at P<0.05. The data were plotted using Origin 2021 (OriginLab Corporation, MA, USA) and Sigmaplot 12.5 (Systat Software, Inc., Richmond, CA, USA) software.

3 Results

3.1 Effects of H_2O_2 priming on summer maize yield under waterlogging stress at the V3 stage

3.1.1 Yield

The summer maize yield was significantly reduced after waterlogging, but H_2O_2 priming could increase the yield of waterlogged summed maize (Table 2). In 2020, the grain yield of summer maize in C-W and H-W decreased by 24.3% and 12.4% compared with C-CK (Control treatment) respectively, C-W was 15.7% lower than H-W. The two-year results were basically consistent. The increase in grain number per ear was responsible for the significantly greater yields obtained from H_2O_2 priming waterlogged plants (Table 2). In 2020, the grain number per ear of H-W was 12.4% higher than C-W, C-W and H-W decreased by 16.5% and 6.3% compared with C-CK. The two-year results were basically consistent.

3.1.2 Dry matter weight

Waterlogging reduced the dry matter accumulation of summer maize, while H_2O_2 priming could significantly alleviate waterlogging damages on the weight of dry matter. In 2020, compared with C-CK, waterlogging significantly decreased dry matter weight by respectively 28.7% and 23.9% on C-W and H-W respectively, and H-W was 6.7% higher than C-W. The two-year results were basically consistent (Figure 1).

3.2 Stomatal features of maize leaves

Stomatal density, stomatal length-width ratio, and stomatal shape index of summer maize increased significantly after waterlogging, while the proportion of opening stomas, stomatal length, and width was significantly decreased. H_2O_2

TABLE 2 Effects of H₂O₂ seed soaking on yield of summer maize under waterlogging stress at the seedling stage.

Year	Treatment	Ear number (ears ha ⁻¹)	Grains per ear	1000-kernel weight (g)	Yield (kg ha ⁻¹)
2020	C-CK	63125	562a	402a	14269a
	C-W	62500	469c	369b	10805c
	H-CK	62500	582a	406a	14752a
	H-W	64375	527b	372b	12505b
2021	C-CK	67500	527a	363a	12914b
	C-W	63125	437c	321c	8861d
	H-CK	67500	535a	364a	13142a
	H-W	65625	466b	349b	10682c

Values Followed by a different small letter within a column are significantly different at the 0.05 probability level. Differences between treatments were calculated within the hybrids. The same as below.

priming alleviated the effect on the stomatal performance of waterlogged summer maize (Table 3). In 2020, the stomatal density (SD) of C-W was increased by 44.3% compared with C-CK, H-W decreased by 11.0% compared with C-CK, and H-W were decreased by 36.4% compared with C-W, but there was no significant difference between H-CK and C-CK. The stomatal length-width ratio (SL/SW) of H-W were decreased by 22.9% compared with C-W. The stomatal opening ratio (POS) of H-W was increased by 137.1% compared with the C-W. The twoyear results were basically consistent. Additionally, the stomatal arrangement pattern was irregular, and stomatal density and the number of opening stomas were harmed after waterlogging stress at the V3 stage. H₂O₂ priming could significantly alleviate waterlogging damages on the stomatal arrangement pattern, density, and size of summer maize. It could be seen that the stomatal size and the degree of the stomatal opening of C-W were significantly smaller, and the open stomas were slender and flat, than those of C-CK. After priming with H₂O₂, the size and the degree of stomatal opening were significantly increased (Figure 2). The two-year results were basically consistent.

3.3 Photosynthetic characteristics

3.3.1 Leaf area index

The leaf area index (LAI) was decreased significantly after waterlogging, but H_2O_2 priming could alleviate the negative effects on LAI after waterlogging. In 2020, the LAI of H-W was increased by 9.4% compared with C-W, the C-W and H-W was decreased by 48.6% and 43.7% than C-CK. The two-year results were basically consistent (Figures 3A, B).

3.3.2 Soil and plant analyzer development value

Soil and Plant Analyzer Development (SPAD) value was decreased significantly after waterlogging, but H_2O_2 priming could significantly alleviate the effects of waterlogging on SPAD. In 2020, pretreatment with H_2O_2 significantly increased the SPAD (around 8.0%) compared with C-W. The two-year results were basically consistent (Figures 3C, D).

3.3.3 Leaf gas exchange parameters

Leaf Pn, Gs, Ci, and Tr were significantly decreased after waterlogging. In 2020, a reduction in Pn (around 51.1%), Gs

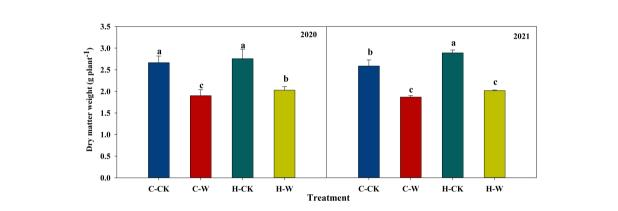



FIGURE 1

Effects of H_2O_2 priming on dry matter accumulation of summer maize under waterlogging stress at the seedling stage. *Note:* C-CK: Control treatment, C-W: Waterlogging for 6 days at the V3 stage; H-CK: H_2O_2 -priming + non-waterlogging; H-W: H_2O_2 -priming + waterlogging for 6 days at the V3 stage. The same as below.

TABLE 3 Effects of H₂O₂ priming on leaf stomatal morphology of summer maize under waterlogging stress at the seedling stage.

Year	Treatment	SD (No mm ⁻²)	SL (µm)	SW (µm)	SL/SW	SP (µm)	SA (µm)	POS (%)
2020	C-CK	28.75b	37.22b	22.74bc	1.65c	99.87c	692.40c	86.03a
	C-W	41.50a	31.21c	20.58c	1.53c	85.24d	510.17d	32.24c
	H-CK	28.20b	49.46a	23.81ab	2.08a	127.27a	968.64a	86.54a
	H-W	26.40b	48.37a	25.69a	1.88b	118.12b	892.98b	76.43b
2021	C-CK	23.20b	37.33bc	25.59ab	1.48b	105.86bc	812.32b	91.63a
	C-W	34.20a	34.25c	23.71c	1.46b	101.67c	678.32c	39.69c
	H-CK	26.40b	45.72a	26.17ab	1.75a	117.95a	934.54a	93.93a
	H-W	32.40a	39.70b	26.45a	1.50b	108.74b	825.34b	74.35b



(around 69.5%), Ci (around 14.8%), and Tr (around 46.3%) was observed in C-W treatment compared with C-CK. Pretreatment with H_2O_2 increased the Pn (around 37.5%), Gs (around 80.4%), Ci (around 12.1%), and Tr (around 46.3%) of summer maize compared with C-W. The two-year results were basically

consistent (Figure 4). The stomatal limitation (Ls) of summer maize increased significantly after waterlogging stress, and H_2O_2 priming could significantly reduce the Ls of waterlogged maize. In 2020, the stomatal limitation of H-W decreased by 15.7% compared with C-W. The two-year results were basically consistent (Figure 4).

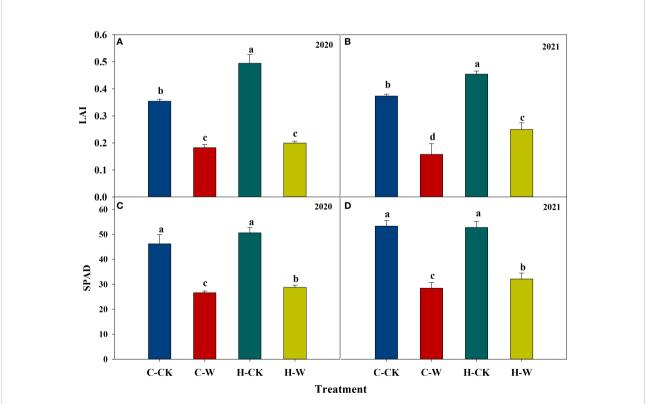
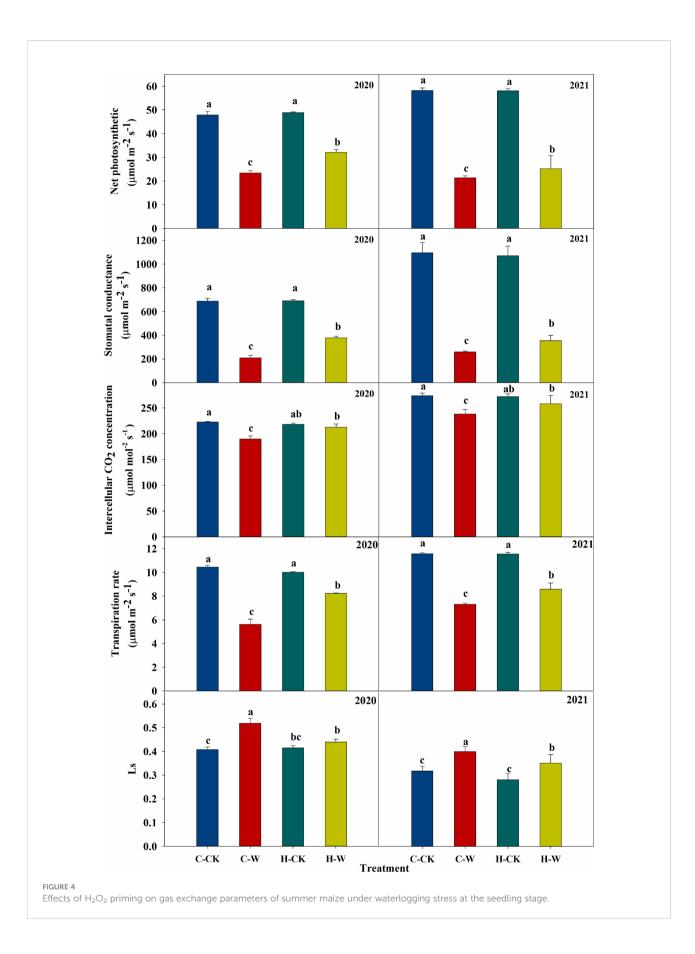


FIGURE 3

Leaf area index and Soil and plant analyzer development (SPAD) value. (A, B) Leaf area index in 2020 and 2021; (C, D) Soil and plant analyzer development (SPAD) value in 2020 and 2021.



07

3.4 Chlorophyll fluorescence parameters

3.4.1 Changes in PSII donor/acceptor sides

The shape of the Vt curve was obviously changed after waterlogging stress. As was shown in (Figure 5), the K and J step were significantly increased after waterlogging. The Wk of H-W was decreased by 14.6% compared with that of C-W. The Vj of H-W was 25.7% lower than that of C-W. The two-year results were basically consistent (Figure 5).

3.4.2 PSII biophysical parameters derived by the JIP-test equations

3.4.2.1. Phenomenological energy fluxes (per exciting cross-section - CS)

Under waterlogging stress, electron transport flux per excited CS (ETo/CSo) in maize leaves was significantly decreased, but the heat dissipation per unit area (DIo/CSo) was significantly increased. H₂O₂ priming significantly increased ETo/CSo and decreased DIo/CSo (Figure 6A). In 2020, ETo/CSo of H-W was increased by 55.3% compared with that of C-W. DIo/CSo of H-W was decreased by 37.6% compared with that of C-W. The twoyear results were basically consistent (Figure 6A). There was a decrease in trapping flux per excited CS (TRo/CSm) (blue arrow), electron transport flux per excited CS (ETo/CSm) (purple arrow), absorption flux per excited CS (ABS/CSm) (yellow arrow), but an increase in dissipated energy flux per excited CS (DIo/CSm) (red arrow) in waterlogged maize (Figures 6A, B). In 2020, ETo/CSm of H-W was increased 102.7% compared with that of C-W; DIo/CSm of H-W was decreased 18.7% compared with that of C-W. The two-year results were basically consistent (Figures 6A, B).

3.4.2.2 Specific energy fluxes (per Q_A reducing PSII reaction center – RC)

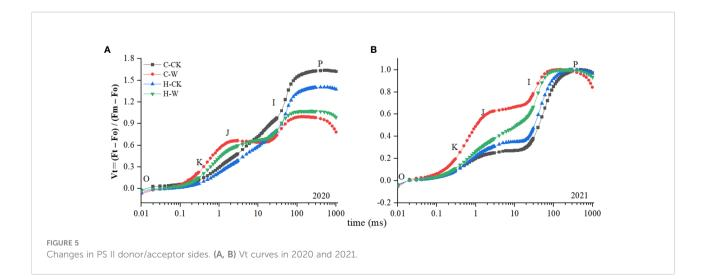
Waterlogging stress significantly reduced electron transport flux per RC (ETo/RC) and increased dissipated energy flux per RC (DIo/RC) in maize seedling leaves, while H_2O_2 priming significantly increased ETo/RC and decreased DIo/RC (Figures 6A, C). In 2020, RC/CSm of C-W and H-W were decreased by 42.6% and 15.6% compared with that of C-CK, respectively, and H-W was increased by 47.0% compared with that of C-W; ETo/RC of H-W was increased by 41.0% compared with that of C-W; DIo/RC of H-W was decreased by 43.1% compared with that of C-W (Figures 6A, C). The two-year results were basically consistent (Figures 6A, C).

3.4.2.3 Quantum yields and efficiencies/probabilities

The probability (at t = 0) that a trapped exciton moves an electron into the electron transport chain beyond Q_A^- (Ψ o), the quantum yield of electron transport (ϕ Eo), and the maximum quantum yield of primary photochemistry (ϕ Po) were decreased significantly and the quantum ratio (ϕ Do) was increased significantly after waterlogging, while H₂O₂ priming significantly increased Ψ o, ϕ Eo, ϕ Po and significantly decreased ϕ Do (Figure 6A). In 2020, ϕ Eo of H-W was increased by 89.9% compared with that of C-W; ϕ Po of H-W was increased 16.2% compared with that of C-W; ϕ Do of H-W was decreased by 23.5% compared with that of C-W (Figure 6A). In 2020, PI_{ABS} of H-W was increased by 352.8% compared with that of C-W (Figure 6A).

3.5 Correlation analysis

Correlation analysis showed that the net photosynthetic rate of summer maize was related to stomatal factors and nonstomatal factors. Pn was positively correlated with POS, Gs, and Ci. From the perspective of chlorophyll fluorescence, Pn was significantly positively correlated with φ Po, φ Eo, φ Ro, and PI_{ABS}, but negatively correlated with φ Do (Figure 7). The decrease in grain yield of waterlogged summer maize was significantly correlated with the decreases of 1000-grain weight



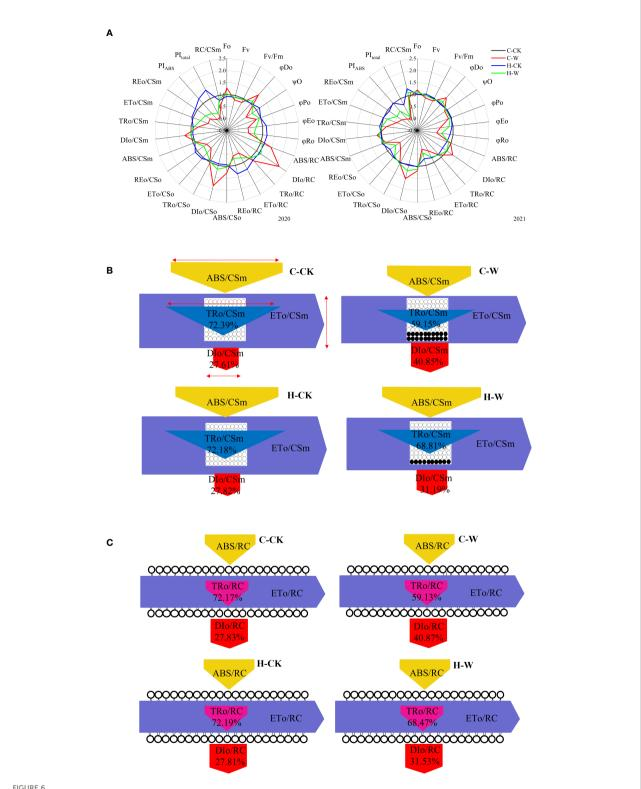


FIGURE 6

PSII biophysical parameters derived by the JIP-test equations. (A) Changes of JIP parameter radar images in 2020 and 2021. Note: The values were calculated relative to the C-CK, taken as 1, and the fluorescence parameters of other treatments were transformed into the percentage of C-CK fluorescence parameters. (B) Energy pipeline models of phenomenological fluxes (per cross-section, CSm) in 2020. The decrease in absorption (yellow), trapping (cyan), and electron transport (purple), can be seen as changes in the width of each arrow (red arrow = scale). The active reaction center is represented by a white circle, and the inactive reaction center is represented by a black circle. (C) Specific energy flux (membrane model) in 2020.

10.3389/fpls.2022.1042920

and grain number per spike. From the perspective of stomata, grain number per ear, 1000-grain weight, and yield were significantly negatively correlated with stomatal density (SD), but positively correlated with the proportion of open stomata (POS). Grain number per ear, 1000-grain weight, and yield was significantly positively correlated with Gs, Ci, Tr and Pn. From the perspective of chlorophyll fluorescence, grain number per ear, 1000-grain weight, and yield were significantly positively correlated with φ Po, φ Eo, φ Ro, and PI_{ABS}, but significantly negatively correlated with φ Do (Figure 7).

4 Discussion

4.1 The mitigation effect of H_2O_2 priming on photosynthetic characteristics of waterlogged summer maize at the seedling stage

$4.1.1 H_2O_2$ priming improved the stomatal performance improving photosynthetic characteristics

The leaves photosynthetic characteristics are closely related to the leaf structures. The stomatal conductance and photosynthetic rate were affected by the stomata, one of the important leaf structures. The stomatal conductance was positively correlated with stomatal size and negatively correlated with stomatal density (Wu et al., 2014; Haworth

et al., 2015). To better adapt to waterlogging stress, stomata would become smaller in size and larger in number which might be related to the decrease of leaf area (Xu, 1997; Yu et al., 2003; Wang et al., 2010; Jurczyk et al., 2016; Ploschuk et al., 2018; Hu et al., 2019). In this study, the stomatal length, width, and the proportion of open stomata of waterlogged summer maize leaves were markedly decreased. Additionally, the stomas of plant leaves altered from regular arrangement to random distribution in waterlogged plants, thereby enhancing the CO₂ diffusion distance from stomas to photosynthetic parts. Accordingly, Gs and Ci of C-W were considerably decreased, while Ls were significantly increased, demonstrating that the decrease of Pn was predominantly caused by stomatal limitation factors. These results suggested that waterlogging had a grave effect on stomach traits of plants which blocked the uptake of CO₂, and here impeding the photosynthesis, and reducing the dry matter accumulation eventually. It has been demonstrated that H₂O₂ priming was conducive to regulate stomatal characteristics, thus improving the gas exchange characteristics of leaves under waterlogging conditions (Castro-Duque et al., 2020). This study showed that the stomatal density of leaves reduced considerably and the stomatal size increased significantly in H₂O₂ priming/waterlogging-stress plants. Additionally, the proportion of opening stomata was significantly increased, and the stomata were arranged in H-W, thus enhancing the uptake of CO_2 . As a result, the Gs, Ci were increased by H2O2 priming, leading to a higher photosynthetic rate (Figure 8).

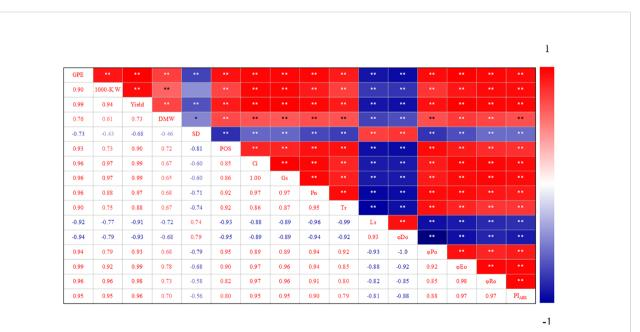
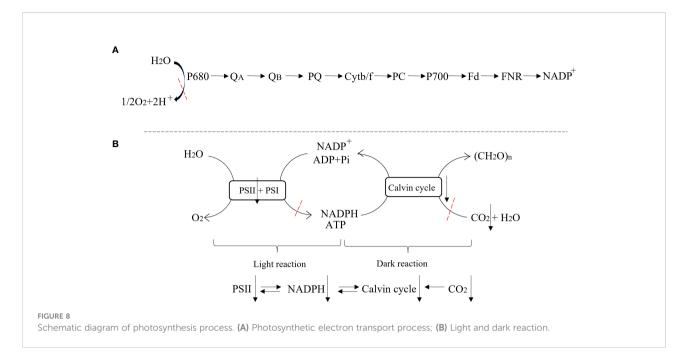


FIGURE 7

Correlation analysis of photosynthetic characteristics of soaking seeds with H_2O_2 under waterlogging stress. GPE: Grains per ear; 1000-K W: 1000-kernel weight; DMW: Dry matter weight; SD: Stomatal density; POS: Proportion of open stomata; Ci: Intercellular CO₂ concentration; Gs: Stomatal conductance; Pn: The net photosynthetic rate; Tr: Transpiration rate; Ls: Calculate the pore limit value; ϕ Do: Quantum yield of electron transport (at t = 0); ϕ Po: The maximum quantum yield of primary photochemistry (at t = 0); ϕ Eo: Quantum yield of electron transport (at t = 0); ϕ Ro: Quantum yield for reduction of end electron acceptors at the PSI acceptor side (RE) (at t = 0); PI_{ABS}: The performance index for energy conservation from exciton to the reduction of intersystem electron acceptors.



4.1.2 H_2O_2 priming improved the light capture and conversion improving photosynthetic

Chlorophyll fluorescence induction kinetics is a sensitive probe to study the absorption, transformation, transmission, and distribution of sunlight energy in plants. The changes in chlorophyll fluorescence parameters can effectively reflect the characteristics of light reaction in photosynthesis (Strasserf and Srivastava, 1994; Yang et al., 2004; Kalaji et al., 2014; Li et al., 2020). PSII reaction centers were damaged and the number of active reaction centers was decreased after waterlogging (Li et al., 2005). The PSII reaction center converted the captured light energy into excitation energy. Most of the excitation energy was used to promote carbon assimilation, and the excess excitation energy was lost in the form of heat dissipation (Zuo et al., 2019). The number of RC/CSm was decreased after waterlogging, which damaged the PSII reaction centers and the antenna pigment structure. At the same time, Ro/CSm and ETo/CSm were decreased, but the DIo/CSm was increased, thus, the utilization rate of light energy per cross area, the share of energy devoted to electron transport were reduced, and heat dissipation was increased (Li et al., 2013; Liu et al., 2016). A similar conclusion could be drawn from quantum yields. Thus, waterlogging stress by decreasing the utilization of light energy and increased heat dissipation to limit the PSII photosynthetic electron transport chain. The level of electron transport inhibition at the donor or acceptor was closely related to PSII apparent activation energies (Chen et al., 2013; Sunil et al., 2020; Xing et al., 2021). This research showed that waterlogging stress significantly enhanced the K-step of summer maize, implying that the oxygen release complex (OEC) was damaged, the existence time of strong oxidant P680⁺ was prolonged, and the

 $\rm D_1$ protein in the reaction center of PSII was destroyed by oxidation, so as to damage the photosynthetic organs and decrease the photosynthetic activity. Additionally, the J-point was also significantly raised by waterlogging stress, indicating that the electron transfer from Q_A to Q_B was also significantly impeded, and reduced Q_A was accumulated, resulting in the singlet oxygen $^1\rm O_2$ formation and biofilm lipid peroxidation being increased.

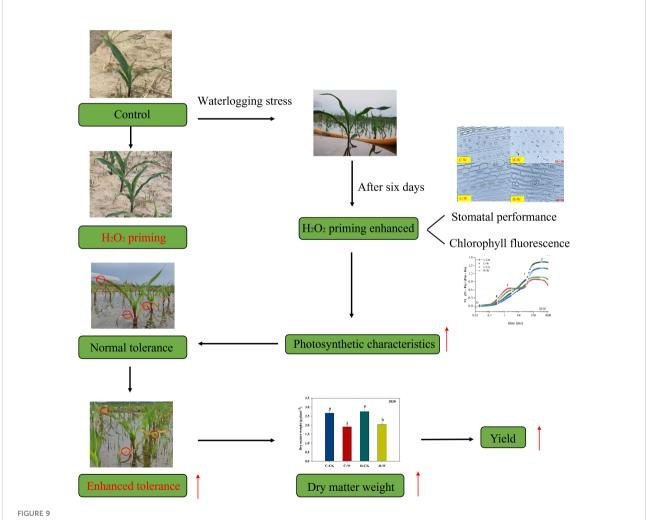
Studies have shown that exogenous H₂O₂ could be used as a signal molecule to alleviate the effects of waterlogging on plants by regulating PSII efficiency and protecting chloroplasts (Castro-Duque et al., 2020; Hasanuzzaman et al., 2020). H₂O₂ priming significantly increased the RC/CSm, indicating that H₂O₂ priming protected the PSII reaction center. At the same time, H₂O₂ priming enhanced the electron transfer at the PSII reaction center and the donor/acceptor side of maize, decreasing the waterlogging induced raise of K and J steps, which effectively promoted the photosynthetic electron transport chain, reduced the oxidant P680⁺ and ¹O₂, protected the photosystem from oxidative damages and reduced the damage of membrane lipid peroxidation. Additionally, H₂O₂ priming significantly reduced DIo/CSm, indicating that the absorption and transfer of PSII light energy were improved. Accordingly, H₂O₂ priming increased the PI_{ABS}, and the photochemical properties were improved, which alleviated the electron transport coupled photosynthetic phosphorylation process, and boosted the Calvin cycle. In summary, H2O2 priming effectively improved the capture, conversion, and transmission of light energy, protecting plants from photoinhibition and enhancing the carbon assimilation processes (Figure 8).

4.2 Yield

The decrease in grain yield was significantly associated with the decrease in 1000-grain weight and grain number ear (Ren et al., 2016). The accumulation of photosynthetic substances depends on the strength of photosynthesis, and the formation of yield was determined by the accumulation and transport of photosynthetic substances (Ren et al., 2015). The results of this study showed that waterlogging stress could significantly reduce the yield of summer maize, and its 1000-grain weight and grain number per ear were significantly affected, with grain number per ear being the most affected. Dry matter accumulation was blocked after waterlogging, resulting in insufficient assimilation for grain development, thus leading to a reduction in grain yield (Ren et al., 2014). In summary, this study showed that waterlogging stress significantly reduced photosynthetic rate through damaging stomatal performance, PSII photoinhibition, and the light capture and conversion, and the LAI and SPAD were decreased, resulting in a blockage in dry matter accumulation, and the yield was decreased finally. However, H₂O₂ priming could significantly mitigate the waterlogging damages on stomatal characteristic and photosystems, protecting chloroplasts and other photosynthetic organs from oxidative damage to increase the photosynthetic rate, and increase the biomass accumulation rate and grain yield of waterlogged summer maize (Figures 8, 9).

5 Conclusions

Waterlogging stress inhibited the light and dark response of the leaves. Waterlogging decreased Pn through stomatal limitation of CO_2 supply and reduction of PSII photochemical efficiency by limiting the donor and acceptor side of PSII and the activity of the reaction center, which would lead to the decrease



The mechanism of H_2O_2 priming could enhance the photosynthetic characteristics of summer maize. *Note:* Red circles indicated H_2O_2 priming versus flooded maize leaves, and red arrows indicated that H_2O_2 priming alleviates flooding stress.

of dry matter weight and grain yield. H_2O_2 priming could alleviate the negative effects of on waterlogged summer maize by increasing the CO₂ supply for carbon fixation, protecting PSII reaction centers, and enhancing electron transport to promote energy supply for carbon fixation. As a result, the photosynthetic capacity of waterlogged summer maize was significantly increased by H_2O_2 priming, dry matter weight and grain yield were increased eventually. In summary, H_2O_2 priming could modulate the waterlogging stress tolerance of summer maize: insights from photosynthetic.

Data availability statement

The original contributions presented in the study are included in the article/Supplementary Material. Further inquiries can be directed to the corresponding author.

Author contributions

SW: Conceptualization, Formal analysis, Investigation, Methodology, Writing – original draft.; JH: Conceptualization, Investigation, Methodology, Writing – Review and Editing; BR: Investigation, Resources, Writing – review and editing; BZ: Investigation, Resources, Writing – review and editing; PL: Investigation, Resources, Writing – review and editing; JZ: Conceptualization, Funding acquisition, Data curation, Supervision, Writing – review and editing. All authors contributed to the article and approved the submitted version.

Funding

This work was supported by the Shandong Province key research and development plan (2021LZGC014-2), National Natural Science Foundation of China (32172115), the earmarked fund for CARS (CARS-02-21) and the Shandong

References

Andrade, C. A., Souza, K. R. D., Santos, M.d. O., Silva, D. M., and Alves, J. D. (2018). Hydrogen peroxide promotes the tolerance of soybeans to waterlogging. *Sci. Hortic.* 232, 40–45. doi: 10.1016/j.scienta.2017.12.048

Ashraf, M., and Harris, P. J. C. (2013). Photosynthesis under stressful environments: An overview. *Photosynthetica* 51, 163–190. doi: 10.1007/s11099-013-0021-6

Ayano, M., Kani, T., Kojima, M., Sakakibara, H., and Ashikari, M. (2015). Gibberellin biosynthesis and signal transduction is essential for internode elongation in deepwater rice. *Plant Cell Environ.* 37, 2313–2324. doi: 10.1111/pce.12377

Berry, J. A. (1982). Environmental regulation of photosynthesis. *Photosynthesis* 263–343. doi: 10.1016/b978-0-12-294302-7.50017-3

Castro-Duque, N. E., Chavez-Arias, C. C., and Restrepo-Diaz, H. (2020). Foliar glycine betaine or hydrogen peroxide sprays ameliorate waterlogging stress in cape gooseberry. *Plants (Basel)* 9, 644. doi: 10.3390/plants9050644

Agricultural Application Technology Innovation Project (Grant numbers SD2019ZZ013).

Acknowledgments

We acknowledge the support of the State Key Laboratory of Crop Biology and College of Agronomy, Shandong Agricultural University.

Conflict of interest

The authors declare that the research was conducted in the absence of any commercial or financial relationships that could be construed as a potential conflict of interest.

Publisher's note

All claims expressed in this article are solely those of the authors and do not necessarily represent those of their affiliated organizations, or those of the publisher, the editors and the reviewers. Any product that may be evaluated in this article, or claim that may be made by its manufacturer, is not guaranteed or endorsed by the publisher.

Supplementary material

The Supplementary Material for this article can be found online at: https://www.frontiersin.org/articles/10.3389/ fpls.2022.1042920/full#supplementary-material

SUPPLEMENTARY FIGURE 1 The details of meteorological data during maize waterlogging periods.

SUPPLEMENTARY TABLE 1 Jip-test specifies the parameter term.

Chen, X. L., Li, G., Liu, P., Gao, H. Y., Dong, S. T., Wang, Z. L., et al. (2013). Effects of exogenous hormone 6-BenzylAdenine (6-BA) on photosystem II performance of maize during process of leaf senescence under different nitrogen fertilization levels. *Acta Agron. Sin.* 39, 1111–1118. doi: 10.3724/SPJ.1006.2013.01111

Gao, F. (2018). Effect of 4-PBA on the growth and yield of summer maize under flooding stress. PhD dissertation. J. Henan Agric. Univ.

Gao, Y., Guo, Y.-K., Lin, S.-H., Fang, Y.-Y., and Bai, J.-G. (2010). Hydrogen peroxide pretreatment alters the activity of antioxidant enzymes and protects chloroplast ultrastructure in heat-stressed cucumber leaves. *Sci. Hortic.* 126, 20–26. doi: 10.1016/j.scienta.2010.06.006

Gdsa, A., Pm, A., Skdpp, B., Edcm, B., Ldsl, A., Ecm, A., et al. (2020). H_2O_2 priming promotes salt tolerance in maize by protecting chloroplasts ultrastructure and primary metabolites modulation. *Plant Sci* 303, 110774. doi: 10.1016/j.plantsci.2020.110774

Gondim, F. A., Gomes-Filho, E., Lacerda, C. F., Prisco, J. T., and Marques, E. C. (2009). Pretreatment with H_2O_2 in maize seeds: Effects on germination and seedling acclimation to salt stress. *Braz. J. Plant Physiol.* 22, 103–112. doi: 10.1590/S1677-04202010000200004

Hasanuzzaman, M., Bhuyan, M., Zulfiqar, F., Raza, A., Mohsin, S. M., Mahmud, J. A., et al. (2020). Reactive oxygen species and antioxidant defense in plants under abiotic stress: Revisiting the crucial role of a universal defense regulator. *Antioxid.* (*Basel*) 9, 681. doi: 10.3390/antiox9080681

Haworth, M., Killi, D., Materassi, A., and Raschi, A. (2015). Coordination of stomatal physiological behavior and morphology with carbon dioxide determines stomatal control. *Am. J. Bot* 102, 677–688. doi: 10.3732/ajb.1400508

Hossain, M. A., Bhattacharjee, S., Armin, S. M., Qian, P., Xin, W., Li, H. Y., et al. (2015). Hydrogen peroxide priming modulates abiotic oxidative stress tolerance: insights from ROS detoxification and scavenging. *Front. Plant Sci.* 6. doi: 10.3389/fpls.2015.00420

Hu, J., Ren, B. Z., Dong, S. T., Liu, P., Zhao, B., and Zhang, J. W. (2020). Comparative proteomic analysis reveals that exogenous 6-benzyladenine (6-BA) improves the defense system activity of waterlogged summer maize. *BMC Plant Biol.* 20, 44. doi: 10.1186/s12870-020-2261-5

Hu, J., Ren, B. Z., Dong, S. T., Liu, P., Zhao, B., and Zhang, J. W. (2021). Poor development of spike differentiation triggered by lower photosynthesis and carbon partitioning reduces summer maize yield after waterlogging. *Crop J.* 10, 478–489. doi: 10.1016/j.cj.2021.08.001

Hu, X. Y., Yu, H. Y., Cui, Y. F., Fan, S. Q., Bi, Q. X., Li., Y. C., et al. (2019). Response of stomatal distribution characteristics on leaves of xanthocera sorbifolia from different provenances to water stress. *For. Res.* 32, 169–174. doi: 10.13275/j.cnki.lykxyj.2019.01.023

Jurczyk, B., Pociecha, E., Janowiak, F., Kabala, D., and Rapacz, M. (2016). Variation in waterlogging-triggered stomatal behavior contributes to changes in the cold acclimation process in prehardened lolium perenne and festuca pratensis. *Plant Physiol. Biochem.* 109, 280–292. doi: 10.1016/j.plaphy.2016.10.012

Kalaji, H. M., Oukarroum, A., Alexandrov, V., Kouzmanova, M., Brestic, M., Zivcak, M., et al. (2014). Identification of nutrient deficiency in maize and tomato plants by *in vivo* chlorophyll a fluorescence measurements. *Plant Physiol. Biochem.* 81, 16–25. doi: 10.1016/j.plaphy.2014.03.029

Kaori, S., Mai, N. H., and Motoaki, S. (2020). Advances in chemical priming to enhance abiotic stress tolerance in plants. *Plant Cell Physiol* 119. doi: 10.1093/pcp/pca119

Li, P. M., Gao, H. Y., and Strasser, R. J. (2005). Application of rapid chlorophyll fluorescence induction kinetics analysis in photosynthesis studies. *J. Plant Physiol. Mol. Biol.* 31, 8. doi: 10.3321/j.issn:1671-3877.2005.06.001

Li, X. X., Liu, B. X., Guo, Z. T., Chang, Y. X., He, L., Chen, F., et al. (2013). Effects of NaCl stress on photosynthesis characteristics and fast chlorophyll fluorescence induction dynamics of pistacia chinensis leaves. *Chin. J. Appl. Ecol.* 24, 6. doi: doi: CNKI: SUN: YYSB.0.2013-09-013

Li, F., Liu, L., Zhang, H., Wang, Q. T., Guo, L. L., Hao, L. H., et al. (2018). Effects of CO₂ concentrations on stomatal traits and gas exchange in leaves of soybean. *Acta Agron. Sin.* 44, 1212–1220. doi: 10.3724/SPJ.1006.2018.01212

Liu, Q. Q., Ma, S. B., Feng, X. H., Sun, Y., Yi, Y. J., and Liu, W. X. (2016). Effects of grafting on the fast chlorophyll fluorescence induction dynamics of pepper seedlings under temperature stress. *Acta Hortic. Sin.* 43, 885–896. doi: 10.16420/j.issn.0513-353x.2015-0970

Li, Y. T., Xu, W. W., Ren, B. Z., Zhao, B., Zhang, J. W., Liu, P., et al. (2020). High temperature reduces photosynthesis in maize leaves by damaging chloroplast ultrastructure and photosystem II. *J. Agron. Crop Sci.* 206, 548–564. doi: 10.1111/jac.12401

Munné-Bosch, S., and Alegre, L. (2013). Cross-stress tolerance and stress "memory" in plants: an integrated view. *Environ. Exp. Bot.* 94, 1–2. doi: 10.1016/ j.envexpbot.2013.02.002

Pan, B. H. (2022). The global climate will continue to deteriorate in 2021. *Ecol. Econ.* 38, 1–4.

Perez, I. B., and Brown, P. J. (2014). The role of ROS signaling in cross-tolerance: from model to crop. front. *Plant Sci.* 5. doi: 10.3389/fpls.2014.00754

Petrov, V. D., and Breusegem, F. V. (2012). Hydrogen peroxide-a central hub for information flow in plant cells. *AoB Plants* (0), pls014–pls014. doi: 10.1093/aobpla/pls014

Ploschuk, R. A., Miralles, D. J., Colmer, T. D., Ploschuk, E. L., and Striker, G. G. (2018). Waterlogging of winter crops at early and late stages: Impacts on leaf physiology, growth and yield. *Front. Plant Sci.* 9. doi: 10.3389/fpls.2018.01863

Ren, B. Z., Hu, J., Zhang, J. W., Dong, S. T., Liu, P., and Zhao, B. (2020). Effects of urea mixed with nitrapyrin on leaf photosynthetic and senescence characteristics of summer maize (Zea mays L.) waterlogged in the field. *J. Integr. Agric.* 19, 1586–1595. doi: 10.1016/S2095-3119(19)62725-5

Ren, B. Z., Zhang, J. W., Dong, S. T., Liu, P., and Zhao, B. (2016). Effects of waterlogging on leaf mesophyll cell ultrastructure and photosynthetic characteristics of summer maize. *PloS One* 11 (9), e0161424. doi: 10.1371/journal.pone.0161424

Ren, B. Z., Zhang, J. W., Dong, S. T., Liu, P., and Zhao, B. (2018). Exogenous 6benzyladenine improves antioxidative system and carbon metabolism of summer maize waterlogged in the field. *J. Agron. Crop Sci.* 204, 175–184. doi: 10.1371/ journal.pone.0161424

Ren, B. Z., Zhang, J. W., Dong, S. T., Zhao, B., and Liu, P. (2017). Effect of waterlogging at early period on canopy structure andphotosynthetic characteristics of summer maize. *Sci. Agric. Sin.* 50, 2093–2103. doi: 10.3864/j.issn.0578-1752.2017.11.015

Ren, B. Z., Zhang, J. W., Li, X., Dong, S. T., and Liu, P. (2014). Effect of waterlogging on nutrient uptake and transport of summer maize. *J. Plant Nutr. Fert.* 20, 11. doi: 10.11674/zwyf.2014.0205

Ren, B. Z., Zhu, Y. L., Li, X., Fan, X., Dong, S. T., Zhao, B., et al. (2015). Effects of waterlogging on photosynthetic characteristics of summer maize under field conditions. *Acta Agron. Sin.* 4 (1), 329–338. doi: 10.3724/SP.J.1006.2015.00329

Seng, S. S., Wang, Q., Zhang, Y. E., Li, C. H., Liu, T. X., Zhao, L. F., et al. (2012). Effects of exogenous spermidine on physiological regulatory of maize after waterlogging stress. *Acta Agron. Sin.* 38, 1042–1050. doi: 10.3724/SP.J.1006.2012.01042

Strasser, R. J. (2004). Analysis of the chlorophyll a fluorescence transient (Dordrecht: Springer). doi: 10.1007/978-1-4020-3218-9_12

Strasserf, R. J., and Srivastava, A. (1994). Polyphasic chlorophyll a fluorescence transient in plants and cyanobacteria. *Photochem. Photobiol.* 61, 32–42. doi: 10.1111/j.1751-1097.1995.tb09240.x

Sunil, B., Strasser, R. J., and Raghavendra, A. S. (2020). Targets of nitric oxide (NO) during modulation of photosystems in pea mesophyll protoplasts: studies using chlorophyll a fluorescence. *Photosynthetica* 58, 452–459. doi: 10.32615/ ps.2019.183

Tian, L. X., Li, J., Bi, W. S., Zuo, S. Y., Li, L. J., Li, W. L., et al. (2019). Effects of waterlogging stress at different growth stages on the photosynthetic characteristics and grain yield of spring maize (*Zea mays* l.) under field conditions. *Agric. Water Manage* 218, 250–258. doi: 10.1016/j.agwat.2019.03.054

Voesenek, L., and Bailey-Serres, J. (2015). Flood adaptive traits and processes: an overview. *New Phytol.* 206, 57–73. doi: 10.1111/nph.13209

Wahid, A., Perveen, M., Gelani, S., and Basra, S. M. (2007). Pretreatment of seed with H_2O_2 improves salt tolerance of wheat seedlings by alleviation of oxidative damage and expression of stress proteins. *J. Plant Physiol.* 164, 283–294. doi: 10.1016/j.jplph.2006.01.005

Wang, Y. J., Fu, Q. S., Zheng, H., Wen, C. L., Cheng., L., Zhao, B., et al. (2010). Effects of drought stress on growth, photosynthetic physiologica features and stomata characters of cucumber seedlings. *J. China Agric. Univ.* 15, 12–18.

Wu, B. J., Chow, W. S., Liu, Y. J., Shi, L., and Jiang, C. D. (2014). Effects of stomatal development on stomatal conductance and on stomatal limitation of photosynthesis in *Syringa oblata* and *Euonymus japonicus* thunb. *Plant Sci.* 229, 23–31. doi: 10.1016/j.plantsci.2014.08.009

Xing, Y. M., Wan, Y. T., Liu, Y. L., Wang, P. F., Fan, Z., Zhao, Y. X., et al. (2021). Effects of extracts from paecilomyces variotii on chlorophyll fluorescence transient in leaves of maize under waterlogging stress. *J. Irrig. Drain.* 40, 52–57. doi: 10.13522/j.cnki.ggps.2021108

Xu, D. Q. (1997). Some problems in stomatal limitation analysis of photosynthesis. *Plant Physiol. Commun.* 33, 241–244. doi: 10.13592/j.cnki.ppj.1997.04.001

Yang, X. Q., Zhang, Z. Q., Liang, Z. S., and Shan, Y. (2004). Effects of water stress on chlorophyll fluorescence parameters of different drought resistance winter wheat cultivars seedlings. *Acta Bot. Boreal. –Occident. Sin.* 24, 5. doi: 10.3321/ j.issn:1000-4025.2004.05.010

Yan, R. J., Li, F., Zhang, Q. Q., Zhang, Y. X., Wu, H. X., Hao, L. H., et al. (2021). Effects of irrigation and fertilization on the morphological traits and distribution pattern of stomata of maize leaves under straw returning. *Water Sav. Irrig.* 000, 71– 77. Available at: https://kns.cnki.net/kcms/detail/42.1420.TV.20210909.1900.008. html.

Yu, W. D. (2015). Research on the effect of waterlogging on the growth and yield of summer maize and it's temporal-spatial distribution in Huang huai hai region. PhD dissertation. *China Agric. Univ.* Beijing, China

Yu, H. Q., Wu, Z. H., Shem, X. Y., and Xu, K. Z. (2003). Changes of stomatal density, size and microstructure in maize leaves under water stress. *J. Jilin Agric. Univ.* 25, 239–242. doi: 10.13327/j.jjlau.2003.03.001

Yu, W. Z., Zhang, X. C., Hu, J., Shao, J. Y., Liu, P., Zhao, B., et al. (2021). Combined effects of shade and waterlogging on yield and photosynthetic characteristics of summer maize. *Acta Agron. Sin.* 54, 3834–3846. doi: 10.3864/j.issn.0578-1752.2021.18.004

Zhang, D. X. (1996). Effect of hydrogen peroxide on germination of rice and maize seeds. *Plant Physiol. J.* 32, 115–117. doi: 10.13592/j.cnki.ppj.1996.02.008 Zhang, X. H., Zhang, L., Ma, C., Su, M., Wang, J., Zheng, S., et al. (2022). Exogenous strigolactones alleviate the photosynthetic inhibition and oxidative damage of cucumber seedlings under salt stress. *Sci. Hortic.* 297, 110962. doi: 10.1016/j.scienta.2022.110962

Zheng, Y. P., Xu, M., Hou, R. X., Shen, R. C., Qiu, S., and Ouyang, Z. (2013). Effects of experimental warming on stomatal traits in leaves of maize (*Zea mays* l.). *Ecol. Evol.* 3, 3095–3111. doi: 10.1002/ece3.674

Zhou, W. G., Chen, F., Meng, Y. J., Chandrasekaran, U., Luo, X. F., Yang, W. Y., et al. (2020). Plant waterlogging/flooding stress responses: From seed germination to maturation. *Plant Physiol. Biochem.* 148, 228–236. doi: 10.1016/ j.plaphy.2020.01.020

Zuo, G. Q., Wang, S. Y., Feng, N. J., Wang, X. X., Mou, B. M., and Zheng, D. F. (2019). Effects of uniconazole on photosynthetic physiology and phenotype of soybean under flooding stress. *Chin. J. Ecol.* 38, 2702–2708. doi: 10.13292/j.1000-4890.201909.029