Check for updates

OPEN ACCESS

EDITED BY Mohamed E. Abdel-Latif, The Canberra Hospital. Australia

REVIEWED BY Jonathan Michael Davis, Tufts University, United States Albert Reece, University of Western Australia, Australia

*CORRESPONDENCE Jessie R. Maxwell ⊠ jrmaxwell@salud.unm.edu

RECEIVED 15 August 2023 ACCEPTED 18 September 2023 PUBLISHED 11 October 2023

CITATION

Lin A, Dent GL, Davies S, Dominguez ZM, Cioffredi L-A, McLemore GL and Maxwell JR (2023) Prenatal cannabinoid exposure: why expecting individuals should take a pregnancy pause from using cannabinoid products. Front. Pediatr. 11:1278227. doi: 10.3389/fped.2023.1278227

COPYRIGHT

© 2023 Lin, Dent, Davies, Dominguez, Cioffredi, McLemore and Maxwell. This is an open-access article distributed under the terms of the Creative Commons Attribution License (CC BY). The use, distribution or reproduction in other forums is permitted, provided the original author(s) and the copyright owner(s) are credited and that the original publication in this journal is cited, in accordance with accepted academic practice. No use, distribution or reproduction is permitted which does not comply with these terms.

Prenatal cannabinoid exposure: why expecting individuals should take a pregnancy pause from using cannabinoid products

Alexis Lin¹, Gelonia L. Dent², Suzy Davies³, Zarena M. Dominguez⁴, Leigh-Anne Cioffredi⁵, Gabrielle L. McLemore⁵ and Jessie R. Maxwell^{3,4}*

¹Gustavus Adolphus College, Saint Peter, MN, United States, ²Department of Mathematics, Medgar Evers College, CUNY, Brooklyn, NY, United States, ³Department of Neurosciences, University of New Mexico, Albuquerque, NM, United States, ⁴Department of Pediatrics, University of New Mexico, Albuquerque, NM, United States, ⁵Department of Pediatrics, University of Vermont, Burlington, VT, United States, ⁶Department of Biology, Morgan State University, Baltimore, MD, United States

Cannabinoid use in all populations is increasing as legalization across the United States continues. Concerningly, there is a lack of caution provided by medical providers to pregnant individuals as to the impact the use of cannabinoids could have on the developing fetus. Research continues in both the preclinical and clinical areas, and is severely needed, as the potency of delta-9-tetrahydrocannabinol (THC), the primary psychoactive component of cannabis, has increased dramatically since the initial studies were completed. Thus far, clinical studies raise compelling evidence for short term memory deficits, impulse control issues, and attention deficiencies following prenatal cannabinoid exposure (PCE). These changes may be mediated through epigenetic modifications that not only impact the current offspring but could carry forward to future generations. While additional studies are needed, a pregnancy pause from cannabinoid products should be strongly recommended by providers to ensure the optimal health and well-being of our future generations.

KEYWORDS

prenatal cannabinoid exposure, prenatal cannabis exposure, neurodevelopmental outcome, intrauterine exposure, prenatal marijuana exposure

Introduction

Cannabinoids and the extended endocannabinoid system (Endocannabinoidome)

The chemical nature of the *Cannabis sativa* plant (i.e., cannabis or marijuana) is complicated due to the presence of over 500 unique chemical compounds, more than 100 of which are a class of lipophilic chemicals known as phytocannabinoids or cannabinoids (CB) (1-3). Natural CB includes delta-9-tetrahydrocannabinol (THC), the primary psychoactive phytoCB (4), and cannabidiol (5) (CBD), the main non-psychoactive phytoCB in marijuana. Cannabinoids act on the G protein-coupled CB receptors, CB1R (6) and CB2R (7). Additionally, the endocannabinoid system (eCB) consists of the endogenous cannabinoids: N-arachidonoylethanolamine (anandamide; AEA) and 2-arachidonoylglycerol (2-AG), and their biosynthetic enzymes, *N*-acyl-phosphatidylethanolamine-hydrolyzing phospholipase D (NAPE-PLD) and sn-1-diacylglycerol lipases (DAGL), and their

degradative enzymes, fatty acid amide hydrolase 1 (FAAH) and monoacylglycerol lipase (MGL) (8, 9). From 1970 to 2019, for both herbal cannabis and cannabis resin, the mean concentrations of THC increased. For this same period, there was no such increase in CBD concentration in herbal cannabis or cannabis resin (10). Between 2018 and 2019, the THC:CBD mean ratios (~54:1 and ~25:1, respectively) decreased by about 54%, indicating a preference for recreational cannabis use products containing a high-THC to low-CBD ratio (3). The near-ubiquitous neuromodulatory nature of the eCB is attributable to its homeostatic role in the modulation of neurodevelopment, neuroplasticity, several physiological and cognitive processes, and its responses to endogenous and exogenous perturbations (11-13). The homeostatic function of the eCB is to maintain the internal milieu immunoregulation, mood regulation, (e.g., and thermoregulation) and bioenergetic balance (i.e., energy flow through biological systems).

Moreover, the eCB effects nervous system development and function, fertility, pregnancy, and perinatal development. In addition, several components of the eCB have been identified in the embryo, follicular fluid, ovaries, the placenta, and the uterus (14, 15). The various constituents of the eCB system have both pro-homeostatic roles in the maintenance of health and wellbeing, and anti-homeostatic roles in the genesis of several diseases such as neurodegenerative diseases, cancer, and cardiovascular disease. Therefore, it is feasible that the eCB is a prime target in developing novel cannabimimetic therapeutic agents capable of modulating this system via inhibition or disinhibition of metabolic pathways or CB receptor agonism or antagonism (16). THC is now the most used psychoactive substance in the United States, with utilization continuing to rise as Americans support the legalization of recreational use nationwide (17). Concurrently, most adults perceive that THC is harmless during pregnancy (18, 19). Thus, it is imperative that additional research is conducted to determine the risks of THC use during pregnancy.

Prevalence of cannabinoid use

Has the prevalence of cannabinoid use increased with the legalization of cannabinoids for medicinal purposes?

Cannabinoids are the most widely used, federally illegal, recreational drug in the United States. The increased prevalence of cannabis use is partly due to its ever-increasing potency, availability, social acceptance, perceived safety, and access due to extensive legalization of cannabinoids for medical and recreational use in many states and worldwide (20, 21). Coinciding with the increased prevalence of cannabis containing higher concentrations of THC, the pattern of cannabinoid use is evolving towards almost daily use as compared to previous use patterns (22). While 55 million Americans report use of cannabis in the last year, which now surpasses the number of tobacco smokers, 1 in 16 high school seniors report daily use of cannabis products (23).

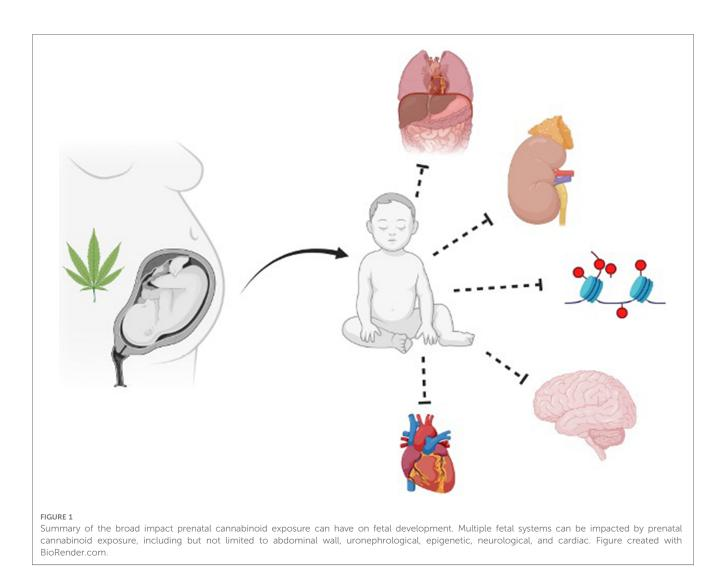
There exist several routes of exposure for cannabis including smoking the flowers and leaves, vaping concentrates, spraying a vaporized solution on the buccal mucosa, ingesting capsules, liquids, or foods, and applying topical lotions (24). The prevalence of cannabis vaping among adolescents has increased significantly, suggesting that the preference for cannabis products may be changing from smoking the dried herb to vaping cannabis oil (25, 26). Monitoring the Future is an ongoing survey funded by the National Institutes of Health that has measured drug and alcohol use since 1975. From 2017 to 2018, young adults were observed to double their past 30-day cannabis vaping use, which was among the largest 1-year increase in any substance use recorded in Monitoring the Future (27). Unfortunately, the following year showed a doubling of use for youth (27). A 2017 North Carolina Youth Tobacco Survey revealed that 1 in 10 high school students reported vaping cannabis (28). Recently, the FDA has made the public aware of reports numbering in the hundreds of vaping-associated severe lung illnesses and several deaths (29).

With the increased prevalence of vaping, there has been a corresponding increase in the vaping of new synthetic designer CB. Neocannabinoids (nCB) are the newest iteration of CB-like drugs that are intended to mimic THC but are chemical concoctions of various non-CB psychoactive stimulants that are not canonical CB receptor ligands. These chemicals can be sprayed on marijuana leaves and smoked to achieve a desired state of euphoria and are sold under a variety of names/street names that tout special effects (e.g., Black Magic, Crazy Clown, Paradise, Serenity, Spice). From 2009 to 2020, law enforcement agencies have witnessed a proliferation of hundreds of different designer nCB that are hyped and marketed as "legal" substitutes for marijuana and sold under the guise of "herbal incense" or "potpourri" (30, 31). Initially, these synthetic drugs were designed as pharmacological tools to interrogate the eCB and were anticipated to be innovative pharmacotherapeutic agents, now, these once promising nCB are highly abused for their extremely potent psychoactive properties (11, 32-34) With the proliferation of these new and potentially dangerous synthetic drugs flooding the market and the increasing quest of the user to obtain a greater "high," there exists the distinct possibility that clinicians will soon witness an explosion in the prevalence of perinatal cannabinoid use.

Prevalence of perinatal cannabinoid Use

Has the proliferation of nCB contributed to the increased prevalence of perinatal cannabinoid use?

The FDA-approved THC-based medications further cloud the issue of whether individuals should use these drugs during pregnancy. The available evidence suggests adverse consequences of cannabinoid exposure on female reproductive health, pregnancy, and altered trajectories of fetal development and



long-term health outcomes (see Figure 1) (20, 35-37). Additionally, 48%-60% of individuals continue consuming cannabinoids during pregnancy and lactation, which affects approximately 34% of all pregnancies (19, 22, 38) The selfdisclosed prevalence of cannabinoid usage during pregnancy ranges from 2% to 5% in most studies but increases to 15%-28% among young, socioeconomically challenged, urban individuals (19). However, due to the longstanding status of cannabinoids as an illicit drug, there is a dearth of well-designed unequivocal studies that assess the effects of perinatal cannabinoid exposure on fetal and placental health outcomes (22, 39). The equivocal results of many studies of perinatal cannabinoid use, the increased potency of natural and synthetic cannabis products, the increased availability of cannabinoids due to ever-increasing legalization for medical and recreational uses, and the perceived innocuousness of cannabinoids have all contributed to an increased prevalence of pregnant individuals using cannabinoid products.

During the COVID-19 pandemic, the prevalence of cannabinoid use increased among people of reproductive age, due, in part, to elevated anxiety and stress levels. Specifically, due to COVID-related stressors (e.g., loneliness-induced mental health crises, unemployment, the responsibility of homeschooling added to parental childcare, neglected prenatal care, and fear of being infected with the coronavirus), there was a significant increase in the rates of urinalysis-confirmed prenatal cannabis use among pregnant individuals in Northern California. The increased prevalence of prenatal cannabis use coincided with the dramatic increase in sale of cannabis in California at that time, as cannabis dispensaries were deemed to be essential businesses (40, 41), and identified three primary reasons why individuals use cannabinoids during pregnancy and lactation: (1) escapism or sensation seeking for pleasure, (2) management of chronic disease or amelioration of pregnancy-related symptoms, and (3) as a mechanism for coping with the vicissitudes of life. The authors concluded that the divergent reasons for preconceptional cannabinoid use and use during pregnancy and lactation highlights the participants' perceptions of the benefits and safety profile of cannabinoids and may be an effort to justify their usage as therapeutic to overcome the perceived stigma of perinatal drug use (41).

Epigenetics and exogenous cannabinoids

What effects do exogenous cannabinoids have on the developing fetus and through what mechanism are these effects potentially transmitted to subsequent generations?

The quote, "If DNA is thought of as the cells' bioinformatic 'hardware' then the epigenome can be considered its programming 'software'" (42) is apropos. Epigenetics is the study of how heritable alterations of DNA can modify gene expression and alter the phenotype without altering the nucleotide sequence (43). Epigenetic modifications play a crucial role in guaranteeing that cells commit to a specific mitotically and meiotically inheritable phenotype and maintain the stability of the genome. The epigenetic mark-induced silencing of centromeres, telomeres, and transposons ensures that the spindle microtubules correctly connect to centromeres, decreases the incidence of recombination between repetitive sequences, and prevents translocation of transposons, which can result in mutations (43). These epigenetic modifications are thought to be the ideal candidates for the molecular mechanism by which environmental stimuli can be translated into heritable alterations of the DNA or chromatin structure. That is, epigenetic modifications are how extended perinatal (i.e., from early gestational through breastfeeding 20) cannabinoid exposure could lead to lasting effects, some of which can be transmitted to successive generations.

In a review by Basavarajappa et al., several studies highlight the importance of further evaluation of CB receptor regulation by epigenetic modifications (13, 44). Di Marzo et al. eloquently describes the discovery of an expanded eCB, the endocannabinoidome (eCBome), an elaborate signaling system that participates in neuronal development and synaptic plasticity in most brain areas (13, 45-47) and is subsequently involved in the onset, progression, and symptomology of major neuropsychiatric disorders, providing a potential target for the development of novel therapeutics against these disorders [see Figure 2 (11-13)]. The eCBome is comprised of several non-eCB long-chain fatty acid amides and esters including (a) AEA and 2-AG congeners, (b) Nacyl-amino acids, (c) N-acylated dopaminergic and serotonergic neurotransmitters, and (d) primary fatty acid amides. AEA and 2-AG congeners can produce their effects by sharing AEA and 2-AG biosynthetic or degradative enzymes, and sometimes their receptors (13). The eCB and the eCBome mediate, and are clinical targets used to treat, several neurodegenerative diseases, including Alzheimer's disease, Huntington's disease, Parkinson's disease, Amyotrophic lateral sclerosis, Multiple sclerosis, Epilepsy, Glioblastoma, Stroke, and Traumatic brain injury (13).

The existence of the eCBome partially explains why some nonpsychotropic CB, which modulate several eCBome proteins, are effective for the treatment of Multiple sclerosis and Epilepsy (13). Specifically, the FDA-approved, as a safe and effective tablet

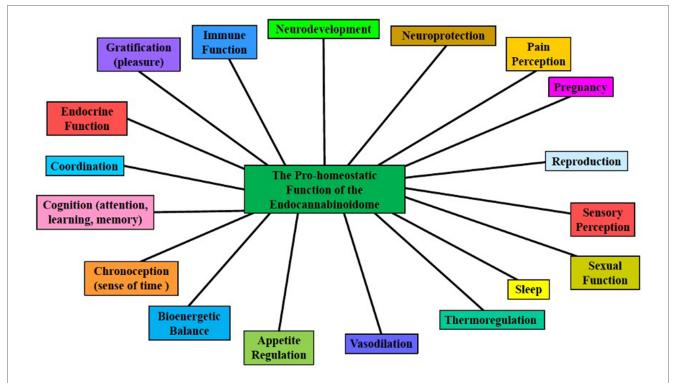
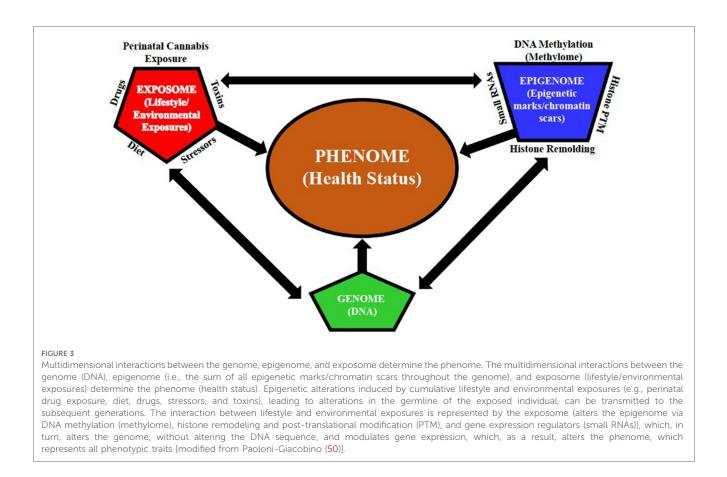


FIGURE 2

The pro-homeostatic function of the endocannabinoidome. The ubiquitous expanded endocannabinoid system (eCB, i.e., the endocannabinoidome, eCBome), which consists of many eCB-like lipid mediators, and their metabolic enzymes and molecular targets, is an overarching neuromodulatory system that plays crucial roles in neurodevelopment and neuroplasticity, in several physiological and cognitive processes, and responds to endogenous and exogenous perturbations [modified from Sun and Dey (11), Orsolini et al. (12), Di Marzo (13)].



formulation of the THC-based medication, dronabinol (Marinol[®]) is an appetite stimulant for HIV/AIDS-induced anorexia and antiemetic for chemotherapy-induced nausea and vomiting, and nabilone (Cesamet[®]) is an antiemetic and a treatment for obstructive sleep apnea. Several other THC-based medications have been FDA-approved or are currently undergoing clinical trials. In several countries outside of the United States, nabiximols (Sativex[®]), an oral spray that is available for treating Multiple Sclerosis-induced spasticity and neuropathic pain, is a combination of THC and CBD. The FDA approved Epidiolex[®], a CBD-based liquid formulation, for the treatment of Dravet Syndrome and Lennox-Gastaut Syndrome, which are two forms of rare, severe childhood epilepsy (29, 48).

The precise underlying molecular mechanisms that maintain the enduring effects of perinatal cannabis exposure remain to be fully elucidated. Evaluation of fetal brain tissue with prenatal cannabinoid exposure revealed a dose dependent decrease in dopamine receptor D2 mRNA levels in the nucleus accumbens region and has been hypothesized to contribute to adverse psychiatric outcomes following prenatal cannabinoid exposure (49). This finding was replicated in a preclinical study of rats, with the reduction of D2 mRNA levels persisting into adulthood (49). Epigenetic mechanisms are, indeed, the most logical candidates to explain protracted phenotypic alterations because the epigenome (i.e., the totality of all epigenetic marks/chromatin scars throughout the genome) can translate environmental exposures (e.g., perinatal drug exposure, diet, drugs, stressors, and toxins) into stable alterations of the genome by providing a means by which perinatal cannabis exposure can alter genes and their associated phenotypes [see Figure 3 (50)]. Lifestyle choices and environmental stressors can return the neuroepigenetic machinery, which can impact an individual's susceptibility to drugs or mental illness by exacerbating perinatal cannabinoid-induced alterations in gene expression that undergird the transition from impulsive to compulsive drug taking (i.e., addiction).

How do epigenetic modifications contribute to a maternally cannabinoid exposed individual's subsequent susceptibility to disease or mental illness?

The "thrifty phenotype" hypothesis of the etiology of noninsulin-dependent Type 2 diabetes can be applied to perinatal cannabinoid induced fetal/prenatal programming (i.e., the hypothesis that maternal cannabinoid use during fetal development plays a decisive role in determining health trajectories across the lifespan of the offspring), and this hypothesis ignited interest in the fetal origins of adult diseases, and, in 2003, the International Society for Developmental Origins of Health and Disease was founded (51). Fetal programming represents the impact of neurodevelopmental plasticity in response to lifestyle and environmental stressors during early life and the potential adverse outcomes later in life (52). Prenatal programming is regulated by fetal genetic information (i.e., the fetal genome), which is composed of both the maternal oocyte epigenome and

10.3389/fped.2023.1278227

paternal sperm epigenome both of which underwent epigenetic modifications in response to parental lifestyle/environmental factors. These epigenetic alterations can, not only, influence the health trajectory of the fetus but the phenotype of the fetus' offspring (i.e., gametic transmission) (53).

Why are preclinical studies paramount to our understanding of the effects of perinatal cannabinoid exposure in humans on neurodevelopment and fetal and adult outcomes in exposed offspring?

The use of non-human animal, specifically rodent, models in research is paramount to our elucidation of the effects of perinatal exposure on human development, behavior, and health, minimizing confounding variables, and establishing cause and effect relationships between the exposure and potential epigenetic alterations. For example, a recent study by Lee, et al. was able to demonstrate that prenatal cannabinoid exposure resulted in significantly smaller hearts size relative to body weight in a rat model with postnatal cardiac remodeling and impaired cardiac function (54). Indeed, a causal inferential modelling and space-time statistical analysis showed a strong bivariate relationship of prenatal cannabinoid exposure and cardiac anomalies (55), thus stressing the need for continued investigations into the etiology of altered development. Preclinical animal studies allow the interrogation of the molecular consequences of long-term cannabinoid use (i.e., epigenetic alterations) that could potentially perpetuate abnormal gene expression and the associated behavioral consequences (56-59) Given that over 50% of all pregnancies in the United States are unintentional (i.e., potential exposure of both parents to cannabinoids 60) it is important to highlight the main consequences of perinatal cannabinoid smoking in such a profound manner that it will make an indelible mark on the psyches of women and men of reproductive age, especially, members of historically marginalized and urban populations, whose communities are being inundated with high potency, easily available natural and synthetic cannabis products, so that those who are contemplating having a baby will not dare use cannabinoids before conception, during and after pregnancy and lactation, or during their child's adolescence. With this goal in mind, we will focus on prenatal cannabinoid exposure by summarizing in chronological order the preclinical studies on the effects of PCE in rats and mice [see Supplementary Table S1 (61, 62)]. For the sake of brevity and because of the detailed nature of the table, we will not recap the experiments included in the table herein.

Contributions of clinical studies: what have they revealed about prenatal cannabinoid exposure?

Human studies of cannabinoid exposure during pregnancy that were performed in the 1980's, when prevalence of use and THC potency were lower, partially support disturbances in fetal neurodevelopment, increased risks of stillbirth, increased incidence of fetal growth restriction, and long-term adverse neurodevelopmental outcomes (35). Additionally, retrospective studies that control for confounding variables (e.g., polysubstance use, inadequate sample size, unhealthy lifestyle) are scarce and, thus, yield contradictory results, as many of these studies rely solely on uncorroborated patient self-report, which increases recall bias, precluding a definitive causal relationship between negative developmental outcomes and perinatal cannabinoid use (19, 22, 63). Unlike the standardization of distinct types of alcohol pours by volume, there is no such standardization for cannabinoid potency because different strains of marijuana plants and the route of administration vary in potency. Currently, there is no dependable method to accurately quantify in biological samples the amount of cannabinoid used. Therefore, it should be a global imperative to develop and validate reliable analytical methods for cannabinoid screening (22, 64).

To date, there have been six longitudinal studies that investigate the developmental correlates of prenatal cannabis exposure (PCE). These include the Ottawa Prenatal Prospective Study (OPPS), Maternal Health Practices and Child Development Study (MHPCD), Generation R study (GenR), Adolescent Brain Cognitive Development Study (ABCD), Lifestyle and Early Achievement in Families study (LEAF) and the Norwegian Mother and Child Cohort Study (MoBa). In addition to these single cohort studies, the Environmental Influences on Child Health Outcomes (ECHO) program contains data on PCE. The study characteristics, enrollment criteria and outcome measurements of these longitudinal cohort studies should inform their findings given the everchanging landscape of cannabis use, potency, and social acceptability.

Epidemiological studies using sophisticated space-time and causal inferential statistical analyses have revealed multiple concerning associations, including higher congenital anomalies (65, 66) such as neurological anomalies (67), body wall anomalies (68), and uronephrological congenital anomalies (69). Specifically, the defects include severe microcephaly, craniosynostosis, microphthalmos, anencephalus, hydrocephalus, neural tube defects, omphalocele, diaphragmatic hernia, gastroschisis, bilateral renal agenesis, multicystic renal disease, hydronephrosis, and congenital posterior urethral valves (67–69). Additionally, rates of autism in the United States appear to be associated with PCE, which persists after controlling for other major covariates (70), although large studies are needed to confirm this relationship.

Together these analyses and longitudinal studies have demonstrated associations between PCE and congenital anomalies as well as negative neurocognitive outcomes in children from infancy to late adolescence. The most replicated associations are deficits in short term memory, impulse control, and attention deficiencies. A summary of clinical studies is presented in **Table 1**. For the sake of brevity and because of the detailed nature of the table, we will not recap the studies included in the table herein.

The Ottawa prospective pregnancy study (OPPS)

Conducted in Ottawa, Canada the OPPS enrolled 698 pregnant individuals between 1978 and 1982 (71). Individuals were recruited

Frontiers in Pediatrics	Frontiers	in	Pediatrics
-------------------------	-----------	----	------------

Optional Optional Data Data Derivational Derivat					
D Intant 513 Fer segnitizant feature of account fraction Interfactor 1 R Fer segnitizant feature of account feature of regrammer on the seq formant feature (fractor fractor) feature feature feature formant feature (fractor) fractors fract	study/trial name	Age range	Participants	Results	References
Induct 235 Evequency of Shall for Genational Age (SGA) less than 10th percentile was higher with canabluoid use 1 Reference 140 Head effortuniferone were stabilistic for the synamization lase; if the middle distribution is p-12 year oid children (p= cost) and area presents to non-news offit in the noise substances 3 Reference 140 Head effortuniferone were stabilistic for the synamization lase; if the noise stabilistic lase; if the noise of the noise stabilistic lase; if the noise of t	МНРСD	Infant	519	 Few significant effects of cannabinoid use during pregnancy on birth weight, head or chest circumference, gestational age, or growth retardation Small significant negative effect during first two months of pregnancy on birth length resulting in shorter infants, but no reduced birth weight Small significant positive effect during the third trimester on birth weight 	
Bith-entry addrescence Had circumference were smallest for beary cannabinoid user, internation (P, 600); 1-4 years according statistically input event (P, 600); 1-4 years according anticidability in the Vint bear of Significant (P, 600); 1-4 years according the for the Vint bear of Significant (P, 600); 1-4 years according to beary cannabinoid users were significantly lighter than male at 12 months of significant that the other 2 groups that a fact, for the Adnet on the proper but at age (<i>V</i> = 001) 4.07 Centational exposure to cannabinoid users were significantly lighter than male at 12 months of significantly significantly more weight than the other groups (<i>V</i> < 0.05)	LEAF	Infant	325	 Frequency of Small for Gestational Age (SGA) less than 10th percentile was higher with cannabinoid use (35%) than other substances Frequency of SGA less than 5th percentile was higher with cannabinoid use (30%) than other substances 	
ation 18 months 4.077 Cestational exposure to camabinoids is associated with behavioral problems in early childhood but only in 4 Exposure to camabinoids led to increased aggressive behavior and attention problems 4.077 (girls) Exposure to camabinoids led to increased aggressive behaviors. But it was not statistically significant Exposure to camabinoids led to increased aggressive behaviors. But it was not statistically significant 5 6 Camabinoid exposure led to increased aggressive behaviors. But it was not statistically significant 5 7 Camabinoid exposure led to increased scores on attention problems scale of the CBCL in girls, but not in boys 5 8 Girls bunn from CEC had an increased risk of developing aggressive behaviors. But it was not statistically significant 5 9 S-48 months 134 5 5 5 9 S-months 134 5 5 5 9 S-months 134 5 5 5 <t< td=""><td>SddC</td><td>Birth—early adolescence</td><td>140</td><td> Head circumference were smallest for heavy cannabinoid user, intermediate for mild/moderate users, and largest for non-users with this trend being statistically significant in 9–12-year-old children (<i>p</i> < 0.05) 1–4 years: average weight and height, but not PI, greater for the children born to heavy cannabinoid users than the other 2 groups, but differences not significant Birth of infants to heavy cannabinoid users were lightest of 3 groups, but at age 1 were the heaviest with significantly more weight than the children in heavy cannabinoid users were significantly ighter than males at 12 months of age (<i>p</i> < 0.01) </td><td></td></t<>	SddC	Birth—early adolescence	140	 Head circumference were smallest for heavy cannabinoid user, intermediate for mild/moderate users, and largest for non-users with this trend being statistically significant in 9–12-year-old children (<i>p</i> < 0.05) 1–4 years: average weight and height, but not PI, greater for the children born to heavy cannabinoid users than the other 2 groups, but differences not significant Birth of infants to heavy cannabinoid users were lightest of 3 groups, but at age 1 were the heaviest with significantly more weight than the children in heavy cannabinoid users were significantly ighter than males at 12 months of age (<i>p</i> < 0.01) 	
36-48 months 134 3 - months: Moderate group had better motor skills than heavy and little use groups 5 36-48 months 36-months: Motor scores higher for moderate group compared to the heavy or little use groups 5 36-months: Motor scores lower in heavy group than other two groups 5 5 36-months: Heavy group had lower mean scores on discriminating variable from non-users and moderate group 5 37 9 8 8 39 9 9 9 30 3 years 655 1 Association with lower efficiency and maintenance, more awake time, and a higher number of arousals which 6. 31 years 655 1 Association with lower efficiency and maintenance, more awake time, and a higher number of arousals which 6. 37 years 655 1 Association with lower efficiency and maintenance, more awake time, and a higher number of arousals which 6. 37 years 655 1 Association with lower efficiency and maintenance, more awake time, and a higher number of arousals which 6. 35 years 655 1 Association with lower efficiency and maintenance, more awake time, and a higher number of arousals which 6. 35 years 63 15 64 15	Generation R	18 months (girls)	4,077	 Gestational exposure to cannabinoids is associated with behavioral problems in early childhood but only in girls and only in the area of increased aggressive behavior and attention problems Exposure to cannabinoids led to increased accres on the aggressive behavior scale of the CBCL in girls, but not in boys Paternal cannabinoid use was not associated with aggressive behavior in either boys or girls of the Significant Girls bom from PCE had an increased risk of developing aggressive behaviors, but it was not statistically significant Cannabinoid exposure led to increased scores on attention problems scale of the CBCL in girls, but not in boys Girls had an increased risk of developing attention problems scale of the CBCL in girls, but not in boys Girls had an increased risk of developing attention problems scale of the CBCL in girls, but not in boys No association found between PCE in girls or boys and anxious or depressive symptoms 	
2D 3 years 655 • Association with lower efficiency and maintenance, more awake time, and a higher number of arousals which indicate early subtle differences in brain development 6. indicate early subtle differences in brain development • Effects of PCE on composite score, and the short-term memory and verbal reasoning subscales of the Stanford Binet Intelligence Scale 6. 3.5 years 6.3 • 15 dassified as PCE, but only 2 self-reported cannabinoid use indicating a large portion would have been misclassified 7. 3.5 years 6.3 • 15 dassified as PCE, but only 2 self-reported cannabinoid use indicating a large portion would have been misclassified 7. • Categivers reported on children's EF and problem behaviors • Children with have been symptoms, and externalizing roblems, withdrawal symptoms, and externalizing roblems, including aggressive behaviors 7. • Children with hand without PCE did not differ in terms of executive functioning • Children with PCE score significantly worse on Bayley puzzle task; 31% less likely to be able to complete the task	SddC	36-48 months	134	 36-months: Moderate group had better motor skills than heavy and little use groups 36-months: Motor scores higher for moderate group compared to the heavy or little use groups 36 months: Quantitative scores lower in heavy group than other two groups 48-months: Heavy group had lower mean scores on discriminating variable from non-users and moderate group 48 months: Heavy group had poorer memory skills then moderate or little use groups 	
 3.5 years 63 1. 15 dassified as PCE, but only 2 self-reported cannabinoid use indicating a large portion would have been 7. misclassified Caregivers reported on children's EF and problem behaviors Caregivers reported on children's EF and problem behaviors Children with prenatal cannabinoid exposure (PCE) had more sleep-related problems, withdrawal symptoms, and externalizing problems, including aggressive behaviors and oppositional defiant behaviors Children with PCE score significantly worse on Bayley puzzle task; 31% less likely to be able to complete the task. 	МНРСD	3 years	655	 Association with lower efficiency and maintenance, more awake time, and a higher number of arousals which indicate early subtle differences in brain development Effects of PCE on composite score, and the short-term memory and verbal reasoning subscales of the Stanford Binet Intelligence Scale Relation between PCE and abstract/visual reasoning in a cohort of poly-substance users 	
	LEAF	3.5 years	63	 15 classified as PCE, but only 2 self-reported cannabinoid use indicating a large portion would have been misclassified Caregivers reported on children's EF and problem behaviors Children with prenatal cannabinoid exposure (PCE) had more sleep-related problems, withdrawal symptoms, and externalizing problems, including aggressive behaviors and oppositional defiant behaviors Children with and without PCE did not differ in terms of executive functioning Children with PCE score significantly worse on Bayley puzzle task; 31% less likely to be able to complete the task 	

Frontiers in Pediatrics

Study/trial name	Age range	Participants Results	Results	References
			 Children with PCE who engaged with the doll during the Bobo task displayed significantly more aggressive behaviors towards the doll such as fisted hits to the face 	
SddO	72 months (6- year-old)	126	 Increased omission errors in the vigilance task, possibly reflecting a deficit in sustained attention Total correct on vigilance task was negatively correlated with cannabinoids Number of omissions on vigilance task and Impulsive/Hyperactive scale were positively correlated Change in correct classification rates for the three cannabinoid groups were 72.3% to 71.7% Examination of the day and vigilance scores across successive temporal blocks revealed no statistically significant differential variation across cannabinoid groups Total correct and omissions scores of the vigilance task, a nonsignificant between groups effect and nonsignificant interaction appear to contribute substantively to the discriminant function Number of errors increased between the first and last block by 13% with children in the heavy category compared to 3–4% in moderate and light categories 	8. Fried PA, Watkinson B, Gray R, 1992
MHPCD	6 years	809	 Second-trimester cannabinoid use predicted more commission errors (impulsive responding) and fewer omission errors (measure of inattentiveness) Commission errors had no significant effects on prenatal alcohol, cocaine, or tobacco exposure for any trimester in comparison to cannabinoid exposure Errors of commission significantly predicted by composite score of the Stanford-Binet, gender, and presence of a male in the household 	9. Leech SL, Richardson GA, Goldschmidt L, Day NL 1998
MHPCD	6 years	648	 Significant nonlinear relation between cannabinoid exposure and child intelligence First-trimester heavy users lead to lower verbal reasoning scores on the Stanford-Binet Intelligence Scale Second-trimester heavy users predicted deficits in composite, short-term memory, and quantitative scores Third-trimester heavy users were negatively associated with quantitative score Significant predictors included maternal IQ, home environment, and social support No significant differences on abstract/visual reasoning 	10. Goldschmidt L, Richardson GA, Willford J, Day NL 2008
Generation R	7–10 years	5,903	 Maternal cannabinoid use before and during pregnancy resulted in offspring showing externalizing problems, but not internalizing Paternal cannabinoid use resulted in offspring showing externalizing problems but not internalizing problems Prenatal cannabinoid exposure is associated with behavioral problems, but not emotional problems 	11. El Marroun et al. (74)
ABCD	9-10 years	11,489	 655 participants prenatally exposed to cannabinoids Cannabinoid exposure only before and after maternal knowledge of pregnancy were associated with greater offspring psychopathology characteristics (PLEs and internalizing externalizing attention, thought and, social problems, leep problems, and body mass index as well as lower cognition and gray matter volume (SGMV) [all false discovery rate (FDR)-corrected <i>p</i> < 0.03] Exposure after knowledge of pregnancy including confounding covariates resulted in greater PLEs and externalizing, attention, thought, and social problems, including confounding covariates resulted in greater PLEs and externalizing, attention, thought, and social problems (FDR-corrected <i>p</i> < 0.04) Exposure after knowledge of pregnancy including confounding covariates resulted in greater PLEs and externalizing, attention, thought, and social problems (FDR-corrected <i>p</i> < 0.02) Exposure only prior to knowledge of pregnancy did not differ from no exposure (FDR-corrected <i>p</i> > 0.70) Prenatal cannabinoid exposure and correlated factors result in a greater risk for psychopathology during middle childhood 	12. Paul SE, Hatoum AS, Fine JD, Johnson EC, Hansen I, Karcher NR, Moreau AL, Bondy E, Qu Y, Carter EB, Rogers CE, Agrawal A, Barch DM, Bogdan R 2020
ABCD	9-10 years	11,489	 224 participants were prenatally exposed to cannabinoid after knowledge of pregnancy PCE had statistically significant increased attention problem scores compared to the control Only significant fixed effect variable was parental psychopathology with increasing ASR total problem scores being associated with higher attention scores CBCL Externalizing symptoms and total problems were significantly higher in participants with PCE compared to controls 	13. Cioffredi at al. (75)

Study/trial name	Age range	Participants	Results	References
			 CBCL Social problems were not significantly different No significant differences in any neurocognitive tasks No significant differences in BOLD signal activation patterns 	
OPPS	9-12 years	131	 Strongest negative associations were observed from the Category test, the WISC Block Design and Information, and the total number of responses on the Gordon Delay task. None remained statistically significant after controlling covariates Significant relationship found between maternal cannabinoid use and variables associated with aspects of executive function (<i>p</i> < 0.01) First discriminant: 72% of the total discriminatory variance and was used to distinguish cannabinoid users from the control group Main discriminant: 9.29, infrequent/moderate: 0.68, and heavy. 0.71 Main discriminating measures were Category test: 0.49, Gordon Delay total number of responses: 0.34, WISC-Block Design: -0.30, WISC-Picture Completion: -0.30, Gordon Delay total number of 2.29, where cannabinoid users scored more poorly than the control Only the mother's age at the time of pregnancy was associated with discriminant scores 	14. Fried et al. (76)
MHPCD	10 years	636	 Prenatal cannabinoid use is significantly related to increased hyperactivity, impulsivity, and inattention symptoms as measured by Swanson, Noland, and Pelham (SNAP), increased delinquency as measured by Child Behavior Checklist (CBCL), and increased delinquency and externalizing problems as measured by Teacher's Report Form (TRF) First-trimester cannabinoid use remained significant for predicting the attention scale of the SNAP after ontolling for other risk factors (<i>p</i> < 001). Third-trimester cannabinoid use remained significantly associated with higher scores on hyperactivity (<i>p</i> < 0001). attention (<i>p</i> < 001), and impulsivity (<i>p</i> < 0.01) Second-trimester cannabinoid use was associated with fewer internalizing behavior problems on CBCL and remained significant for 0.001). Children prenatally exposed to heavy cannabinoid use were at relative risk for scoring above the cutoff score on the CBCL delinquency subscale was 2.4 times that of a child not exposed (<i>p</i> < 0.01) 	15. Goldschmidt et al. (77)
OPPS	13-16 years	152	 13 years impulsivity scores were statistically significantly different across the two smoking groups of nonsmokers and smokers (P < 0.05) Both attention components labeled as encode/retain and short form of the WISC-III were associated with maternal smoking (p < 0.001) Impulsivity factor also related to prenatal smoking Maternal cannabinoid use associated with factor scores reflecting less consistent reaction time over blocks and more omissions 	16. Fried and Watkinson (78)
SddO	13-16 years	145	 Significant association between Abstract Design latency and the cannabinoid groups with the subjects born to heavier users displayed slower response times Performance on Peabody Spelling negatively associated with maternal cannabinoid use 	17. Fried et al. (77)
MHPCD	16 years	47	 Behavioral and fMRI data revealed no associations between PCE and task accuracy, speed of processing, or activation in key brain regions that are associated with attention networks Subtle differences in brain function associated with PCE were not detected 	18. Willford JA, Singhabahu D, Herat A, Richardson GA 2018
MHPCD	14 years	829	 46% of adolescents smoked a cigarette, 35% drank alcohol and 30% tried cannabinoids Adolescents with PCE did less well on coding, block design, and maze tests on the WISC-II 	19. Day NL, Leech SL, Goldschmidt L 2012

09

from prenatal clinics at the major hospitals in Ottawa, and those with prenatal use of cannabinoids, alcohol, and tobacco were included as well as individuals with no prenatal use (79). The average age of pregnant individuals at enrollment was 29 years, mean family income comparable to the mean family income in the Ottawa metropolitan area, and only 4% had less than a high school education while 70% had more than a high school education (80). Prenatal drug exposures were measured by participant report at each of these interview time points including alcohol, cannabis, and tobacco. Cannabis was measured in marijuana "joints" per week and categorized into non-users, light users (≤ 1 joint per week or those exposed to second-hand cannabis smoke), moderate users (2–5 joints per week), and heavy users (>5 joints per week).

After the infants were born and initial studies completed, a subset of the original cohort was selected for follow up. This included 140 individuals who used cannabis during pregnancy, or individuals who were heavy users of alcohol or nicotine during pregnancy. Additionally, 50 individuals who reported no use were randomly selected to serve as controls (72). Follow up of this cohort spans 22 years since infants were born. Executive functioning deficits, including difficulty with impulsivity and attention, have been noted through adolescence (76, 78). Although the young adult imaging studies are much smaller in size, the follow up cohort established after birth maintained 80%–83% retention through mid-adolescence (78, 81).

The maternal health practices and child development project (MHPCD)

In 1982, the faculty at the Magee-Women's Hospital in Pittsburg, Pennsylvania began enrolling pregnant individuals in the MHPCD. Potential participants, at least four months into their pregnancy, were randomly selected from outpatient obstetric clinics. All individuals who reported cannabis use as more than two joints a month during their first trimester were chosen for continued follow up, and an equal number of participants who reported less use were randomly selected from the remaining subjects. They completed follow up intervals assessing drug use in their 3rd trimester and birth hospitalization (82). Unlike the OPPS cohort, the MHPCD cohort had a more diverse population of participants with lower average age (22 years) and income (69% less than \$5,000 per year) (83).

Alcohol, cannabis, and tobacco exposures were assessed with questionnaires administered prospectively throughout pregnancy. Cannabis quantity was measured in marijuana joints per day, and like OPPS, the use of hashish was considered to count as more cannabis than marijuana and was multiplied by three to "convert" to joints. After the birth assessment, children in the MHPCD cohort were followed up at multiple time points. At 10 years of age, PCE was significantly related to abnormal executive functioning with increased hyperactivity, impulsivity, and inattention symptoms in children with exposure (77). At 22 years of age, most of the original cohort (69%, 524 individuals) was retained for continued assessment (84).

Generation R (GenR) study

The GenR study is a population-based prospective cohort study based in Rotterdam, Netherlands. Pregnant individuals and their partners residing in Rotterdam with delivery dates between April 2002 and January 2006 were eligible for participation. A total of 9,778 pregnant individuals were enrolled, and 1,232 participants were enrolled in the subgroup who would participate in more detailed assessments of health and development during the preschool years of the children. This cohort includes participants whose average maternal age at enrollment was 30.5 years (older than those previously mentioned), and a less diverse population with most participants being Dutch or other European ancestry and having at least secondary school education (89%) (85).

Cannabis exposure was measured via participant report during the first trimester with a question asking about cannabis use in the past 3 months (to capture before pregnancy) and had answers "No," "Yes until I knew I was pregnant" and "Yes I still use." Additionally, THC metabolites were evaluated in the third trimester using urine testing (74). Unlike OPPS and MHPCD, GenR was not specifically aimed to assess the impact of prenatal drug exposures, but rather to describe normal and abnormal growth and development as well as identify environmental, biological, and social factors, which influence growth and development. In addition to questionnaire and objective assessments this study included biospecimens such as maternal and child blood and urine (85). Interestingly, a sex effect has been noted thus far at age 18 months, with girls having behavioral issues not observed in boys (86) after controlling for parental education, national origin, and parental psychopathology.

The lifestyle and early achievement in families (LEAF) study

With an ambidirectional study design, the LEAF study adds prospective developmental follow up to an existing cohort study at the Ohio State University in Columbus, Ohio. The initial study enrolled participants while they were pregnant in 2010 and continues to enroll at the time of this publication. Initial inclusion criteria for pregnant participants include age 16-50 years, English speaking, and intent to delivery at the Ohio State Medical Center (87). The prenatal protocol includes a question about cannabinoid use during pregnancy. Medical records from the delivery hospitalization, including drug screen results, were obtained at the conclusion of the initial cohort study. Subsequently, a study sample was obtained from those who agreed to be contacted after the original study concluded, and whose children would be old enough for follow-up (71% of the original cohort). This resulted in a cohort of 361 children who were born between 2010 and 2016. Within this follow up cohort, the mean age during pregnancy was 26 years, 31% of the cohort had less than a high school education while 38% had at least some education after high school. The majority (63%) of the sample was African American (87).

Measurement of prenatal cannabis exposure in this cohort is multifaceted. Participants were considered cannabis exposed if there was prenatal self-report of cannabis use, if it was noted in the obstetric medical record, or if any of the urine samples collected during pregnancy had THC concentrations >15 ng/ml (87). There are 117 participants who meet these criteria for prenatal cannabis use. At 3.5 years of age, the PCE children had more sleep-related problems, aggressive behaviors, and oppositional defiant behaviors (73) after controlling for child race, child sex, prenatal tobacco exposure, maternal/caregiver marital status, household income, and maternal/caregiver executive functioning.

The Norwegian mother and child cohort study (MoBa)

Perhaps the largest pregnancy cohort study evaluating prenatal cannabinoid exposure is the Norwegian Mother and Child Cohort Study (MoBa) in which 114,000 children from Norway have been followed for up to 13 years of age, beginning at birth. Enrollment was open to all pregnant individuals in Norway between July 1999 and December 2008. A total of 41% of pregnant Norwegians agreed to be part of the study. Retention through pregnancy was maintained at 95% of those enrolled and fell to 77% by 18-month assessments (88). The data includes biosamples (whole blood, plasma, and urine) collected from pregnant individuals and their partners during pregnancy as well as the pregnant individual and their child at delivery (89). Of the total sample, 9,312 pregnant individuals reported lifetime cannabinoid use resulting in 10,373 pregnancies. However, in only 272 pregnancies had participants used cannabinoids during pregnancy. Cannabinoid use in this large study was self-reported and included only hashish, as it is historically the only form of cannabinoids used in Norway (90).

Adolescent brain child development study (ABCD)

ABCD represents the largest cohort study on child brain development in the United States to date. Baseline assessments began in 2016 when children were 9-10 years old and is planned to have continued assessments for 10 years (91). The study consists of 11,880 children and includes multiple batteries of assessments spanning health and behavior, including mental health, neurodevelopment and cognition, daily activities, exposures, substance use, and neuroimaging (92). Participants were recruited from 21 sites across the country with the goal of mirroring the demographics of the United States. Prenatal exposures, including cannabinoids, were assessed at time of enrollment, and generally categorized into use before knowledge of pregnancy and after. Caregivers were asked 2 questions: "Before you (or the biological mother)" and "Once you (or the biological mother) knew you were (she was) pregnant were you (was she) using any of the following?" The list that followed included tobacco, alcohol, marijuana, other illicit drugs as well as prescription drugs. Possible answers included, "yes," "no," and "don't know." Duration and trimester of use was not collected. For those who reported use, daily frequency was collected by parent or caregiver retrospective report. For children with PCE at 9–10 years of age, significant increases in attention problems were noted (75).

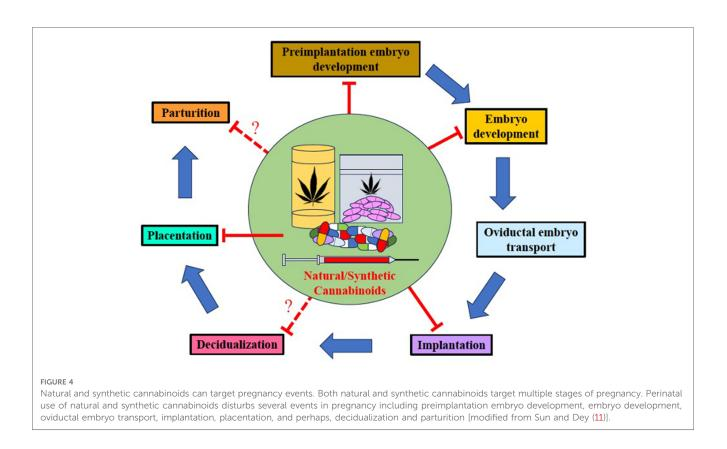
Environmental influences on child health outcomes (ECHO) program

The Environmental Influences on Child Health Outcomes (ECHO) Program is focused on observational research, with support for individual cohort science but more importantly brings separate cohorts together into one large cohort consisting of children, mothers, and fathers (93). The children are followed long-term with data from over 105,000 participants and over 64,000 children as of April 2023 (93). This organization consists of 44 sites across the United States and Puerto Rico (94). Exposure during pregnancy is generally confirmed via self-report. There is an opportunity to use study samples such as urine and measure metabolites to confirm exposure (95). With an abundance of data that continues to be collected, findings from this observational collaboration are regularly being published.

Why should clinicians preemptively caution individuals of child-bearing age to take a pregnant pause from using cannabinoids during their pregnancies?

Since many pregnant individuals opt to use natural or synthetic CB during the perinatal period to alleviate pregnancy-related symptoms, pre-existing maladies, stress, and for its euphoric effects (41), clinicians should caution individuals of child-bearing age of the following: (1) In rats, THC and the primary metabolite, 11-OH-THC, readily cross the blood-brain-barrier to exert significant effects on the brain (96); (2) THC crosses the maternofetal placental barrier in humans and other mammals (11, 97, 98) to bind with CB1R and affect fetal growth and development; (3) In humans, rats, and mice, canonical and non-CB receptors/channels are expressed early in placental tissues (15); (4) The eCB is present and fully functional in early fetal development (99) and exists ubiquitously in the brain from the early embryonic stage through the postnatal stage, playing a prohomeostatic role in early embryonic and prenatal neurodevelopment (13); (5) In humans, inhaled cannabinoids can be transferred into breast milk (100); (6) Several components of the eCB have been identified in the rat embryo, follicular fluid, ovaries, the placenta, and the uterus (14, 15); and (7) In mice, synthetic cannabinoids can target multiple sites and stages of pregnancy [See Figure 4 (11)]. Therefore, it is reasonable for clinicians to hypothesize that perinatal cannabinoid exposure could potentially have detrimental consequences on fetal neurodevelopment and outcomes.

Although the effects of cannabinoids on human fetal neurodevelopment remain to be unequivocally elucidated, some studies suggest that prenatal cannabinoid exposure may be linked to subsequent deficits in attention, learning and memory, critical thinking skills, and behavioral issues in exposed offspring (see



Supplementary Table S1). These potential deleterious effects of cannabinoid use during pregnancy on offspring neurodevelopmental outcomes and cognition, which initially may be subtle or undetectable for years after parturition (i.e., the first hit) and manifest only after the second hit (e.g., maternal stressor, and postnatal and caregiver exposures) (35).

Summary and future directions

There are many problems with the existing human studies on perinatal cannabinoid exposure. Many of these studies were conducted over 40 years ago when cannabinoid potency was less, and its prevalence was lower. Several studies are contradictory and limited in breadth, contain experimental design flaws, or are fraught with confounding variables. For instance, retrospective studies, dependent on unreliable study participant self-disclosure (i.e., increased recall bias), were without quantitative urine or meconium assays to accurately assess exposure. Participants' lifestyle choices, which introduced concurrent disease states or polysubstance use, confounded many studies. Lastly in studies with low statistical power (overestimates of effect size and low reproducibility of results) and no standardized outcome measures (101, 102), the conditions preclude the determination of a cannabinoid-specific causal effect.

Given the absence of cause-and-effect evidence of perinatal cannabinoid exposure-induced detrimental fetal neurodevelopment consequences and outcomes, the authors suggest that pregnant individuals practice a cautious approach by taking a pregnant pause from using cannabinoid products (35). Additionally, pregnant individuals or those contemplating pregnancy should cease using cannabinoids for medicinal purposes when an alternative therapy with better pregnancy-specific safety data exists (19).

Author note

Through consulting with a University of New Mexico Health Sciences Librarian (Alexis Ellsworth-Kopkowski) searches were run through PubMed, Web of Science, and Google Scholar. The PubMed search was completed on May 23, 2023, utilizing the keywords: prenatal cannabis exposure and outcomes. These results were filtered to English with the publication years of 2017–2023. The Web of Science search was completed on June 16, 2023, utilizing the keywords: prenatal cannabis exposure and outcomes and human. These results were filtered to English with the publication years of 2017–2023. The Google Scholar search was completed on June 16, 2023, and was deduplicated against the PubMed and Web of Science citations. The keywords prenatal cannabis exposure and outcomes were utilized. These results were filtered to 2019–2023.

Author contributions

AL: Writing – original draft, Writing – review & editing. GD: Writing – original draft, Writing – review & editing. SD: Writing – original draft, Writing – review & editing. ZD: Writing – original draft, Writing – review & editing. LC: Conceptualization, Writing – original draft, Writing – review & editing. GM: Conceptualization, Writing – original draft, Writing – review & editing. JM: Conceptualization, Writing – original draft, Writing – review & editing.

Funding

The author(s) declare that no financial support was received for the research, authorship, and/or publication of this article.

Conflict of interest

The authors declare that the research was conducted in the absence of any commercial or financial relationships that could be construed as a potential conflict of interest.

References

1. ElSohly MA, Mehmedic Z, Foster S, Gon C, Chandra S, Church JC. Changes in Cannabis potency over the last 2 decades (1995–2014): analysis of current data in the United States. *Biol Psychiatry*. (2016) 79(7):613–9. doi: 10.1016/j.biopsych.2016.01.004

2. ElSohly MA, Radwan MM, Gul W, Chandra S, Galal A. Phytochemistry of Cannabis sativa L. Prog Chem Org Nat Prod. (2017) 103:1-36. doi: 10.1007/978-3-319-45541-9_1

3. ElSohly MA, Chandra S, Radwan M, Majumdar CG, Church JC. A comprehensive review of Cannabis potency in the United States in the last decade. *Biol Psychiatry Cogn Neurosci Neuroimaging*. (2021) 6(6):603–6. doi: 10.1016/j.bpsc.2020.12.016

4. Grotenhermen F. Pharmacokinetics and pharmacodynamics of cannabinoids. *Clin Pharmacokinet.* (2003) 42(4):327-60. doi: 10.2165/00003088-200342040-00003

5. Pertwee RG. The diverse CB1 and CB2 receptor pharmacology of three plant cannabinoids: delta9-tetrahydrocannabinol, cannabidiol and delta9-tetrahydrocannabivarin. *Br J Pharmacol.* (2008) 153(2):199–215. doi: 10.1038/sj.bjp. 0707442

6. Matsuda LA, Lolait SJ, Brownstein MJ, Young AC, Bonner TI. Structure of a cannabinoid receptor and functional expression of the cloned cDNA. *Nature*. (1990) 346(6284):561-4. doi: 10.1038/346561a0

7. Munro S, Thomas KL, Abu-Shaar M. Molecular characterization of a peripheral receptor for cannabinoids. *Nature*. (1993) 365(6441):61–5. doi: 10.1038/365061a0

8. Mechoulam R, Hanus LO, Pertwee R, Howlett AC. Early phytocannabinoid chemistry to endocannabinoids and beyond. *Nat Rev Neurosci.* (2014) 15 (11):757-64. doi: 10.1038/nrn3811

9. Hu SS, Mackie K. Distribution of the endocannabinoid system in the central nervous system. *Handb Exp Pharmacol.* (2015) 231:59–93. doi: 10.1007/978-3-319-20825-1_3

10. Freeman TP, Craft S, Wilson J, Stylianou S, ElSohly M, Di Forti M, et al. Changes in delta-9-tetrahydrocannabinol (THC) and cannabidiol (CBD) concentrations in cannabis over time: systematic review and meta-analysis. *Addiction*. (2021) 116 (5):1000–10. doi: 10.1111/add.15253

11. Sun X, Dey SK. Synthetic cannabinoids and potential reproductive consequences. *Life Sci.* (2014) 97(1):72–7. doi: 10.1016/j.lfs.2013.06.018

12. Orsolini L, Papanti D, Corkery J, De Luca MA, Cadoni C, Di Chiara G, et al. Is there a teratogenicity risk associated with Cannabis and synthetic Cannabimimetics' ('Spice') intake? *CNS Neurol Disord Drug Targets.* (2017) 16(5):585–91. doi: 10. 2174/1871527316666170413101257

13. Di Marzo V. The endocannabinoidome as a substrate for noneuphoric phytocannabinoid action and gut microbiome dysfunction in neuropsychiatric disorders. *Dialogues Clin Neurosci.* (2020) 22(3):259–69. doi: 10.31887/DCNS.2020.22.3/vdimarzo

14. Martinez-Pena AA, Perono GA, Gritis SA, Sharma R, Selvakumar S, Walker OS, et al. The impact of early life exposure to Cannabis: the role of the endocannabinoid system. *Int J Mol Sci.* (2021) 22(16):1–22. doi: 10.3390/ijms22168576

15. Rokeby ACE, Natale BV, Natale DRC. Cannabinoids and the placenta: receptors, signaling and outcomes. *Placenta*. (2023) 135:51-61. doi: 10.1016/j. placenta.2023.03.002

16. Lowe H, Toyang N, Steele B, Bryant J, Ngwa W. The endocannabinoid system: a potential target for the treatment of various diseases. *Int J Mol Sci.* (2021) 22(17):1–42. doi: 10.3390/ijms22179472

Publisher's note

All claims expressed in this article are solely those of the authors and do not necessarily represent those of their affiliated organizations, or those of the publisher, the editors and the reviewers. Any product that may be evaluated in this article, or claim that may be made by its manufacturer, is not guaranteed or endorsed by the publisher.

Supplementary material

The Supplementary Material for this article can be found online at: https://www.frontiersin.org/articles/10.3389/fped.2023. 1278227/full#supplementary-material

17. Hasin DS, Borodovsky J, Shmulewitz D, Walsh C, Livne O, Struble CA, et al. Use of highly-potent cannabis concentrate products: more common in U.S. States with recreational or medical cannabis laws. *Drug Alcohol Depend*. (2021) 229(Pt B):109159. doi: 10.1016/j.drugalcdep.2021.109159

18. Ko JY, Farr SL, Tong VT, Creanga AA, Callaghan WM. Prevalence and patterns of marijuana use among pregnant and nonpregnant women of reproductive age. *Am J Obstet Gynecol.* (2015) 213(2):201.e1–201.e10. doi: 10. 1016/j.ajog.2015.03.021

19. Opinion AC. Marijuana Use During Pregnancy and Lactation The American College of Obstetricians and Gynecologists 2017;130(Number 722) (ACOG Committee Opinion)).

20. Scheyer AF, Melis M, Trezza V, Manzoni OJJ. Consequences of perinatal Cannabis exposure. *Trends Neurosci.* (2019) 42(12):871–84. doi: 10.1016/j.tins.2019. 08.010

21. UNODC. World Drug Report 2022. United Nations publication (2022). Available at: www.unodc.org/unodc/en/data-and-analysis/world-drug-report-2022.html

22. Thompson R, DeJong K, Lo J. Marijuana use in pregnancy: a review. Obstet Gynecol Surv. (2019) 74(7):415–28. doi: 10.1097/OGX.000000000000685

23. Statistics NCfDA. Marijuana Addiction: Rates & Usage Statistics (2023). Available at: https://drugabusestatistics.org/marijuana-addiction/

24. Grant KS, Conover E, Chambers CD. Update on the developmental consequences of cannabis use during pregnancy and lactation. *Birth Defects Res.* (2020) 112(15):1126-38. doi: 10.1002/bdr2.1766

25. Tai H, Swartz MD, Marsden D, Perry CL. The future of substance abuse now: relationships among adolescent use of vaping devices, marijuana, and synthetic cannabinoids. *Subst Use Misuse*. (2021) 56(2):192–204. doi: 10.1080/10826084.2020. 1849305

26. Lim CCW, Sun T, Leung J, Chung JYC, Gartner C, Connor J, et al. Prevalence of adolescent Cannabis vaping: a systematic review and meta-analysis of US and Canadian studies. *JAMA Pediatr.* (2022) 176(1):42–51. doi: 10.1001/jamapediatrics. 2021.4102

27. Schulenberg JE PM, Johnston LD, O'Malley PM, Bachman JG, Miech RA. Monitoring the future national survey results on drug use, 1975–2020: Volume II, college students and adults ages 19–60. (2021). Available at: http://monitoringthefuture.org/ pubs.html#monographs

28. Kowitt SD, Osman A, Meernik C, Zarkin GA, Ranney LM, Martin J, et al. Vaping cannabis among adolescents: prevalence and associations with tobacco use from a cross-sectional study in the USA. *BMJ Open.* (2019) 9(6):e028535. doi: 10. 1136/bmjopen-2018-028535

29. NIDA. Marijuana and hallucinogen use among young adults reached all timehigh in 2021. National Institute on Drug Abuse 2022. Available at: https://nida.nih. gov/news-events/news-releases/2022/08/marijuana-and-hallucinogen-use-among-youngadults-reached-all-time-high-in-2021

30. Heinbockel T, Csoka AB. Epigenetic effects of drugs of abuse. Int J Environ Res Public Health. (2018) 15(10). doi: 10.3390/ijerph15102098

31. NIDA. Marijuana and hallucinogen use among young adults reached all timehigh in 2021. (2022). p. 1–7. Available at: https://nida.nih.gov/news-events/newsreleases/2022/08/marijuana-and-hallucinogen-use-among-young-adults-reached-alltime-high-in-2021 32. Seely KA, Prather PL, James LP, Moran JH. Marijuana-based drugs: innovative therapeutics or designer drugs of abuse? *Mol Interv.* (2011) 11(1):36–51. doi: 10.1124/mi.11.1.6

33. Psychoyos D, Vinod KY. Marijuana, spice 'herbal high', and early neural development: implications for rescheduling and legalization. *Drug Test Anal.* (2013) 5(1):27–45. doi: 10.1002/dta.1390

34. Kemp AM, Clark MS, Dobbs T, Galli R, Sherman J, Cox R. Top 10 facts you need to know about synthetic cannabinoids: not so nice spice. *Am J Med.* (2016) 129(3):240–4.e1. doi: 10.1016/j.amjmed.2015.10.008

35. McLemore GL, Richardson KA. Data from three prospective longitudinal human cohorts of prenatal marijuana exposure and offspring outcomes from the fetal period through young adulthood. *Data Brief.* (2016) 9:753–7. doi: 10.1016/j.dib.2016.10.005

36. Navarrete F, Garcia-Gutierrez MS, Gasparyan A, Austrich-Olivares A, Femenia T, Manzanares J. Cannabis use in pregnant and breastfeeding women: behavioral and neurobiological consequences. *Front Psychiatry*. (2020) 11:586447. doi: 10.3389/fpsyt. 2020.586447

37. Corsi DJ, Murphy MSQ, Cook J. The effects of Cannabis on female reproductive health across the life course. *Cannabis Cannabinoid Res.* (2021) 6(4):275–87. doi: 10. 1089/can.2020.0065

38. Administration SAaMHS. Key substance use and mental health indicators in the United States: results from the 2017 national survey on drug use and health (HHS Publication No. SMA 18-5068, NSDUH Series H-53). (2018). Available at: https://www.samhsa.gov/data/

39. Scheyer AF, Borsoi M, Pelissier-Alicot AL, Manzoni OJJ. Maternal exposure to the cannabinoid agonist WIN 55,12,2 during lactation induces lasting behavioral and synaptic alterations in the rat adult offspring of both sexes. *eNeuro.* (2020) 7(5):1–11. doi: 10.1523/ENEURO.0144-20.2020

40. Young-Wolff KC, Ray GT, Alexeeff SE, Adams SR, Does MB, Ansley D, et al. Rates of prenatal cannabis use among pregnant women before and during the COVID-19 pandemic. *JAMA*. (2021) 326(17):1745–7. doi: 10.1001/jama.2021.16328

41. Vanstone M, Taneja S, Popoola A, Panday J, Greyson D, Lennox R, et al. Reasons for cannabis use during pregnancy and lactation: a qualitative study. *CMAJ.* (2021) 193(50):E1906-14. doi: 10.1503/cmaj.211236

42. Reece AS, Hulse GK. Impacts of cannabinoid epigenetics on human development: reflections on murphy et al. 'cannabinoid exposure and altered DNA methylation in rat and human sperm' epigenetics 2018; 13: 1208-1221. *Epigenetics.* (2019) 14(11):1041-56. doi: 10.1080/15592294.2019.1633868

43. Dupont C, Armant DR, Brenner CA. Epigenetics: definition, mechanisms and clinical perspective. *Semin Reprod Med.* (2009) 27(5):351–7. doi: 10.1055/s-0029-1237423

44. Basavarajappa BS, Subbanna S. Molecular insights into epigenetics and cannabinoid receptors. *Biomolecules*. (2022) 12(11):1–20. doi: 10.3390/biom12111560

45. Gaffuri AL, Ladarre D, Lenkei Z. Type-1 cannabinoid receptor signaling in neuronal development. *Pharmacology*. (2012) 90(1–2):19–39. doi: 10.1159/000339075

46. Manduca A, Campolongo P, Trezza V. Cannabinoid modulation of motherinfant interaction: is it just about milk? *Rev Neurosci.* (2012) 23(5-6):707-22. doi: 10.1515/revneuro-2012-0074

47. Lu HC, Mackie K. An introduction to the endogenous cannabinoid system. *Biol Psychiatry.* (2016) 79(7):516–25. doi: 10.1016/j.biopsych.2015.07.028

48. (SAMHSA) SAaMHSA. Preventing the use of marijuana: focus on women and pregnancy. SAMHSA Publication No PEP19-PL-Guide-2 2019(Substance Abuse and Mental Health Services Administration)).

49. DiNieri JA, Wang X, Szutorisz H, Spano SM, Kaur J, Casaccia P, et al. Maternal cannabis use alters ventral striatal dopamine D2 gene regulation in the offspring. *Biol Psychiatry*. (2011) 70(8):763–9. doi: 10.1016/j.biopsych.2011.06.027

50. Paoloni-Giacobino A. Post genomic decade-the epigenome and exposome challenges. *Swiss Med Wkly.* (2011) 141:w13321. doi: 10.4414/smw.2011.13321

51. Hales CN, Barker DJ. Type 2 (non-insulin-dependent) diabetes mellitus: the thrifty phenotype hypothesis. 1992. *Int J Epidemiol.* (2013) 42(5):1215–22. doi: 10. 1093/ije/dyt133

52. Gicquel C, El-Osta A, Le Bouc Y. Epigenetic regulation and fetal programming. Best Pract Res Clin Endocrinol Metab. (2008) 22(1):1-16. doi: 10.1016/j.beem.2007.07.009

53. Donkin I, Barres R. Sperm epigenetics and influence of environmental factors. *Mol Metab.* (2018) 14:1–11. doi: 10.1016/j.molmet.2018.02.006

54. Lee K, Laviolette SR, Hardy DB. Exposure to Delta9-tetrahydrocannabinol during rat pregnancy leads to impaired cardiac dysfunction in postnatal life. *Pediatr Res.* (2021) 90(3):532–9. doi: 10.1038/s41390-021-01511-9

55. Reece AS, Hulse GK. European Epidemiological patterns of cannabis- and substance-related congenital cardiovascular anomalies: geospatiotemporal and causal inferential study. *Environ Epigenet*. (2022) 8(1):dvac015. doi: 10.1093/eep/dvac015

56. Szutorisz H, DiNieri JA, Sweet E, Egervari G, Michaelides M, Carter JM, et al. Parental THC exposure leads to compulsive heroin-seeking and altered striatal synaptic plasticity in the subsequent generation. *Neuropsychopharmacology.* (2014) 39(6):1315–23. doi: 10.1038/npp.2013.352

57. Szutorisz H, Egervari G, Sperry J, Carter JM, Hurd YL. Cross-generational THC exposure alters the developmental sensitivity of ventral and dorsal striatal gene expression in male and female offspring. *Neurotoxicol Teratol.* (2016) 58:107–14. doi: 10.1016/j.ntt.2016.05.005

58. Szutorisz H, Hurd YL. Epigenetic effects of cannabis exposure. *Biol Psychiatry*. (2016) 79(7):586–94. doi: 10.1016/j.biopsych.2015.09.014

59. Szutorisz H, Hurd YL. High times for cannabis: epigenetic imprint and its legacy on brain and behavior. *Neurosci Biobehav Rev.* (2018) 85:93–101. doi: 10.1016/j. neubiorev.2017.05.011

60. Schrott R, Murphy SK. Cannabis use and the sperm epigenome: a budding concern? *Environ Epigenet.* (2020) 6(1):dvaa002. doi: 10.1093/eep/dvaa002

61. Campolongo P, Trezza V, Ratano P, Palmery M, Cuomo V. Developmental consequences of perinatal cannabis exposure: behavioral and neuroendocrine effects in adult rodents. *Psychopharmacology (Berl).* (2011) 214(1):5–15. doi: 10.1007/s00213-010-1892-x

62. Mulligan MK, Hamre KM. Influence of prenatal cannabinoid exposure on early development and beyond. *Adv Drug Alcohol Res* (2023) 3:1–24. (Review) (In English). doi: 10.3389/adar.2023.10981

63. Metz TD, Stickrath EH. Marijuana use in pregnancy and lactation: a review of the evidence. *Am J Obstet Gynecol.* (2015) 213(6):761-78. doi: 10.1016/j.ajog.2015. 05.025

64. Antunes M, Barroso M, Gallardo E. Analysis of cannabinoids in biological specimens: an update. *Int J Environ Res Public Health.* (2023) 20(3):1–36. doi: 10. 3390/ijerph20032312

65. Reece AS, Hulse GK. Patterns of cannabis- and substance-related congenital general anomalies in Europe: a geospatiotemporal and causal inferential study. *Pediatr Rep.* (2023) 15(1):69–118. doi: 10.3390/pediatric15010009

66. Reece AS, Hulse GK. Geotemporospatial and causal inference epidemiological analysis of US survey and overview of cannabis, cannabidiol and cannabinoid genotoxicity in relation to congenital anomalies 2001–2015. *BMC Pediatr.* (2022) 22 (1):47. doi: 10.1186/s12887-021-02996-3

67. Reece AS, Hulse GK. European Epidemiological patterns of cannabis- and substance-related congenital neurological anomalies: geospatiotemporal and causal inferential study. *Int J Environ Res Public Health*. (2022) 20(1):1–35. doi: 10.3390/ijerph20010441

68. Reece AS, Hulse GK. European epidemiological patterns of cannabis- and substance-related body wall congenital anomalies: geospatiotemporal and causal inferential study. *Int J Environ Res Public Health*. (2022) 19(15):1–38. doi: 10.3390/ ijerph19159027

69. Reece AS, Hulse GK. Epidemiological patterns of cannabis- and substancerelated congenital uronephrological anomalies in Europe: geospatiotemporal and causal inferential study. *Int J Environ Res Public Health.* (2022) 19(21):1–61. doi: 10.3390/ijerph192113769

70. Reece AS, Hulse GK. Impact of converging sociocultural and substance-related trends on US autism rates: combined geospatiotemporal and causal inferential analysis. *Eur Arch Psychiatry Clin Neurosci.* (2023) 273(3):699–717. doi: 10.1007/s00406-022-01446-0

71. Fried PA, Watkinson B, Gray R. Growth from birth to early adolescence in offspring prenatally exposed to cigarettes and marijuana. *Neurotoxicol Teratol.* (1999) 21(5):513–25. doi: 10.1016/s0892-0362(99)00009-4

72. Fried PA, Watkinson B. 36- and 48-month neurobehavioral follow-up of children prenatally exposed to marijuana, cigarettes, and alcohol. *J Dev Behav Pediatr* (1990) 11 (2):49–58. Available at: https://www.ncbi.nlm.nih.gov/pubmed/2324288 doi: 10.1097/00004703-199004000-00003

73. Murnan AW, Keim SA, Yeates KO, Boone KM, Sheppard KW, Klebanoff MA. Behavioral and cognitive differences in early childhood related to prenatal marijuana exposure. *J Appl Dev Psychol.* (2021) 77:1–26. doi: 10.1016/j.appdev. 2021.101348

74. El Marroun H, Bolhuis K, Franken IHA, Jaddoe VWV, Hillegers MH, Lahey BB, et al. Preconception and prenatal cannabis use and the risk of behavioural and emotional problems in the offspring; a multi-informant prospective longitudinal study. *Int J Epidemiol.* (2019) 48(1):287–96. doi: 10.1093/ije/dyy186

75. Cioffredi LA, Anderson H, Loso H, East J, Nguyen P, Garavan H, et al. Prenatal cannabis exposure predicts attention problems, without changes on fMRI in adolescents. *Neurotoxicol Teratol.* (2022) 91:107089. doi: 10.1016/j.ntt.2022.107089

76. Fried PA, Watkinson B, Siegel LS. Reading And language in 9- to 12-year olds prenatally exposed to cigarettes and marijuana. *Neurotoxicol Teratol.* (1997) 19 (3):171–83. doi: 10.1016/s0892-0362(97)00015-9

77. Goldschmidt L, Day NL, Richardson GA. Effects of prenatal marijuana exposure on child behavior problems at age 10. *Neurotoxicol Teratol.* (2000) 22(3):325–36. doi: 10.1016/s0892-0362(00)00066-0

78. Fried PA, Watkinson B. Differential effects on facets of attention in adolescents prenatally exposed to cigarettes and marihuana. *Neurotoxicol Teratol.* (2001) 23 (5):421–30. doi: 10.1016/s0892-0362(01)00160-x

79. Fried PA. The Ottawa prenatal prospective study (OPPS): methodological issues and findings–it's easy to throw the baby out with the bath water. *Life Sci.* (1995) 56 (23–24):2159–68. doi: 10.1016/0024-3205(95)00203-i

80. Fried PA, Innes KS, Barnes MV. Soft drug use prior to and during pregnancy: a comparison of samples over a four-year period. *Drug Alcohol Depend.* (1984) 13 (2):161–76. doi: 10.1016/0376-8716(84)90056-5

81. Fried PA, Watkinson B, Gray R. Differential effects on cognitive functioning in 13- to 16-year-olds prenatally exposed to cigarettes and marihuana. *Neurotoxicol Teratol.* (2003) 25(4):427–36. doi: 10.1016/s0892-0362(03)00029-1

82. Day N, Sambamoorthi U, Taylor P, Richardson G, Robles N, Jhon Y, et al. Prenatal marijuana use and neonatal outcome. *Neurotoxicol Teratol.* (1991) 13 (3):329–34. doi: 10.1016/0892-0362(91)90079-c

83. US Department of Commerce Bureau of the Census. General social and economic characteristics United States summary. (1983).

84. Willford JA, Goldschmidt L, De Genna NM, Day NL, Richardson GA. A longitudinal study of the impact of marijuana on adult memory function: prenatal, adolescent, and young adult exposures. *Neurotoxicol Teratol.* (2021) 84:106958. doi: 10.1016/j.ntt.2021.106958

85. Kooijman MN, Kruithof CJ, van Duijn CM, Duijts L, Franco OH, van IJzendoorn MH, et al. The generation R study: design and cohort update 2017. *Eur J Epidemiol.* (2016) 31(12):1243–64. doi: 10.1007/s10654-016-0224-9

86. El Marroun H, Tiemeier H, Jaddoe VW, Hofman A, Verhulst FC, van den Brink W, et al. Agreement between maternal cannabis use during pregnancy according to self-report and urinalysis in a population-based cohort: the generation R study. *Eur Addict Res.* (2011) 17(1):37–43. doi: 10.1159/000320550

87. Klebanoff MA, Fried P, Yeates KO, Rausch J, Wilkins DG, Blei H, et al. Lifestyle and early achievement in families (LEAF) study: design of an ambidirectional cohort study of prenatal marijuana exposure and child development and behaviour. *Paediatr Perinat Epidemiol.* (2020) 34(6):744–56. doi: 10.1111/ppe.12693

88. Magnus P, Irgens LM, Haug K, Nystad W, Skjaerven R, Stoltenberg C. Cohort profile: the Norwegian mother and child cohort study (MoBa). *Int J Epidemiol.* (2006) 35(5):1146–50. (In eng). doi: 10.1093/ije/dyl170

89. Carlsen HK, Steingrimsson S, Sigurdsson MI, Sigfusson S, Magnusson A. Cohort profile update: the Norwegian mother and child cohort study (MoBa). *Int J Epidemiol.* (2016) 45(2):382–8. (In eng). doi: 10.1093/ije/dyw029

90. Gabrhelik R, Mahic M, Lund IO, Bramness J, Selmer R, Skovlund E, et al. Cannabis use during pregnancy and risk of adverse birth outcomes: a

longitudinal cohort study. Eur Addict Res. (2021) 27(2):131-41. doi: 10.1159/ 000510821

91. Potter AS, Dube SL, Barrios LC, Bookheimer S, Espinoza A, Feldstein Ewing SW, et al. Measurement of gender and sexuality in the adolescent brain cognitive development (ABCD) study. *Dev Cogn Neurosci.* (2022) 53:101057. (In eng). doi: 10.1016/j.dcn.2022.101057

92. Jernigan TL, Brown SA. Introduction. Dev Cogn Neurosci. (2018) 32:1-3. (In eng). doi: 10.1016/j.dcn.2018.02.002

93. About the ECHO Program. (2023). Available at: https://www.nih.gov/echo/ about-echo-program

94. https://echochildren.org/what-is-echo/

95. Moore BF, Salmons KA, Hoyt AT, Swenson KS, Bates EA, Sauder KA, et al. Associations between prenatal and postnatal exposure to Cannabis with cognition and behavior at age 5 years: the healthy start study. *Int J Environ Res Public Health.* (2023) 20(6):1–15. doi: 10.3390/ijerph20064880

96. Schou J, Prockop LD, Dahlstrom G, Rohde C. Penetration of delta-9tetrahydrocannabinol and 11-OH-delta-9-tetrahydrocannabinol through the bloodbrain barrier. *Acta Pharmacol Toxicol (Copenh.* (1977) 41(1):33–8. doi: 10.1111/j. 1600-0773.1977.tb02120.x

97. Behnke M, Eyler FD. The consequences of prenatal substance use for the developing fetus, newborn, and young child. Int J Addict. (1993) 28(13):1341-91. doi: 10.3109/10826089309062191

98. Dong C, Chen J, Harrington A, Vinod KY, Hegde ML, Hegde VL. Cannabinoid exposure during pregnancy and its impact on immune function. *Cell Mol Life Sci.* (2019) 76(4):729–43. doi: 10.1007/s00018-018-2955-0

99. de Fonseca F R, Ramos JA, Bonnin A, Fernandez-Ruiz JJ. Presence of cannabinoid binding sites in the brain from early postnatal ages. *Neuroreport*. (1993) 4(2):135–8. doi: 10.1097/00001756-199302000-00005

100. Baker T, Datta P, Rewers-Felkins K, Thompson H, Kallem RR, Hale TW. Transfer of inhaled cannabis into human breast milk. *Obstet Gynecol.* (2018) 131 (5):783–8. doi: 10.1097/AOG.00000000002575

101. Button KS, Ioannidis JP, Mokrysz C, Nosek BA, Flint J, Robinson ES, et al. Power failure: why small sample size undermines the reliability of neuroscience. *Nat Rev Neurosci.* (2013) 14(5):365–76. doi: 10.1038/nrn3475

102. Ryan SA, Ammerman SD, O'Connor ME. Committee on substance USE, prevention, section on B. Marijuana use during pregnancy and breastfeeding: implications for neonatal and childhood outcomes. *Pediatrics*. (2018) 142(3):1–15. doi: 10.1542/peds.2018-1889