Check for updates

OPEN ACCESS

EDITED BY Ellen Wald, University of Wisconsin-Madison, United States REVIEWED BY

Gregory DeMuri,

University of Wisconsin-Madison, United States Janet Englund,

Seattle Children's Hospital, United States

*CORRESPONDENCE Xiang Ma Imaxiang0176@163.com Zhongtao Gai Imagaizhongtao@sina.com

[†]These authors have contributed equally to this work

RECEIVED 26 April 2023 ACCEPTED 25 July 2023 PUBLISHED 03 August 2023

CITATION

Wang B, Gai X, Han Y, Liu Y, Zhang Y, Sun J, Liu M, Yu H, Peng Z, Wei X, Chang Y, Ma X and Gai Z (2023) Epidemiological characteristics of common respiratory infectious diseases in children before and during the COVID-19 epidemic.

Front. Pediatr. 11:1212658. doi: 10.3389/fped.2023.1212658

COPYRIGHT

© 2023 Wang, Gai, Han, Liu, Zhang, Sun, Liu, Yu, Peng, Wei, Chang, Ma and Gai. This is an openaccess article distributed under the terms of the Creative Commons Attribution License (CC BY). The use, distribution or reproduction in other forums is permitted, provided the original author(s) and the copyright owner(s) are credited and that the original publication in this journal is cited, in accordance with accepted academic practice. No use, distribution or reproduction is permitted which does not comply with these terms.

Epidemiological characteristics of common respiratory infectious diseases in children before and during the COVID-19 epidemic

Bing Wang^{1t}, Xiangzhen Gai^{2t}, Yuling Han¹, Yanqin Liu¹, Yun Zhang¹, Jing Sun¹, Miao Liu¹, Huafeng Yu¹, Zhenju Peng³, Xiaoling Wei¹, Yuna Chang¹, Xiang Ma^{1,4*} and Zhongtao Gai^{4*}

¹Department of Respiratory Medicine, Children's Hospital Affiliated to Shandong, University (Jinan Children's Hospital), Jinan, China, ²School of Public Health, Shandong University, Jinan, China, ³Department of Public Health, Children's Hospital Affiliated to Shandong, University (Jinan Children's Hospital), Jinan, China, ⁴Children's Research Institute, Children's Hospital Affiliated to Shandong, University (Jinan Children's Hospital), Jinan, China, ⁴Children's Research Institute, Children's Hospital Affiliated to Shandong, University (Jinan Children's Hospital), Jinan, China

Background: Since the outbreak of coronavirus disease 2019 (COVID-19), public's awareness of infection prevention and control has increased overall, and various prevention and control measures have been adopted. These measures may also have a certain impact on the occurrence of other infectious diseases. Therefore, we collected information on children with several respiratory infectious diseases in Jinan Children's Hospital in China from 2016 to 2022 and analyzed their changes. **Method:** We collected data on age, sex and number of cases of pertussis, measles, scarlet fever, pulmonary tuberculosis, mumps and influenza, which were diagnosed by clinical and laboratory criteria, from 1 January 2016 to 31 December 2022 in Jinan Children's Hospital in Jinan, Shandong Province, China. Data on the number of people affected by these diseases in China from the Chinese Center for Disease Control and Prevention were compared. Then, we processed the data by using WPS Excel 2019 and SPSS.

Results: A total of 12,225 cases were included in this study in Jinan Children's Hospital, which consisted of 3,688 cases of pertussis (2,200 cases before COVID-19 and 1,488 during COVID-19), 680 cases of measles (650 cases before COVID-19 and 30 during COVID-19), 4,688 cases of scarlet fever (4,001 cases before COVID-19 and 687 during COVID-19), 114 cases of tuberculosis (86 cases before COVID-19 and 28 during COVID-19), 449 cases of mumps (340 cases before COVID-19 and 109 during COVID-19) and 2,606 cases of influenza (1,051 cases before COVID-19 and 1,555 during COVID-19). The numbers of children in the hospital with pertussis, measles, scarlet fever, mumps and influenza decreased substantially during COVID-19 in 2020–2022 compared with numbers in 2016–2019, while numbers of patients in China with all six respiratory infectious diseases, including pulmonary tuberculosis, declined during the pandemic. A rebound of pertussis, scarlet fever and influenza was observed in 2021 and 2022.

Conclusions: The study found that viral pathogens such as those causing measles, mumps and influenza all decreased during the pandemic, after which influenza rebounded. Infection diseases caused by bacteria such as scarlet fever and pertussis also decreased during COVID-19, and then a rebound occurred. However, tuberculosis stayed relatively constant.

KEYWORDS

pertussis, measles, scarlet fever, pulmonary tuberculosis, mumps, influenza, COVID-19, children

1. Introduction

An ongoing outbreak of a severe respiratory infectious disease called coronavirus disease 2019 (COVID-19) was discovered in Wuhan, Hubei Province, China, at the end of 2019 (1, 2) and spread throughout the country and worldwide. As of 15 January 2023, according to the statistics released by the World Health Organization (WHO), there have been over 662 million confirmed cases and 6.7 million deaths reported worldwide (3). Recent studies have indicated that children are susceptible to severe acute respiratory syndrome coronavirus 2 (SARS-CoV-2), and some even die as a result of the virus (4, 5). To interrupt the transmission of COVID-19, the WHO and various countries around the world have made many efforts, such as COVID-19 vaccines (6), improving surveillance networks, enabling laboratories to identify the virus, implementing mask wearing and frequent and thorough hand washing measures, paying attention to indoor ventilation and encouraging going out less or maintaining a distance of at least 1 meter (3 feet) in public (7). The Chinese government has also enforced strict control measures since the outbreak of COVID-19 recommended by the Center for Disease Control and Prevention in China (China CDC) (8). In light of these protective measures, the current situation of other common respiratory tract infectious diseases, such as pertussis, measles, scarlet fever, pulmonary tuberculosis, mumps and influenza, has changed somewhat. Therefore, how has the epidemiology of these diseases changed in China? This study aimed to explore the epidemiological characteristics of these common respiratory infectious diseases among children in Jinan Children's Hospital (JCH) and patients in China (CH) before and during the COVID-19 epidemic.

2. Methods

2.1. General information

This study was conducted in the Children's Hospital affiliated with Shandong University (Jinan Children's Hospital) in Jinan, Shandong Province, China, from 1 January 2016 to 31 December 2022. Shandong Province has the largest population in northern China, and it is one of only two provinces in the country with a population of over 100 million (9). Jinan Children's Hospital is the children's medical centre in Shandong Province, serving children from various parts of the province. There are 1,400 established beds and 40 clinical and medical technology departments, with an annual outpatient volume of more than 1.1 million and 39,000 discharged patients (10). It is a large general hospital integrating medical treatment, teaching, scientific research, prevention, rehabilitation and health care.

2.2. Data source

Data on the number of diseases, sex and age among the children with common respiratory infectious diseases in Jinan Children's Hospital from 1 January 2016 to 31 December 2022, including pertussis, measles, scarlet fever, pulmonary tuberculosis, mumps and influenza, were obtained from the public health department in the hospital. The department is an internal department of public medical institutions responsible for public health work. It is responsible for collecting information on different infectious diseases and reporting it to the superior health administrative department. Infectious disease data are based on ICD-10 codes. Because of the lack of test reagents, data on influenza in JCH in 2016 are missing.

The number of people affected by common respiratory infectious diseases in China was collected according to CDC data in China. This database collects all data reported on infectious diseases since the Chinese infectious disease network direct reporting system was implemented in 2004, mainly including the number of patients, age group, sex, and number of deaths, among others. The network reporting system covers 100% of the Centers for Disease Control, 98% of medical and health institutions at and above the county level and 88% of township health centres nationwide (11).

2.3. Disease diagnosis

Children were diagnosed with pertussis, measles, scarlet fever, pulmonary tuberculosis, mumps or influenza based on recommendations for the diagnosis and treatment of Chinese paediatric infectious diseases. (1) The criteria for defining a pertussis case were as follows: cough lasting for more than 14 days associated with at least one of the other symptoms: paroxysmal cough, inspiratory whooping and posttussive vomiting. A suspected case of pertussis was considered a confirmed case if the child presented a persistent cough and a positive nasopharyngeal swab culture or a positive throat swab PCR or if the antibody against pertussis toxin (anti-PT) IgG was positive (12). (2) The clinical diagnostic criteria for measles were as follows: ① contact history with measles patients or travelling to high incidence areas of measles within 7-21 days; 2 Koplik's spots seen in buccal mucosa at the early stage of the disease. A laboratory-confirmed case was considered when one of the following conditions was met: positive specific IgM antibodies in serum or detection of viral RNA in throat swabs or urine (13). (3) A scarlet fever case was characterized by a red rash after 12-48 h and was usually accompanied by a sore throat and flushed cheeks. Group A streptococcus (GAS) was cultured using throat swab materials (14). (4) To define a clinical case of paediatric pulmonary tuberculosis, the following three conditions must be met: ① signs and symptoms related to pulmonary tuberculosis, such as a chronic cough or wheezing, long-term fever, weight loss or failure to thrive; 2 chest imaging showing the characteristics of active pulmonary tuberculosis; ③ positive tuberculin skin test (TST) results and/or recombinant Mycobacterium tuberculosis fusion protein (EC) results and/or interferon-gamma release assay (IGRA) results. The laboratory criteria of tuberculosis were as follows: positive stains of sputum/sputum induction/bronchoalveolar lavage fluid/gastric aspirates, positive culture of Mycobacterium tuberculosis (MTB), positive nucleic acid amplification test (NAAT), or positive

pathological examination results (15). (5) The clinical diagnosis of mumps can be based on painful swollen salivary glands, particularly the parotid glands in front of the ears on both sides of the face. The laboratory criteria were isolation of virus from a swab inside the cheek, a positive PCR of the swab, or specific IgM mumps antibodies positive in serum (16). (6) The criteria for defining a clinical case of influenza were abrupt onset of fever, chills or sweats, muscle pain, cough and malaise. Influenza can be diagnosed by laboratory testing when meeting one of the following three criteria: positive rapid molecular assays, a positive viral culture or positive reference laboratory polymerase chain reaction testing (17).

2.4. Vaccination

Pertussis, measles, pulmonary tuberculosis, mumps and influenza are all vaccine-preventable diseases; scarlet fever is not. It should be noted that based on the national immunization programme in China, the bacillus Calmette-Guerin (BCG) vaccine against tuberculosis is given to infants at birth. Children receive the diphtheria, tetanus, and acellular pertussis (DTaP) vaccine at the ages of 3-5 months, and a booster dose is given to children at an age of 18 months. Infants receive the measles-rubella (MR) vaccine at the age of 8 months and the measles-mumps-rubella (MMR) vaccine at the age of 18-24 months. In addition, children in Beijing city, Tianjin city, Shanghai city and Shandong Province are given a 2-dose mumps-containing vaccine (MuCV) by the age of 6 years as part of Expanded Program on Immunization (EPI) (18). All vaccines mentioned above are mandatory and free. China recommends that children aged more than 6 months receive the influenza vaccine annually, though the vaccine is optional and paid out of pocket (19). Vaccination may be delayed due to requirements of home quarantine.

2.5. Data analysis

WPS Excel 2019 (Beijing Jinshan Office Software Co., Ltd., China) was used to organize the data and draw diagrams such as line charts and bar graphs. The χ^2 test and Fisher's exact test were applied to statistically compare the composition ratios of children with different respiratory infectious diseases in JCH before and during COVID-19 using SPSS version 25.0 (SPSS Inc., Chicago, IL, USA). A cut-off of P < 0.05 was considered statistically significant.

3. Results

3.1. General information

Common respiratory infectious diseases among children were pertussis, measles, scarlet fever, pulmonary tuberculosis, mumps and influenza. A total of 12,225 cases from 1 January 2016, to 31 December 2022, were included in this study at Jinan Children's Hospital. The numbers of children with pertussis, measles, scarlet fever, pulmonary tuberculosis, mumps and influenza before and during COVID-19 were as follows: 2,200 cases and 1,488 cases, 650 cases and 30 cases, 4,001 cases and 687 cases, 86 cases and 28 cases, 340 cases and 109 cases, and 1,051 cases and 1,555 cases, respectively. Scarlet fever, pertussis and influenza were the most common respiratory infectious diseases in this children's hospital. However, based on the data of the China CDC, influenza, tuberculosis and mumps were most common in China (Table 1).

3.2. Age-related rates of common respiratory infectious diseases in children in the hospital before and during COVID-19

The age distribution of pertussis in JCH showed that more children aged >6 years had pertussis in 2020–2022 than in 2016–2019, and the difference was statistically significant ($\chi^2 = 312.234$, P < 0.001). More children aged >8 months had measles during COVID-19 than before the pandemic ($\chi^2 = 15.395$, P < 0.001). The onset of scarlet fever was most frequent at the age of 3–10 years old before and during COVID-19. Pulmonary tuberculosis was distributed among children of all ages between 2016 and 2022. There were many more children aged ≥ 2 years with mumps from

| | | - | | | - | | | | |
|------------------|-----|-----------|-----------|-----------|-----------|-----------|---------|-----------|-----------|
| Year diseases | | 2016 | 2017 | 2018 | 2019 | 2020 | 2021 | 2022 | Total |
| Pertussis | JCH | 260 | 449 | 799 | 692 | 93 | 135 | 1,260 | 2,886 |
| | CH | 5,584 | 10,390 | 22,466 | 30,737 | 4,994 | 9,162 | 39,781 | 123,104 |
| Measles | JCH | 596 | 13 | 21 | 20 | 28 | 2 | 0 | 680 |
| | СН | 24,820 | 5,941 | 4,483 | 3,573 | 1,234 | 916 | 981 | 41,948 |
| Scarlet fever | JCH | 1,012 | 1,068 | 777 | 1,144 | 221 | 350 | 116 | 4,628 |
| | СН | 59,282 | 74,370 | 79,845 | 83,028 | 17,206 | 29,507 | 21,216 | 364,454 |
| Tuberclosis | JCH | 25 | 26 | 12 | 23 | 14 | 4 | 10 | 107 |
| | СН | 16,72,472 | 16,62,779 | 11,10,659 | 10,34,760 | 876,546 | 828,074 | 712,586 | 78,97,876 |
| Mumps | JCH | 180 | 71 | 43 | 46 | 49 | 25 | 35 | 421 |
| | СН | 175,001 | 252,740 | 261,493 | 303,105 | 130,901 | 120,776 | 105,108 | 13,49,124 |
| Influenza | JCH | - | 131 | 160 | 760 | 482 | 164 | 909 | 2,112 |
| | СН | 306,682 | 456,718 | 768,289 | 35,07,306 | 12,26,804 | 654,656 | 24,67,408 | 93,87,863 |

TABLE 1 Number of cases of pertussis, measles, scarlet fever, tuberculosis, mumps and influenza in JCH and CH.

JCH, Jinan children's hospital; CH, China.

2016 to 2022 than children aged <2 years. Children aged 1–6 years old were more susceptible to influenza before and during COVID-19 (Table 2).

Thus, the high incidence rates by age of scarlet fever, pulmonary tuberculosis, mumps and influenza were similar before and during COVID-19 (2016–2019 vs. 2020–2022), except that the proportion of children older than 6 years of age with pertussis increased markedly and the proportion of children aged >8 months with measles accounted for a larger proportion from 2020 to 2022.

3.3. Sex data of common respiratory infectious diseases among children in JCH before and during the COVID-19 outbreak

There was overall male predominance regarding the respiratory infectious diseases of pertussis, measles, scarlet fever, mumps and influenza from 2016 to 2022. However, the number of tuberculosis cases was too small to come to a conclusion (Table 3).

3.4. Number of different respiratory infectious disease cases by month from 2016 to 2022

There was an a increase in the number of cases from September to November 2017 in JCH, while CH had a downward trend at the same time according to the data of China CDC. In 2018 and 2019, there was a high incidence of pertussis in both JCH and CH, and there were two peaks of pertussis incidence in JCH in 2018 and 2019 (March to May and September to November), yet there was only one peak in August in CH. During the COVID-19 pandemic (2020 and 2022), the morbidity of pertussis decreased sharply in both JCH and CH compared with that before the epidemic. However, the number of pertussis cases had increased since the beginning of 2022 (Figure 1).

The first half of 2016, especially spring, was the peak period of measles in JCH and CH. Then, in JCH, the monthly morbidity of measles was similar and remained at a quite low level from 2017 to 2022. However, according to the CH data, there were still outbreaks in the spring from 2017 to 2019, while the trend plateaued during the COVID-19 pandemic from 2020 to 2022 (Figure 2).

The peak seasons of scarlet fever were spring and winter from 2016 to 2019 in both JCH and CH, with scarlet fever occurring mainly from April to June and from November to January of the next year. However, the trend was not as obvious in 2020 when the number of cases was lowest. After 2020, the confirmed number of cases rebounded in 2021 and 2022 (**Figure 3**).

The seasonal distribution of tuberculosis was irregular in JCH and CH. The monthly number of children with TB remained in the single digits in JCH from 2016 to 2022. However, in CH, the number of confirmed cases remained quite large every month, ranging from 160,000 to 40,000, and showed a significant

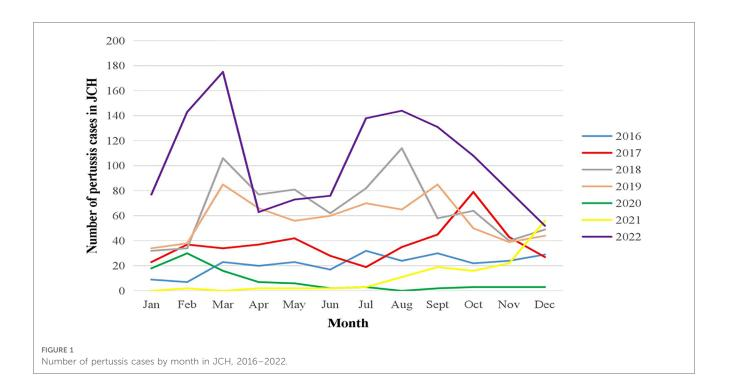
| Disease | Age | 2016–2019 | 2020–2022 | χ ² | Р |
|---------------|------------------|---------------------|---------------------|----------------|--------------------|
| Pertussis | <1 year | 54.3% (1,195/2,200) | 35.3% (526/1,488) | 128.324 | < 0.001 |
| | 1 year-6 years | 41.8% (920/2,200) | 41.9% (623/1,488) | 0.001 | 0.976 |
| | >6 years | 3.9% (85/2,200) | 22.8% (339/1,488) | 312.234 | < 0.001 |
| Measles | ≤8 months | 56.5% (367/650) | 26.7% (8/30) | 10.292 | 0.001 |
| | >8 months | 43.5% (283/650) | 73.3% (24/30) | 15.395 | < 0.001 |
| Scarlet fever | <3 years | 4.6% (184/4,001) | 6.1% (42/687) | 2.932 | 0.087 |
| | 3 years-10 years | 94.7% (3,789/4,001) | 93.2% (640/687) | 2.673 | 0.102 |
| | >10 years | 0.7% (28/4,001) | 0.7% (5/687) | 0.007 | 0.809 ^a |
| Mumps | <2 years | 6.5% (22/340) | 1.8% (2/109) | 3.506 | 0.061 |
| | ≥2 years | 93.5% (318/340) | 98.2% (107/109) | 3.506 | 0.061 |
| Influenza | <1 year | 11.8% (124/1,051) | 9.7% (150/1,555) | 3.087 | 0.079 |
| | 1 year-6 years | 74.7% (785/1,051) | 77.2% (1,201/1,555) | 2.238 | 0.135 |
| | >6 years | 13.5% (142/1,051) | 13.1% (204/1,555) | 0.084 | 0.772 |

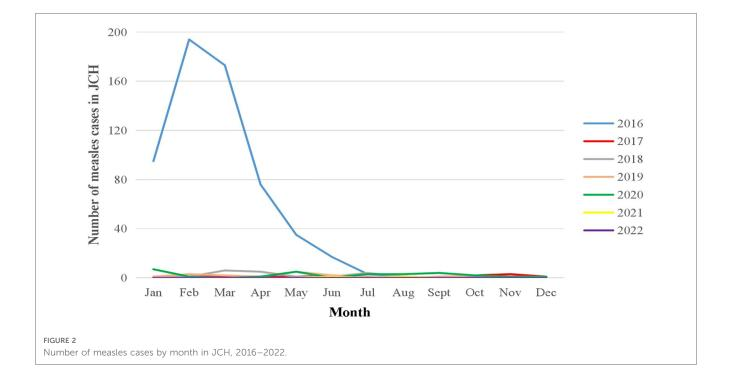
TABLE 2 Age composition ratio of children with pertussis, measles, scarlet fever, mumps and influenza in JCH from 2016 to 2019 vs. from 2020 to 2022.

^aFisher's exact test

TABLE 3 Sex ratio of pertussis, measles, scarlet fever, pulmonary tuberculosis (TB), mumps and influenza from 2016 to 2022 in JCH.

| Year disease | Pertussis (Males, %) | Measles (Males, %) | Scarlet fever (Males, %) | Tuberculosis (Males, %) | Mumps (Males, %) | Influenza (Males, %) |
|-----------------|-------------------------|-----------------------|-----------------------------|----------------------------|---------------------|-------------------------|
| 2016 | 152 (58.5) | 382 (64.1) | 640 (63.2) | 16 (64.0) | 120 (66.7) | - |
| 2017 | 242 (53.9) | 10 (76.9) | 674 (63.1) | 18 (69.2) | 42 (59.2) | 80 (61.1) |
| 2018 | 410 (51.3) | 16 (76.2) | 478 (61.5) | 4 (33.3) | 29 (67.4) | 81 (50.6) |
| 2019 | 375 (54.2) | 13 (65.0) | 696 (60.8) | 11 (47.8) | 30 (69.8) | 429 (56.4) |
| 2020 | 46 (49.5) | 15 (53.6) | 125 (56.6) | 1 (7.1) | 30 (61.2) | 291 (60.4) |
| 2021 | 69 (51.1) | 2 (100.0) | 209 (59.7) | 3 (75.0) | 20 (80.0) | 107 (65.2) |
| 2022 | 707 (56.1) | 0 (0.0) | 82 (70.7) | 8 (80.0) | 22 (62.9) | 538 (59.2) |

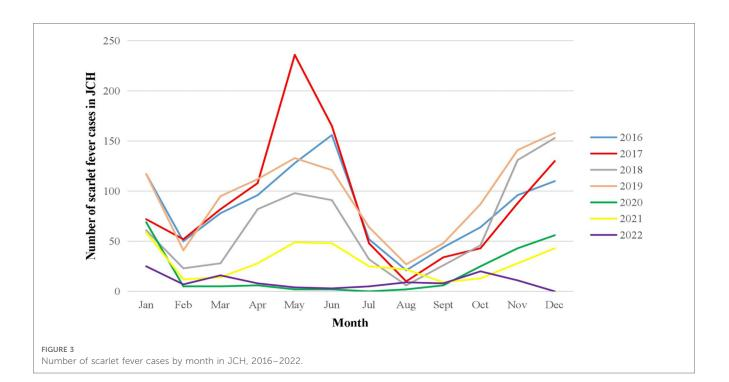


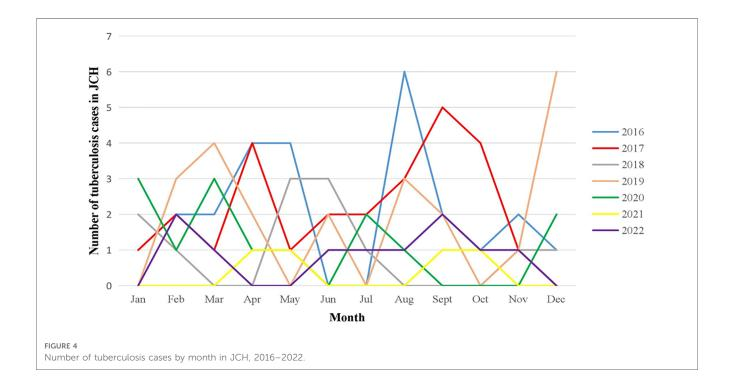


downward trend beginning in 2016 according to China CDC data (Figure 4).

April-July and November to the following January were the two peaks of mumps in JCH and CH. Before the epidemic, there were many more children confirmed in 2016 than in the other years in JCH, yet the number of patients in CH increased yearly from 2016 to 2019. The number of mumps cases fell during the COVID-19 epidemic compared with that in 2016–2019 in JCH and CH. However, at the beginning of the epidemic in 2020, the number of mumps cases fell to the lowest point in March in JCH and in April in CH and then increased gradually over the next few months (**Figure 5**).

Winter and spring were the most common seasons for influenza, and the number of influenza cases increased in January each year in JCH (2017–2019) and CH (2016–2019) during the prepandemic period. However, the number of



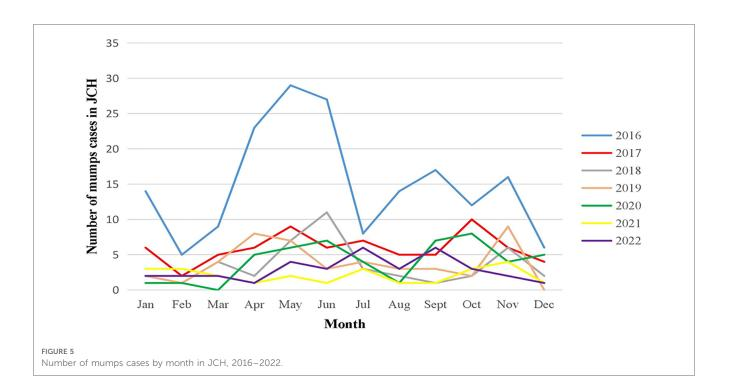


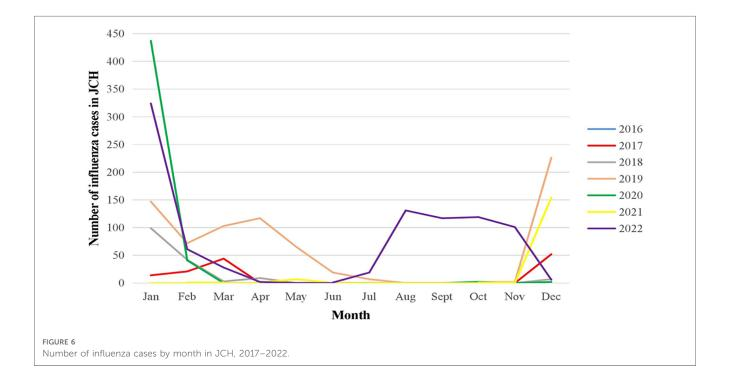
cases declined sharply at the beginning of 2020 and increased markedly from December 2021 to 2022 (Figure 6).

The numbers of children in JCH with pertussis, measles, scarlet fever, mumps and influenza decreased substantially during COVID-19 from 2020 to 2022 compared with the numbers in 2016–2019, while the numbers of patients with all six respiratory infectious diseases, including pulmonary tuberculosis, declined in CH during the pandemic. In 2022, the peak season of influenza started from the early summer.

4. Discussion

Since COVID-19 emerged at the end of 2019, it has caused a large number of infections and deaths, and the number is still increasing daily. In view of the ongoing outbreak and its harmful effects, countries around the world have adopted many measures to interrupt transmission. Thanks to these measures, this study found some changes in the epidemiological characteristics of common respiratory infectious diseases in children.





This study indicated that the numbers of children infected with pertussis, measles, scarlet fever, mumps and influenza in JCH and CH decreased significantly during COVID-19 from 2020 to 2022 compared with the numbers in 2016–2019. This finding was consistent with those of several studies conducted in Taiwan, China, South Korea, Thailand and France (20–23). According to data from the Chinese CDC, the number of patients with all six respiratory infectious diseases, including pulmonary tuberculosis, decreased from 2020 to 2022. This conclusion was consistent

with that in Hu's research (24). The main reasons for this phenomenon may be (1) public health measures (mask wearing, hand washing, social distancing measures, school closures, travel restrictions, etc.) taken to fight against COVID-19 that effectively blocked the mode of transmission mainly by reducing human-tohuman contact (25). The back-to-school time of primary and secondary schools was delayed to late May and early June in 2020 according to the government notice in Shandong Province (26), and July to August was the summer vacation time, so gatherings were reduced. Scarlet fever and mumps cases gradually increased in September 2020, perhaps because the high-risk ages for the two respiratory infectious diseases were over 3 years and 2 years of age, respectively, when students start attending kindergarten and school. (2) Access to hospitals decreased markedly during the COVID-19 pandemic because people were worried about contracting COVID-19 (27). (3) Medical resources were possibly diverted to COVID-19 testing so that testing opportunities for other infectious diseases were limited.

This study found that the number of pertussis cases increased from 2017 to 2019, highlighting the pertussis resurgence that has occurred in other countries (28). Part of this is due to decreased immunity induced by the pertussis vaccine. In addition, a combination of several other reasons has led to pertussis resurgence, including progress of knowledge about pertussis, confirmation of cases among older children and adults and antigenic variation of strains (29, 30). Therefore, we need to enhance research, protection and control of pertussis to reduce its burden.

Due to the vaccination shedule of measles, more children aged ≤ 8 months suffered from measles than children aged >8 months between 2016 and 2019. In addition, the number of measles cases in 2016 was more than that in 2017 and 2018 in JCH, which is consistent with the cases reported in the whole country of 1.8 per 100,000 people in 2016, 0.43 per 100,000 people in 2017, and 0.28 per 100,000 people in 2018 (31, 32). However, the measles situation worldwide was still very serious during the COVID-19 pandemic. In 2020, 22.3 million children missed their first dose of measles vaccine (MCV1), which was 3 million more than in 2019, marking the largest increase in twenty years (33). Moreover, critical gaps in disease surveillance, with large numbers of unvaccinated children, have increased the risk of measles outbreaks (34).

Regarding mumps in this study, the two epidemic peaks in JCH and CH were April-July and November to the following January, respectively, and were the same as those in Cui's research conducted in China during 2013-2015 (35). And this study suggested that mumps cases decreased from 2016 to 2019 in JCH located in Shandong Province, while in CH, the number of cases increased so that it peaked in 2019. This was because high incidence age of mumps was over 2 years and only children living in Beijing city, Tianjin city, Shanghai city and Shandong Province could obtain a 2-dose MuCV by the age of 6 years. The rest of China adopted just 1 dose of MuCV. According to the WHO, the coverage rate of MuCV must be above 90% to effectively block the mumps epidemic, so the WHO recommended that 2 doses of the vaccine are required for longterm protection against mumps (36). Therefore, we should promote 2-dose MuCV throughout China to decrease the morbidity of mumps. Moreover, the blocking of the vaccination campaign due to the COVID-19 lockdown could contribute to a greater spread of mumps (37).

Scarlet fever was the most common respiratory infectious disease in children in JCH and no existing vaccines can prevent it. Both this study and Li's research (38) suggested that scarlet fever appeared more often in the spring and autumn seasons.

This study indicated that the onset of scarlet fever was most frequent at the age of 3–10 years old. Similarly, a survey in the United Kingdom suggested that 87% of the cases were children aged under 10 years (39). In this study, the number of scarlet fever rebounded in 2021 and 2022. It was consistent with several other studies which highlighted that the rebound was due to the relaxation of public health measures (23, 25).

The cases of tuberculosis among children of different ages were distributed throughout the year during 2016 and 2022 in this study, with fewer than 10 cases every month in JCH. However, the total number of tuberculosis cases in China every month was quite striking, fluctuating by approximately 100,000. Of course, part of this was related to the special management mechanism in China that all suspected TB patients are admitted to specialized tuberculosis hospitals. On the other hand, according to the WHO, children accounted for only 11% of all TB patients in 2020 (37-40), yet the number of child TB cases reported in China accounted for only 1% of cases among people of all ages in our country (41). This meant that tuberculosis was perhaps underrecognized and underreported in children, which occurred in many countries and areas worldwide (42). This is because the diagnosis of pulmonary tuberculosis in children has a certain specificity due to their growth and development and pathogenic characteristics (15). According to the Chinese CDC, the number of TB patients per month has decreased since COVID-19 broke out. Continuing efforts need to be made to formulate prevention and control measures to fight tuberculosis.

This study showed that the upwards trend in influenza was blocked in JCH and CH during the COVID-19 pandemic. According to the WHO, significant declines in influenza virus infection were reported in many countries, such as the United States, Australia and South Korea, during the pandemic (43, 44). However, it should be noted that the number of influenza cases rebounded at the end of 2021, with the peak season starting in early summer in 2022. This result was the same as in Lee's research and prompts new questions regarding the control of influenza: will influenza seasonal patterns return to normal after COVID-19? Should we change the timing of influenza vaccination? What about other respiratory infectious diseases (45)?

On the other hand, because pertussis, measles, pulmonary tuberculosis, mumps and influenza were all belonged to vaccinepreventable diseases, the blocking of the vaccination campaign, as well as the relaxation of comprehensive intervention policies during the pandemic also contributed to the rebound of some diseases, such as pertussis, scarlet fever and influenza in this study. The WHO and United Nations International Children's Emergency Fund (UNICEF) declared that the pandemic led to the largest continued backslide in vaccinations in 30 years, with 25 million infants missing out on lifesaving vaccines in 2021 (46). More efforts need to be made to start the rountine vaccination as soon as possible and to develop a more reasonable immunization program.

Several limitations of this study need to be noted. First, due to the lack of test reagents, the data on influenza in Jinan Children's Hospital in 2016 were missing. Second, this was a single-center study that could not represent the situation of all children in all of China. However, changes in incidence trend of the diseases in our study were similar in JCH and CH. And as the largest children's hospital in Shandong Province with the second largest population (more than 100 million) in China, the annual outpatient number is more than 1.1 million, which is representative to some extent, especially for North China.

5. Conclusion

The study collected information on children with several respiratory infectious diseases in Jinan Children's Hospital in China from 2016 to 2022 and analysed their epidemiological changes. We found that viral pathogens such as those causing measles, mumps and influenza all decreased during the pandemic, after which influenza rebounded. Infection diseases caused by bacteria such as scarlet fever and pertussis also decreased during COVID-19, and then a rebound occurred. However, tuberculosis stayed relatively constant. This may also reflect that tuberculosis may preferentially spread within households and that many viral diseases spread in community-and school-based settings.

Data availability statement

The data analyzed in this study is subject to the following licenses/restrictions: The dataset is not available to the manuscript. Requests to access these datasets should be directed to https://www.chinacdc.cn/jkzt/crb/.

Author contributions

BW: Investigation, article writing and funding acquisition. XG: Thesis design and data analysis XM: Supervision, revision of the thesis and funding acquisition. YH: Supervision and guidance. YL: Data collection. YZ: Methodology. JS: Data Curation. ML: Data Curation. HY: Administrative support. ZP: Provision of raw data.

References

1. Huang C, Wang Y, Li X, Ren L, Zhao J, Hu Y, et al. Clinical features of patients infected with 2019 novel coronavirus in Wuhan, China. *Lancet.* (2020) 395 (10223):497–506. doi: 10.1016/S0140-6736(20)30183-5

2. Su L, Ma X, Yu H, Zhang Z, Bian P, Han Y, et al. The different clinical characteristics of corona virus disease cases between children and their families in China - the character of children with COVID-19. *Emerg Microbes Infect.* (2020) 9 (1):707–13. doi: 10.1080/22221751.2020.1744483

3. World Health Organization. Weekly Epidemiological Update on COVID-19-26 October 2022. Available at: https://www.who.int/publications/m/item/weeklyepidemiological-update-on-covid-19—26-october-2022

4. Nikolopoulou GB, Maltezou HC. COVID-19 in children: where do we stand? Arch Med Res. (2022) 53(1):1-8. doi: 10.1016/j.arcmed.2021.07.002

5. Zachariah P, Johnson CL, Halabi KC, Ahn D, Sen AI, Fischer A, et al. Epidemiology, clinical features, and disease severity in patients with coronavirus disease 2019 (COVID-19) in a children's hospital in New York city, New York. *JAMA Pediatr.* (2020) 174:e202430. doi: 10.1001/jamapediatrics.2020.2430

XW: Visualization. YC: Data collection. ZG: Conceptualization. All authors contributed to the article and approved the submitted version.

Funding

This work was supported by Jinan Clinical Science and Technology Innovation Project (Project numbers 201907032 and 202025022), Jinan Municipal Health Commission Science and Technology Planning Project (Project number 2021-1-41) and Jinan Key Laboratory of Pediatric Respiratory diseases and Shandong Provincial Clinical Research Center for Children's Health and Disease [Project number SDPRC009].

Acknowledgments

We are grateful to the public health department of Jinan Children's Hospital for providing the data of infections for our research.

Conflict of interest

The authors declare that the research was conducted in the absence of any commercial or financial relationships that could be construed as a potential conflict of interest.

Publisher's note

All claims expressed in this article are solely those of the authors and do not necessarily represent those of their affiliated organizations, or those of the publisher, the editors and the reviewers. Any product that may be evaluated in this article, or claim that may be made by its manufacturer, is not guaranteed or endorsed by the publisher.

6. World Health Organization. Coronavirus disease (COVID-19): Vaccines and vaccine safety. Available at: https://www.who.int/emergencies/diseases/novel-coronavirus-2019/ question-and-answers-hub/q-a-detail/coronavirus-disease-(covid-19)-vaccines

7. World Health Organization. Coronavirus disease (COVID-19) advice for the public. Available at: https://www.who.int/emergencies/diseases/novel-coronavirus-2019/advice-for-public

8. Chinese Center for Disease Control and Prevention. Novel coronavirus pneumonia (COVID-19) (in Chinese). Available at: http://www.chinacdc.cn/jkzt/crb/zl/szkb_11803/

9. Sohu. China's population reaches 1.41178 billion in 2020. Available at: https://www.sohu.com/a/466053302_120051744

10. Jinan Children's Hospital. A hospital integrating prevention, rehabilitation and health care. Available at: http://www.etyy.com/homepageEnglish.html

12. The Group of Infectiology, Society of Pediatrics, Chinese Medical Association. Recommendation for diagnosis and treatment of Chinese children with pertussis (in Chinese). *Zhonghua Er Ke Za Zhi.* (2017) 55(8):568–72. doi: 10.3760/cma.j.issn. 0578-1310.2017.08.004

13. Jiang RM. Interpretation of measles diagnostic criteria (2017 edition) (in Chinese). Infect Dis Inform. (2017) 30(4):IX–XI. doi: 10.3969/j.issn.1007-8134.2017.04.002

14. Anonymou, Scarlet fever. Nurs Stand. (2016) 30(35):17. doi: 10.7748/ns.30.35.17. s20

15. PediatricTuberculosis Speciality Committees of Society of Tuberculosis, Chinese Medical Association, Tuberculosis Speciality Committees of Chinese Research Hospital Association, National Clinical Research Center for Respiratory Diseases, Beijing Key Laboratory of Pediatric Respiratory Infection Diseases. Expert consensus on the diagnosis of pulmonary tuberculosis in children. *Chin J Appl Clin Pediatr.* (2022) 37(7):490–6. doi: 10.3760/cma.j.cnl01070-20211207-01436

16. Hviid A, Rubin S, Mühlemann K. Mumps. Lancet. (2008) 371(9616):932-44. doi: 10.1016/S0140-6736(08)60419-5

17. Gaitonde DY, Moore FC, Morgan MK. Influenza: diagnosis and treatment. Am Fam Physician. (2019) 100(12):751–8. PMID: 31845781

18. Yang H, Ma C, Ding Y, Li Z, Liu X, Wang F, et al. Comparison of mumps incidence in areas of China with different immunization strategies, 2012–2019 (in Chinese). *Chin J Vaccin Immun.* (2021) 27(3):242–5,296. doi: 10.19914/j.CJVI.2021042

19. Jiang MY, Feng LZ. Consideration on the usage of full-dose influenza vaccine for the infants aged 6–35 months old]. *Zhonghua Yu Fang Yi Xue Za Zhi.* (2023) 57 (2):281–5. doi: 10.3760/cma.j.cn112150-20220909-00890

20. Lee HH, Lin SH. Effects of COVID-19 prevention measures on other common infections, Taiwan. *Emerg Infect Dis.* (2020) 26(10):2509–11. doi: 10.3201/eid2610. 203193

21. Kim DH, Nguyen TM, Kim JH. Infectious respiratory diseases decreased during the COVID-19 pandemic in South Korea. *Int J Environ Res Public Health.* (2021) 18 (11):6008. doi: 10.3390/ijerph18116008

22. Ndeh NT, Tesfaldet YT, Budnard J, Chuaicharoen P. The secondary outcome of public health measures amidst the COVID-19 pandemic in the spread of other respiratory infectious diseases in Thailand. *Travel Med Infect Dis.* (2022) 48:102348. doi: 10.1016/j.tmaid.2022.102348

23. Cohen PR, Rybak A, Werner A, Béchet S, Desandes R, Hassid F, et al. Trends in pediatric ambulatory community acquired infections before and during COVID-19 pandemic: a prospective multicentric surveillance study in France. *Lancet Reg Health Eur.* (2022) 22:100497. doi: 10.1016/j.lanepe.2022.100497

24. Hu CY, Tang YW, Su QM, Lei Y, Cui WS, Zhang YY, et al. Public health measures during the COVID-19 pandemic reduce the spread of other respiratory infectious diseases. *Front Public Health*. (2021) 9:771638. doi: 10.3389/fpubh.2021.771638

25. Geng Y, Zhang L. Impact of non-pharmaceutical interventions during COVID-19 pandemic on pertussis, scarlet fever and hand-foot-mouth disease in China. J Infect. (2022) 84(2):e13-5. doi: 10.1016/j.jinf.2021.12.023

26. Shandong Provincial Government. The start time of each school period in Shandong is Determined (in Chinese). Available at: http://www.shandong.gov.cn/art/2020/5/15/art_97564_358232.html

27. Geng MJ, Zhang HY, Yu LJ, Yu LJ, Lv CL, Wang T, et al. Changes in notifiable infectious disease incidence in China during the COVID-19 pandemic. *Nat Commun.* (2021) 12(1):6923. doi: 10.1038/s41467-021-27292-7

28. Cherry JD. Epidemic pertussis in 2012–the resurgence of a vaccine-preventable disease. *N Engl J Med.* (2012) 367(9):785–7. doi: 10.1056/NEJMp1209051

29. Hu YK, Ju J. Enhance research, prevention and control of pertussis for protecting public confidence in vaccination: focus on the adverse events of vaccine

with insufficient potency and its long-term impacts. Chin J Contemp Pediatr. (2018) 20(1):1.1–4. doi: 10.7499/j.issn.1008-8830.2018.01.001

30. Souder E, Vodzak J, Evangelista AT, Long SS. Antimicrobial susceptibility and molecular detection of pertactin-producing and pertactin-deficient bordetella pertussis. *Pediatr Infect Dis J.* (2017) 36(1):119–21. doi: 10.1097/INF. 000000000001366

31. Su Q, Hao L, Ma C, Wen N, Fan C, Yang H, et al. Epidemiology of measles in China, 2015-2016(in Chinese). *Chin J Vaccines Vaccin Immun.* (2018) 24(2):146–51. doi: 1006-916X(2018)02-0146-06

32. Ma C, Su Q, Hao L, Wen N, Fan C, Yang H, et al. Epidemiology of measles in China, 2017–2018 (in Chinese). *Chin J Vaccines Vaccin Immun.* (2020) 26(1):5–8. doi: 1006-916X(2020)01-0005-05

33. Dixon MG, Ferrari M, Antoni S, Li X, Portnoy A, Lambert B, et al. Progress toward regional measles elimination - worldwide, 2000–2020. *MMWR Morb Mortal Wkly Rep.* (2021) 70(45):1563–9. doi: 10.15585/mmwr.mm7045a1

34. World Health Organization. The largest increase in unvaccinated children in 20 years and critical gaps n disease surveillance increase risk of measles outbreaks, putting lives at risk: WHO, CDC. Available at: https://www.who.int/news/item/10-11-2021-global-progress-against-measles-thre-atened-amidst-covid-19-pandemic

35. Cui A, Zhu Z, Hu Y, Deng X, Sun Z, Zhang Y, et al. Mumps epidemiology and mumps virus genotypes circulating in mainland China during 2013–2015. *PLoS One.* (2017) 12(1):e0169561. doi: 10.1371/journal.pone.0169561

36. World Health Organization. Mumps virus vaccines. *Wkly Epidemiol Rec.* (2007) 82(7):51–60. PMID: 17304707

37. Belingheri M, Paladino ME, Piacenti S, Riva MA. Effects of COVID-19 lockdown on epidemic diseases of childhood. *J Med Virol.* (2021) 93(1):153-4. doi: 10.1002/jmv.26253

38. Li WX, Xu HM, Sun Q, Fu YF, Wang YP, Fei Y, et al. Outbreak of scarlet fever in pudong new area of Shanghai, China: a case-control study. *Pediatr Infect Dis J.* (2013) 32(2):195–6. doi: 10.1097/INF.0b013e3182756292

39. Guy R, Williams C, Irvine N, Reynolds A, Coelho J, Saliba V, et al. Increase in scarlet fever notifications in the United Kingdom, 2013/2014. *Euro Surveill*. (2014) 19 (12):20749. doi: 10.2807/1560-7917.es2014.19.12.20749

40. World Health Organization. Tuberculosis deaths rise for the first time in more than a decade due to the COVID-19 pandemic. Available at: https://www.who.int/news/item/14-10-2021-tuberculosis-deaths-rise-for-the-first-time-in-more-than-a-decade-due-to-the-covid-19-pandemic

41. World Health Organization. *Global tuberculosis report 2021*. Geneva: World Health Organization (2021). Licence: CCBY-NC-SA 3.0 IGO.

42. World Health Organization. Global tuberculosis control: WHO report 2016. Geneva. Available at: https://www.who.int/tb/publications/global_report/en/

43. Centers for Disease Control and Prevention. Weekly U.S. Influenza Surveillance Report. Available at: https://www.cdc.gov/flu/weekly/ (Accessed June 30, 2021).

44. World Health Organization. Bi-weekly Influenza Situation Update. Available at: https://www.who.int/docs/default-source/wpro-documents/emergency/surveillance/ seasonal-influenza/influenza-20210616.pdf (Accessed June 30, 2021).

45. Lee SS, Viboud C, Petersen E. Understanding the rebound of influenza in the post COVID-19 pandemic period holds important clues for epidemiology and control. *Int J Infect Dis.* (2022) 122:1002–4. doi: 10.1016/j.ijid.2022.08.002

46. World Health Organization. COVID-19 pandemic fuels largest continued backslide in vaccinations in three decades. Available at: https://www.who.int/news/ item/15-07-2022-covid-19-pandemic-fuels-largest-continued-backslide-in-vaccinations-in-three-decades