Check for updates

OPEN ACCESS

EDITED BY George Lagoumintzis, University of Patras, Greece

REVIEWED BY Egeria Scoditti, Institute of Clinical Physiology (CNR), Italy Alberto Davalos, Madrid Institute for Advanced Studies (IMDEA), Spain

*CORRESPONDENCE Dana R. Crawford ⊠ crawfod@amc.edu

RECEIVED 29 March 2023 ACCEPTED 04 May 2023 PUBLISHED 26 May 2023

CITATION

Ford ML, Cooley JM, Sripada V, Xu Z, Erickson JS, Bennett KP and Crawford DR (2023) Eat4Genes: a bioinformatic rational gene targeting app and prototype model for improving human health. *Front. Nutr.* 10:1196520. doi: 10.3389/fnut.2023.1196520

COPYRIGHT

© 2023 Ford, Cooley, Sripada, Xu, Erickson, Bennett and Crawford. This is an open-access article distributed under the terms of the Creative Commons Attribution License (CC BY). The use, distribution or reproduction in other forums is permitted, provided the original author(s) and the copyright owner(s) are credited and that the original publication in this journal is cited, in accordance with accepted academic practice. No use, distribution or reproduction is permitted which does not comply with these terms.

Eat4Genes: a bioinformatic rational gene targeting app and prototype model for improving human health

Morgan L. Ford¹, Jessica M. Cooley¹, Veda Sripada², Zhengwen Xu¹, John S. Erickson³, Kristin P. Bennett^{1,3} and Dana R. Crawford²*

¹Department of Mathematical Sciences, Rensselaer Polytechnic Institute, Troy, NY, United States, ²Department of Immunology and Microbial Disease, Albany Medical College, Albany, NY, United States, ³Rensselaer Institute for Data Exploration and Applications, Renssalaer Polytechnic Institute, Troy, NY, United States

Introduction and aims: Dietary Rational Gene Targeting (DRGT) is a therapeutic dietary strategy that uses healthy dietary agents to modulate the expression of disease-causing genes back toward the normal. Here we use the DRGT approach to (1) identify human studies assessing gene expression after ingestion of healthy dietary agents with an emphasis on whole foods, and (2) use this data to construct an online dietary guide app prototype toward eventually aiding patients, healthcare providers, community and researchers in treating and preventing numerous health conditions.

Methods: We used the keywords "human", "gene expression" and separately, 51 different dietary agents with reported health benefits to search GEO, PubMed, Google Scholar, Clinical trials, Cochrane library, and EMBL-EBI databases for related studies. Studies meeting qualifying criteria were assessed for gene modulations. The R-Shiny platform was utilized to construct an interactive app called "Eat4Genes".

Results: Fifty-one human ingestion studies (37 whole food related) and 96 key risk genes were identified. Human gene expression studies were found for 18 of 41 searched whole foods or extracts. App construction included the option to select either specific conditions/diseases or genes followed by food guide suggestions, key target genes, data sources and links, dietary suggestion rankings, bar chart or bubble chart visualization, optional full report, and nutrient categories. We also present user scenarios from physician and researcher perspectives.

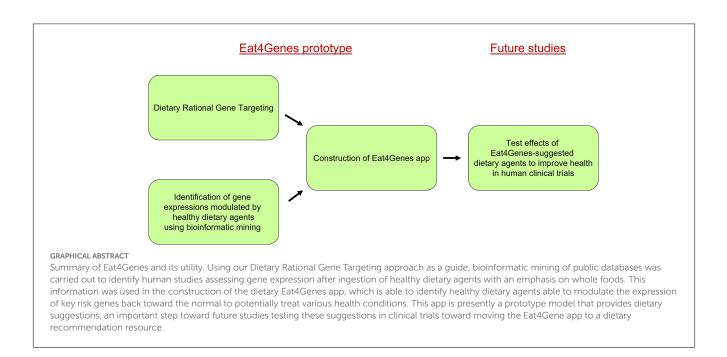
Conclusion: In conclusion, an interactive dietary guide app prototype has been constructed as a first step towards eventually translating our DRGT strategy into an innovative, low-cost, healthy, and readily translatable public resource to improve health.

KEYWORDS

healthy dietary agents, dietary guide, dietary rational gene targeting, bioinformatics, gene expression, risk genes, app, healthcare

1. Introduction

Much of the world's population has one or more chronic diseases leading to suffering and high costs of health care (1). While pharmaceutical drugs offer valuable treatments, they can also be expensive and associated with toxic side effects in both the short and long term (2). In fact, healthcare costs (per GDP) have more than tripled in the last 60 years (3). Healthy dietary



approaches represent a protective and complementary option for such treatments due to their vastly reduced costs and documented health benefits.

We have developed a low-cost and healthy treatment strategy for a wide range of health associated conditions that we call "dietary rational gene targeting" (DRGT) (4–7). Here, healthy dietary agents such as berries, nuts and whole grains are used to modulate diseasecontributing gene expression back toward the normal. This strategy offers many advantages over just pharmaceutical drugs in slowing the disease process including lowering treatment cost, reducing drug toxicity, and being readily translatable since it requires achievable diet modification. It represents an important extension of so-called "nutrigenomic" studies with hopes of expanding and accelerating DRGT use for public therapeutic benefit.

Numerous studies have reported beneficial effects from a plant-based diet, with key bioactive compounds such as polyphenols singled out for their health benefits and in some cases, modulation of gene expression (8-12). This has developed into the precision nutrition field maximizing individual dietary benefit as opposed to less effective general population guidelines (13). Precision nutrition is highly complex and considers genetics, epigenetics, microbiota, physiology and much more with a lot still unknown. We feel that dietary rational gene targeting "leapfrogs" much of this highly complicating variability by assessing the levels of individual mRNA (and resultant protein) expressions, which are key physiological effectors, in turn efficiently contributing to a potential individualized precision nutrition dietary strategy. For example, healthy dietary reduction in the expression level of VEGF-A (Vascular endothelial growth factor A) to combat cancer metastasis is a good example of our dietary strategy as opposed to only the use of a pharmaceutical drug such as which is expensive and sometimes toxic (14).

While the targeting of key disease-related genes/proteins with healthy diet has excellent promise, a surprising lack of such

studies directly translatable to human *in vivo* have been carried out. Instead, most studies have focused on cell culture at non-physiological concentrations of dietary agents and dietary rodent studies that do not translate well to human. Recent studies by Martin-Hernandez et al. (15) and Zheng et al. (16) have provided a valuable framework for a nutrigenomics web app model although this model is limited by its emphasis on purified bioactive compounds in cell culture studies. Cell culture studies are a weak substitute for *in vivo*, especially for dietary studies given the complexity of the human digestive system. Additionally, while some such isolated botanical compounds are available as dietary supplements, their health benefits are unclear due to low bioavailability and limited food matrix synergy (17–21).

Here, we provide a major extension of such studies to emphasize whole food and extracts, in vivo human ingestion, and the therapeutic targeting of a wide range of health conditions to greatly improve the potential effectiveness of our food suggestions. Our overall hypothesis is that identification of healthy whole foods that modulate health condition-causing gene expression back toward the normal is a low-cost, healthy, and readily-translatable complementary therapeutic approach to costly and sometimes toxic pharmaceutical drugs. Here "Condition" is defined as any state of health; i.e., optimal or sub-optimal, with sub-optimal then including diseases and disorders. Construction of our new interactive dietary guide app ("Eat4Genes") examines, for the first time, the relationship between conditions, risk gene expression, and whole food diet in human following ingestion using studies collected from published clinical trials and bioinformatic resources and includes development of a preliminary ranking system for presentation of DRGT results. We envision this prototype app as a key first step toward eventually aiding patients, healthcare providers, community and researchers in treating and preventing numerous health conditions.

2. Materials and methods

2.1. Bioinformatic mining and *in vivo* dataset

To assess the effect of dietary agents (whole foods, food extracts, and purified phytochemicals) on gene expression, we carried out extensive public database mining. Here, we used the Boolean search operator AND in combination with the keywords "human," "gene expression", and separately, each individual dietary agent of interest (below). Databases searched included the National Center for Biotechnology Information's (NCBI) Gene Expression Omnibus (GEO) (22); PubMed (23); Google Scholar (24); clinical trials published through the U.S. Library of Medicine (25); the Cochrane library (26); and the European Molecular Biology Laboratory's European Bioinformatics Institute (EMBL-EBI) (27). Where necessary, the NCBI GEO2R web tool was used to analyze noncurated data (28). Hits were further filtered to select only studies involving human oral consumption of these dietary agents, appropriate controls, and clearly accessible and interpretable data. Retrospective questionnaire studies were excluded.

2.2. Dietary agents searched (keywords)

As part of the above databases searches, each of the following dietary agents were searched representing whole foods, whole food extracts, and purified phytochemicals with reported health benefits: grape, olive oil, ginkgo, soy, oatmeal, grains, cereal, garlic, blueberry, walnuts, cashews, pistachios, hazelnuts, Brazil nuts, almonds, broccoli, kale, spinach, ginger, mushrooms, pineapple, nuts, beans, ginseng, pomegranate, legumes, kiwi, flaxseed, acai, black cherry, rosemary, mango, oranges, apples, passionfruit, coffee, yogurt, fiber, green tea, vegetable juice, turmeric, epigallocatechin gallate (EGCG), curcumin, genistein, quercetin, resveratrol, lycopene, berberine, hesperidin, sulforaphane, and apigenin. These dietary agents were selected based on significant published evidence for their health benefits (e.g., 8-12, 20-21, 29-43) with the caveat that there is no known perfectly healthy food.

2.3. DRGT data collection, cleaning, and preparation

The DRGT dataset at the heart of Eat4Genes has three main data sources: our compiled list of *health conditions* and the desired *risk gene* modulation to improve these conditions (condition-to-gene abbreviated "condition2Gene"); our compiled curated list of human *in vivo* ingestion *studies* that quantify how consumption of *nutrients* influences gene expression ("geneData"); and *in vitro* human cell culture results available from NutrigenomeDB.

The **condition2Gene** subtable was created to link health conditions to known key risk genes. Such risk genes were identified through independent compilations from PubMed, known pharmaceutical targets, and the NCBI resource "Genes and Disease" (29). The **geneData** subtable contains the data for all of the mined dietary gene expression studies. The gene expression data was extracted from the studies and converted to log₂-derived fold change

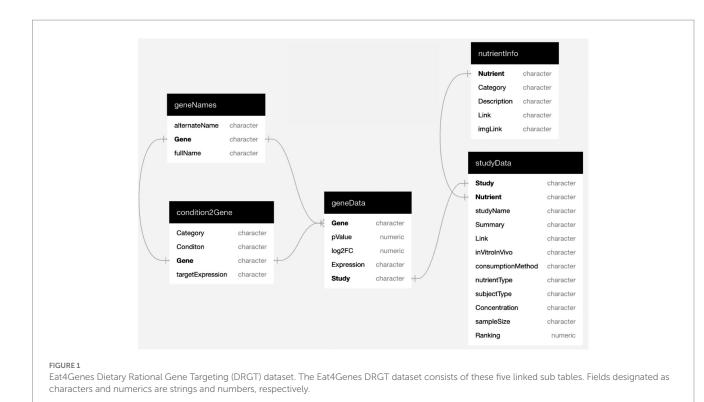
(L2FC). While all results were included such as no (neutral) gene expression change, our preferred and highest rated data are dietary conditions leading to a greater than 1.2-fold (L2FC>0.263) up-or down-modulation (a value within the wide cutoff range of our references), and with a normal value of p of <0.05. In addition to the above, a "geneNames" subtable was created to form a consistent naming convention using the HGNC (HUGO Gene Nomenclature Committee) site multi-symbol checker tool to find approved gene symbols and full gene names. The subtable nutrientInfo contains information on the nutrients. We use the word "nutrients" to include healthy phytochemicals as well as functional foods (e.g., fruits and vegetables) that can be consumed by humans. The dataset contains 51 different nutrients and each is linked to the category (whole food, whole food extract, or phytochemical), a brief description, a link to an external webpage with more information, and a link to a small icon to represent the nutrient. Finally, the studyData subtable includes the reference name of the study; the nutrient; the full name of the study; a brief summary; the GEO accession number used for the expression data (if available); a link to the study; whether the study was in vivo or in vitro; the consumption method; the type of subject; the concentration of the nutrient used; the sample size of the study; and the ranking. Combined, the Eat4Genes DRGT dataset consists of these five linked subtables that capture the relationships between nutrients, scientific studies, conditions, genes, and gene expression (Figure 1).

In addition to our human dietary ingestion mining data, part of this dataset was derived from the NutrigenomeDB web resource (15). While NutrigenomeDB content is almost all *in vitro* and so significantly less valuable, it is still of some interest to our dataset. Here, we cloned the NutrigenomeDB relational database from the publicly-available github repository (30) and exported its nutrigenomic table. The resulting dataset consisted of 48 studies involving two whole foods and 24 nutrients. The NutrigenomeDB team had already performed a differential expression analysis of nutrigenomics experiments performed on human cells found in the Gene Expression Omnibus (GEO) repository. Therefore, we were able to incorporate these results directly into the below Eat4Genes app.

2.4. Eat4Genes app construction

We harmonized and joined the above data and embedded it in the Eat4Genes web app using Shiny (31), a framework for easily implementing web applications based entirely on R [20] and allowing users to interactively query and visualize data. It is modeled as an interactive webpage that serves as a food guide to help treat or prevent specific conditions based on the targeting of key genes. The prototype app has been publicly deployed (32) and its source code and DRGT dataset are available *via* a public github repository (33).

The app build strategy included home page construction with the option to select dietary suggestions for either a specific condition or specific gene through drop-down menus. For the "By Condition/ Disease" selection, four sub-menus then appear including Food Guide, Targeted Genes, Full Report, and Data Sources. To view results for the "By Gene" selection, two sub-menus are available including Food Guide and Data Sources. For visualizations, bar charts and bubble charts are provided as choices. The package used to create this is *highcharter* (34), an R-based wrapper of the Highcharts (35)



Javascript library. Overall, the app is organized so that the main results are provided on the second page that the user sees; as the user advances through sub-pages, higher-level details based on their selections are provided. The main results page also has two different visualizations for the user to choose from as well as text results to accommodate either lay or scientifically-knowledgeable viewers.

2.5. App ranking system

The goal of the ranking system is to assess the likelihood that users will potentially achieve a desired risk gene modulation with app selected dietary agents. At this time and at the most basic level, our rankings are based - from highest to lowest - in the order human whole food oral ingestion, whole food extract (such as extra virgin olive oil) oral ingestion, purified dietary supplement oral ingestion, cell culture studies, and cell culture studies with higher, less physiologically-relevant dietary supplement concentration. That is, clinical trials in which humans ingest nutrients and then have their changes in gene expression analyzed are, in general, considered the highest quality studies because their results are most likely to translate into practice. In vitro human studies (that is, studies of how nutrients change gene expression in human cell lines) are also considered but do not necessarily translate into in vivo effects so are considered of lesser value. In addition, the extent of each fold modulation (effect size) and associated statistical significance also contribute to our rankings, with modulations of p < 0.05 given more weight than p > 0.05. Independent duplicate studies with the same nutrient demonstrating the same direction of modulation are also rated higher although there are presently a very limited amount of such studies. The heuristics used in the relative rankings are given in github (30) with sufficient detail that they can easily be improved upon and even replaced in future research while preserving all functionality of Eat4Genes. Given the lack of human in vivo ingestion studies, we are not able to construct a more meaningful detailed numeric ranking system at this time and thus, consider this above relative ranking as a basic introductory guide. Nonetheless, since this is such an important consideration for translating our dietary guide to human usage, we are establishing this basic relative ranking for our current Eat4Genes app prototype with the caveat that it can be expanded upon over time (See Discussion).

2.6. Statistical analyses

Effect sizes and statistical analyses were obtained from each mined source; i.e., these gene expression datasets were directly downloaded from each study. Experimental designs varied and included microarray, qPCR and RNA sequencing but were uniformly reported as normalized data using reference controls. For our proposed prototype ranking system for presentation of DRGT results, these data were sorted by effect sizes and correlate p values presented without filtering, with higher and lower values, respectively, prioritized. An effect size versus p value plot is also included in the app Full Report to highlight the most prominent and significant gene expression modulations. Cohort sizes and time of test diet administration for each study are presented in both tables and underscore the wide range of experimental designs.

3. Results

3.1. Bioinformatic mining

Fifty-one human healthy dietary agent ingestion studies were identified in the examined databases that met our qualifying criteria. Of

these, 37 were human whole food or whole food extract studies as listed in Table 1 (36-70). These include 18 different whole foods and extracts (out of the 41 whole food items searched). Some of these studies included multiple timepoints, increasing the usable data. GEO and/or PubMed databases contained all such data; i.e., this data was not scattered throughout the various databases utilized. Despite varying conditions (e.g., time of test diet administration), the number of modulated genes for those studies examining whole genome expression was reasonably consistent (1,061±227 SEM). Whole food human ingestion studies reported to modulate genes included grape, Brazil nuts, walnuts, hazelnuts, pistachios, soy, broccoli, yogurt, blueberries, bilberries, garlic, kiwi, and fruit and vegetable blend concentrate (36, 39, 42-47, 49, 51-55, 64-67). Whole food extract human ingestion studies reported to modulate genes included grape extract, green tea extract, soy extract, olive oil, broccoli extract, orange juice, Bergeris vulgaris juice, and apple and blueberry juice (37, 38, 40, 41, 43, 48, 50, 56-63, 68-70). In addition, purified bioactive phytochemicals with gene modulatory effects were identified from 14 independent studies (63, 71-83). They included curcumin, quercetin, resveratrol, EGCG (epigallocatechin gallate), genistein, soy isoflavones (genistein, daidzein, glycitein), DIM (3,3'-diindolylmethane), sulforaphane, and hesperidin (Table 2). Modulated gene expression was observed in a variety of cells/tissues in these studies including peripheral blood mononuclear cells (PBMCs), white blood cells, whole blood, blood monocytes, breast cancer biopsies, prostate cancer biopsies, nipple aspirate fluid, rectal biopsies, muscle biopsies, nasal lavage cells, blood lymphocytes, and bronchoscopy cells. In addition, we identified 96 key risk genes for a wide range of pathologies (e.g., HMGCR for Hypercholesterolemia) for our app.

3.2. Bioinformatic mining: *in vivo* versus *in vitro* and ranking

Although these dietary human ingestion studies were enough to construct our below Eat4Genes app, our mining also revealed a surprising modest number of studies translatable to human in vivo prior to filtering, underscoring the need for more such studies. Instead, beyond the Table 1 whole food-related studies, most dietary related gene expression studies found used human cells in culture as are well summarized in NutrigenomeDB (15), many at non-physiological concentrations of dietary agents. Even the above 14 human in vivo ingestion studies with purified phytonutrient supplements are of more questionable value given their typical poor bioavailability in vivo, their uncertain long-term effects as compared with whole foods, and their high concentrations in some cases. Based on this, we prioritized our mined studies as detailed in the Methods "Ranking" section. Exact rankings are not possible at this time given the lack of in vivo data such as confirmatory studies by independent laboratories carried out under similar conditions. Nonetheless, our "relative" ranking system provides a prototype foundation for an important DRGT issue, and one that will be improved and refined over time as additional clinical studies are performed.

3.3. Eat4Genes app implementation

Figure 2 shows the basic structure of Eat4Genes. Users first enter a home page that describes the app, then obtain nutrient suggestions

TABLE 1 Human whole food or whole food extract ingestion gene expression studies.

Food type	Diet time	Cell/tissue	N	References
Grapes	A weeks PBMCs 6 1,2,4,12 h blood lymphocytes 6 8 weeks whole blood 13 3 h and PBMCs 20 4 weeks		(36)	
	1,2,4,12h	blood lymphocytes	6	(37)
	8 weeks	whole blood	13	(38)
		PBMCs	20	(39)
	6–12 months	PBMCs	6	(40)
	8 weeks	muscle biopsies	38	(41)
	9 weeks	whole blood	10	(42)
Nuts	6 weeks	rectal biopsies	9	(43)
	2-3 weeks	breast cancer/normal biopsy	5	(44)
	4 weeks	whole blood	22	(45)
	6 weeks	whole blood	12	(46)
	4 months	pistachios	49	(47)
Soy	7–30 days	breast cancer biopsies	51	(48)
	8 weeks	PBMCs	18	(49)
Broccoli	4–8 weeks	prostate biopsies	48	(50)
	3 days	nasal lavage cells	5	(51)
Yogurt	9 weeks	PBMCs	30	(52)
	2,4,6 h	whole blood	6	(53)
	2,4,6 h	whole blood	7	(54)
	8 weeks	PBMCs	25	(55)
Olive oil	4 h	PBMCs	12	(56)
	4 h	PBMCs	12	(56)
	3 weeks	PBMCs	18	(57)
	3 weeks	PBMCs	18	(58)
	5 h	PBMCs	13	(59)
	6 h	PBMCs	6	(60)
,	3 weeks	PBMCs	10	(61)
	4 h	PBMCs	20	(62)
Other				
Orange juice	4 weeks	white blood cells	10	(63)
Blueberries	4 weeks	PBMCs	40	(64)
Bilberries	8 weeks	PBMCs	27	(65)
Garlic	3 h	whole blood	17	(66)
Green tea extract	6 weeks	rectal biopsies	11	(43)
Kiwi	8 weeks	whole blood	10	(67)
Berberis juice	8 weeks	whole blood	40	(68)
Fruit/veg juice	8 weeks	whole blood	28	(69)
Apple juice	4 weeks	lymphocytes	143	(70)

PBMCs, peripheral blood mononuclear cells; ${\it N}$ refers to the study participant number.

either for a condition by selecting *By Condition/Disease* or for a specific gene by selecting *By Gene*. Subsequent results are presented in four views: *Food Guide, Targeted Genes, Full Report,* and *Data Sources*. In summary:

• Home Page: the user first sees the Home page. The left panel contains our mission statement, which is also the introduction to

TABLE 2	Human purified phytochemical ingestion gene expression
studies.	

Dietary agent	Diet time	Cell/tissue	N	References
Curcumin	0–12 h	white blood cells	12	(71)
DIM	4–6 weeks	white blood cells	13	(72)
EGCG/RES	12 weeks	SAT abdominal sub-Q	25	(73)
Genistein	3–6 weeks	prostate biopsies	10	(74)
	84 days	PBMCs	20	(75)
	1 month	prostate tissue	14	(76)
Hesperidin	4 weeks	white blood cells.	10	(63)
Isoflavones	6 months	nipple aspirate	49	(77)
Quercetin	2 weeks	blood monocytes	3	(78)
	12 weeks	PBMCs	78	(79)
Resveratrol	12 weeks	adipose/skeletal tissue	15	(80)
	30 days	muscle	10	(81)
	2 months	PBMCs	46	(82)
Sulforaphane	6 weeks	bronchoscopy cells	29	(83)

EGCG, epigallocatechin gallate; DIM, 3,3'-diindolylmethane; RES, resveratrol; PBMCs, peripheral blood mononuclear cells; N refers to the study participant number. this paper. The right column of the home page presents some statistical evidence for the value of our food guide.

• By Condition Page: users can search for results based on a specified condition or disease selected through a drop-down menu. Results will then show all of the nutrients that modulate the expression of key risk genes and in a direction that benefits a particular condition. This page has four sub-menus: Food Guide, Targeted Genes, Full Report, and Data Sources. In summary:

Food Guide Page: the left panel of the Food Guide page shows the dietary nutrients suggested for each health condition classified by category. Beneath that, there are instructions on how to navigate the page and a brief explanation of the rankings. On the right side, the user is shown the visualization model with interaction instructions. Underneath the main section of the page, the user can view more information on the food guide in table form, including the nutrient, the ranking, the category, a brief description, and a link to an external webpage.

Targeted Genes Page: the main result of the Targeted Genes page is a table showing the matches of key risk genes for the condition. It contains, for each matching gene: the gene, the direction of modulation, the nutrient, the ranking, and the type. On the left side of the page, a panel shows the user's information about the table. It explains up and down regulation of gene expression. It also shows the user the key risk genes found in the Eat4Genes database for the condition they have selected.

Full Report Page: the Full Report provides a summary of the data given to the user on the app in more detail, intended for healthcare providers and others interested in a more in-depth review of the data pooled to create the food guide.

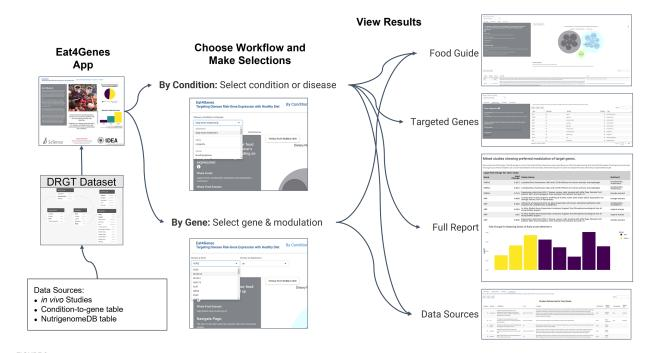


FIGURE 2

Eat4Genes App Flow. DRGT data are used as the basis for the DRGT Dataset that is the foundation of the Eat4Genes App followed by choosing a workflow, selecting a condition or gene and modulation, and viewing results. All app selections shown are illustrated using thumbnails.

Data Sources Page: this page provides the user with the studies referenced for the food guide that they have received. Here the user can see, for each study: the ranking, the nutrient, the name of the study, a link to the study, a brief summary, whether the study was *in vitro* or *in vivo*, the type of nutrient, the concentration of the nutrient used in the study, and the sample size of the study.

- By Gene Page: the users have the option to search for results by specifying a gene and desired expression direction: up or down. The results show only the nutrients that affect that gene's expression in that specified direction. This page has two sub-menus: food Guide and Data Sources. These pages have the same above layouts as their counterparts in the By Condition page.
- About Page: this page provides the user with a summary of the purpose of the Eat4Genes app, an explanation of the ranking system, and our defined food type categories (whole foods, whole food extracts and phytochemicals).

To make results accessible to a wider audience, Eat4Genes provides visualizations of the Food Guide section as bar charts or bubble charts to enable a choice of views. In the bubble chart, the size of each circle is based on the ranking value. To show users the different types of recommended nutrients, the app uses a hierarchical packed bubble graph, which groups the bubbles by category. When the user hovers over a bubble, the name of the nutrient, a small image, the ranking, and a description with important information about the nutrient are shown. When the user clicks on the bubble, they are directed to a website with more nutritional information.

Eat4Genes is also targeted to two different demographics: (1) lay users seeking only basic details, such as less technically-knowledgeable patients or community members, and (2) those seeking more details, such as healthcare providers, technically-knowledgeable patients, and biomedical researchers. This added detail is provided in the optional Full Report menu. It was added based on feedback recommendations from our Usability survey (N=17), which was otherwise positive about the app outlay.

3.4. Patient consultation scenario

We illustrate the utility of the app in two usage scenarios within the limitations of our current prototype app as discussed below. In the first scenario, someone diagnosed with hypertension, or a healthcare professional on their behalf, consults the Eat4Genes app to obtain dietary guidance as a complement or alternative to pharmaceuticals. On the app's home page, two workflow options are presented: search by a condition or search by a specific gene. Since this user is searching by a condition, the *By Condition/Disease* option is selected at the top of the page and the user is prompted to select their health condition.

On the next page, the Food Guide sub-menu page first appears and on the left side, the user sees a list of the dietary nutrients sorted by category (Figure 3). On the right-hand side, the user sees a plot of the suggested foods, ordered by ranking, and colored by nutrient category. For this scenario, orange juice, egg yolks, soy, soy oil and rosemary are among the top suggested foods. The user can then download an image file of their results if desired (Figure 4A). At the bottom of this page, a table of results used to create the food plots can



Identification of nutrients found to modulate key risk genes starting from disease selection. As a patient consultation scenario example, someone with hypertension consults the app and first chooses the search By Condition/Disease option. The next page Food Guide sub-menu page then appears showing a list of dietary agents found to modulate the expression of key hypertension-associated risk genes, sorted by category.

be viewed and, in the case of a healthcare professional user, this information used to explain the food guide to their patient.

For some users the interactive bubble view, annotated with additional information, may be more effective and compelling. From Food Guide, the user simply selects Bubble View to view nutrients in the form of a bubble plot on the right-hand side (Figure 4B). Each category can also be clicked to remove or emphasize; e.g., the "Phytochemicals" category can be clicked to remove it such that only whole foods and whole food extracts are now displayed. Larger bubbles represent the relatively stronger suggestions and the nutrients are sorted by category. The user can also hover over a given nutrient for additional mouseover information; e.g., hovering over orange juice reveals the nutrient name, a small image, the relative ranking, and a brief description (Figure 5). Clicking on the bubble opens a new tab with even more information. All plots can also be downloaded.

The user can next explore which hypertension-associated key genes were targeted by these foods on the Targeted Genes sub-menu page. Both upregulated gene expressions (e.g., NOS3) and downregulated gene expressions (e.g., ACE) are shown here for this hypertension example with nutrient and ranking information also provided (Figure 6). Finally, the user can access the evidence behind the dietary suggestions by navigating to the Data Sources sub-page. Figure 7 shows the Data Sources table generated for hypertension that includes basic information about each study, the study title, and links to the published paper. Here the provider sees that the results are based on 14 studies, two in vivo and twelve in vitro. The top in vivo study examined orange juice as a potential protective agent for cardiovascular diseases (63), making it more likely to be directly relevant for hypertension. The second in vivo study examined gene expression differences caused by soy in patients with breast cancer (48). An eventual judgement would eventually be needed as to whether a study such as this (e.g., using a cancer patient study population) is relevant to address hypertension for the patient being considered. Relative to this, we emphasize that we are describing an app prototype in this manuscript and so throughout, carefully use the word "guide" instead of "recommendation." The latter word is not yet warranted through use of the current app and will require, among other things, additional confirmational studies by independent labs

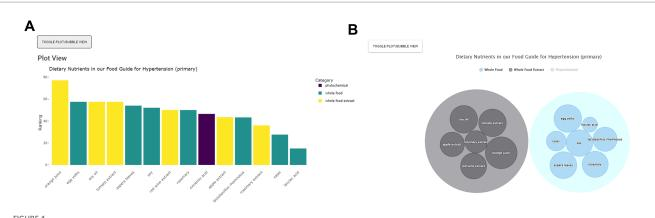
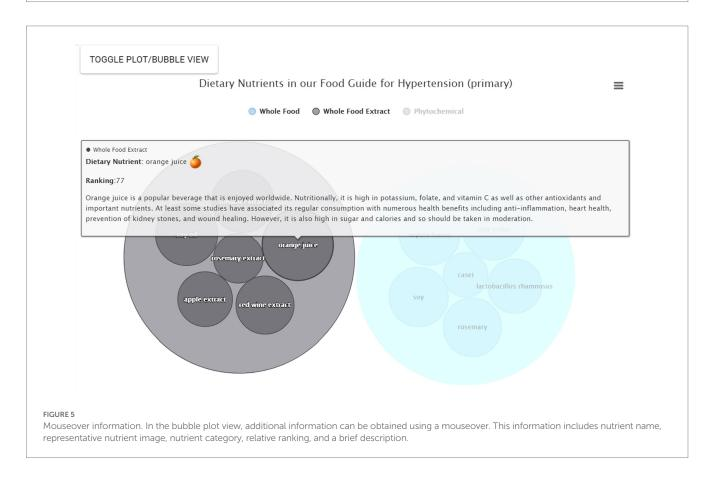


FIGURE 4

Food Guide bar (A) and bubble (B) plots showing suggested foods for hypertension along with their rankings and categories. As per Figure 3, the Food Guide sub-menu page first appears after Homepage "By Condition/Disease" selection. The subsequent Food Guide sub-menu view includes right side plots of optional hypertension dietary nutrients. These are viewable as either bar or bubble plots through the toggle view option.



and determination of how representative gene expression response to a given nutrient for anyone compares to studies of those with existing pathologies such as the above soy example.

3.5. Researcher scenario

We now consider a second scenario in which the user is a research scientist studying a particular gene, e.g., the hypertension risk gene ACE (57). This scenario could also apply to patients who know the aberrantly expressed condition gene responsible for their pathology (e.g., ERBB2/Her2 for women with Her2-dependent breast cancer). For a researcher, this could help them consider translationally-relevant human dietary intervention studies, which nutrients to include in these studies relative to their research gene or health condition of interest, and to hypothesize how their app findings could be translated into practice through diet for further study. For ACE and hypertension, they could use the app to determine which nutrients may have a beneficial gene expression modulation (reduction in the case of ACE) to potentially treat hypertension.

Navigating to the top of the homepage, they would select the By Gene option. The user will then be given the option to search

CSV	Excel	PDF				Search:	
Gene		Expression	Nutrient	÷	Ranking 🗸	Туре	
AGTR1		\checkmark	cinnamic acid		45	phytochemical	
ACE		\checkmark	orange juice		78	whole food extract	
AGTR1		\checkmark	soy		53	whole food extract	
ACE		\checkmark	soy oil		50	whole food extract	
EDN1		\checkmark	red wine extract		50	whole food extract	
EDN1		\checkmark	rosemary		50	whole food extract	
EDN1		\checkmark	tomato extract		50	whole food extract	
EDN1		\checkmark	aspera leaves		45	whole food extract	
NOS3		↑	aspera leaves		45	whole food extract	
EDN1		\checkmark	rosemary extract		30	whole food extract	

FIGURE 6

Summary table on the Targeted Genes sub-menu page. Key risk genes for a given disease, in this case hypertension, are listed here along with nutrients that modulate their expression. This information also includes the direction of gene expression modulation, nutrient category and ranking.

	Studies Referenced for Food Guide								
Ranking 🗸	Nutrient 🗧	Study Name ϕ	Link ¢	Summary 0	In vitro / In vivo	Type of Nutrient			
78	orange juice	Hesperidin Displays Relevant Role in the Nutrigenomic Effect of Orange Juice on Blood Leukocytes in Human Volunteers: A Randomized Controlled Cross-Over Study	https://bit.ly/3iahOYj	A study was conducted on three groups of volunteers, who consumed 500 ml orange juice, 500 ml control drink + hesperidin, and 500 ml control drink + placebo respectively, during 3 4-week periods, it turned out that the alteration of 342 gene expressions was caused by orange juice consumption and hesperidin also led to changes in expressions of 1819 genes. The results suggested that orange juice, with hesperidin involved, can protect people from cardivacular disease. Similar features include p-value and fold change.	in vivo	whole food extract			
53	soy	The effects of soy supplementation on gene expression in breast cancer: a randomized placebo- controlled study	https://bit.ly/3lBt7L6	This study examine the effects of soy supplements on breast cancer related genes.	in vivo	whole food extract			
50	red wine extract	Treatment of cultured human aortic endothelial cells with oligomeric procyanidins extracts	https://nutrigenomedb.org/	Each experiment used cells from one donor. Treatment conditions were: control medium, cranberry extract (CRE), grape seed extract (GSE), and red wine extract (RWE).	in vitro	whole food extract			
50	rosemary	Modulation of gene expression induced by supercritical fluid rosemary extract in colon cancer cells	https://bit.Jy/3MWmnTH	Supercritical rosemary extract (containing 16 90% carnosic acid, 190% carnosol and 13.59% volatile compounds) showed antitumor activity on colon cancer cells in vitro. We breaked colon cancer cells with the extract and we employed whole genome microarray expression profiling to identify genes potentially involved in its antitumor mechanism of action.	in vitro	whole food extract			
50	egg yolks	Effect of fatty acids from CLA-enriched egg yolk on MCF-7 adenocarcinoma cells	https://nutrigenomedb.org/	Six-condition experiment: CLA, KT, cis9,trans11-CLA, trans10,cis12-CLA, KT+cis9,trans11-CLA and KT+trans10,cis12-CLA vs MCF-7 adenocarcinoma cell line. Two control of expreriment. Three biological replicates and three technical replicates.	in vitro	whole food			
50	tomato extract	Expression data from MCF-7 breast cancer cells treated with Wild Type Tomato fruit extract (WT) and transgenic lines tomato fruit extract (L6 and L7)	https://bit.ly/36uoiyd	MCF-7 breast cancer cells were incubated with wild type (VIT) tomatofruit extract (1 ug/ml), line 6 (L6) transgenic line tomato fruit extract (1 ug/ml) and line 7 (L7) transgenic line tomato fruit extract (1 ug/ml) for 24 hours and selected for RNA extraction and hybridization on Affymetrix microarrays. cell earthr responses	in vitro	whole food extract			
50	soy oil	Effect of DHA enriched fish oil on human placental cells	https://nutrigenomedb.org/	This set contains 12 arrays culture experiments. 4 controls, 4 treated with DHA-enriched fish-oil emulsion, 4 treated with soy-oil emulsion.	in vitro	whole food extract			
45	cinnamic acid	Gene expression profiles of MCF7 cells treated with traditional Chinese medicine components	https://bit.ly/3tiUwW0	Currently, we produced the gene expression profiles of MCF7 cells to 102 different molecules in TCMs, vehicle control (DMSO), and mixture of four compounds (tamshinone ILA, salvianic acid A sodium, protocatechuic aldehyde, salvianolic acid B). Two biological replicates for each group and the data set includes profiles for 212 samples.	in vitro	phytochemica			
45	aspera leaves	In Vitro Global Gene Expression Analyses Support the Ethnopharmacological Use of Achyranthes aspera	https://bit.ly/3KPJEov	Examining of the global gene expression changes in cultured human pancreatic cancer cells effected by the extract of A. aspera leaves. Comparison of cells treated for 24, 48 and 72 hours with the respective controls (untreated) allowed to select key genes that may be of interest as a response markers.	in vitro	whole food extract			
30	rosemary extract	Rosemary polyphenols induce unfolded protein response and changes in cholesterol metabolism in colon cancer cells	https://bit.ly/3MYBEU3	Transcriptome analysis of RNA samples from HT-29 colon cancer cells untreated or treated with rosemary extract and carnosic acid for 24 hours. Three biological reglicates were included in the experiment.	in vitro	whole food extract			

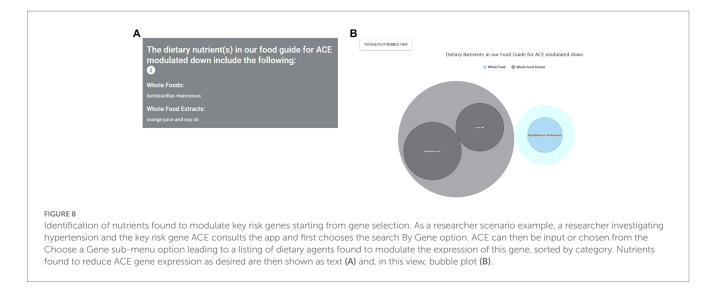
FIGURE 7

Summary of studies on the Data Source sub-menu page. Information on the research study including links, study name and summary are available on this page, along with modulating nutrient, nutrient category and ranking.

for a specific gene, either by typing it in or scrolling down the list of genes, and can also indicate their desired gene expression modulation (up or down). This in turn leads to the sub-page "Food Guide" again, but this time the results use only the ACE gene to identify healthy dietary agents that down modulate its expression. These results are listed in the panel on the left side of the page (Figure 8). The researcher now sees nutrients associated with down modulation of ACE. In the bubble chart (Figure 8), the researcher can see each nutrient, as well as the strength of evidence for this nutrient, as displayed by both the relative ranking and the size of the nutrient's bubble. The researcher can also use the toggle button to see results in the plot view. This researcher will likely also want to read the original data studies using the Data Sources sub-page as above for the patient consultation scenario.

4. Discussion

Eat4Genes represents a significant first step towards translating the DRGT approach into a clinical deliverable in the form of a dietary guide for healthcare providers, patients, researchers, and the general community. Toward this end, we have carried out a large scale bioinformatic mining of data from multiple public gene expression databases to compile a list of genes modulated by numerous dietary



nutraceuticals with a documented history of health benefits. The prototype DRGT dataset is available as an expandable resource for DRGT research and applications. The prototype Eat4Gene app enables users to find dietary guidance by condition or by genes with visualizations that show the findings along with the scientific evidence supporting them.

The prototype Eat4Genes dataset and app serve as a foundation for future work on a dietary treatment guide for patients. It is the first dietary app, to our knowledge, to focus on how whole foods change gene expression beneficially for conditions based on key health condition risk genes supported by rigorous scientific studies. This resource is an extension of the digital web model created by Martin-Hernandez et al. (15) and Zheng et al. (16).

Eat4Genes also provides a basic foundation for dietary suggestion ranking and its use in Eat4Genes. We emphasize that implementation of exact ranking is not possible until a significant number of quality in vivo clinical studies are carried out that confirm dietary suggestions, both at the level of target gene modulation and associated health benefit. There are simply not close to this number of available such studies - including replicated studies by independent groups - at this time. Nonetheless, we herein provide a useful strategy for such a ranking system that is a "relative" ranking at this time and based on comparing and prioritizing studies of interest. Thus, our present app numbers are not useful per se as absolute indictors of a study's ranking but rather in comparison with other studies. For example, on a 1-100 scale, a present ranking of 90 means that this study compares well with other available studies based on criteria presented in the methods section. In the future, we envision that a 90 ranking would no longer be a relative assessment but rather a stand-alone value indicating excellence as assessed by numerous criteria, some not even available yet to us. These criteria would include present prioritized categories (i.e., with human whole food ingestion at the top and cell culture studies with high nutrient concentration as the bottom as well as study p values, gene modulation effect sizes, and independent lab verification of observed nutrient gene expression modulations) plus future data from many more independent lab verification studies of observed nutrient gene expression modulations; comparison of healthy individual study gene expression results to those where the study subjects have pathologies; comparative dietary agent concentration(s) and quantity range; sample size (already partially addressed by statistical significance analysis); prioritization of greater gene expression modulations; epidemiological study comparisons; and the inclusion of rodent studies although as lower prioritized studies.

In addition to patient/healthcare professional/general community value, Eat4genes also supports scientists interested in translational research. These researchers can refer to our app for identification of healthy dietary agents that modulate their research gene(s) and condition(s) of interest. If such dietary agents are found, and they modulate a given gene of interest in the right direction, they have the potential of providing future therapeutic benefit for patients. This provides a new potential line of research for investigators, such as basic preliminary studies to see if the modulation identified in our app also occurs in a relevant cell culture line or *in vivo* model of interest and, if successful, follow-up clinical-related studies.

It is also important to consider food matrix contributions to any *in vivo* dietary response, whether it's whole food or purified botanicals. The food matrix refers to the complex physical and chemical interactions of compounds present in food and how this affects bioavailability (5, 18). Thus, whole food effects vary depending upon the mixture of ingested foods. Purified dietary supplement effects and bioavailability would also vary depending on the either synergistic or antagonistic effects of whole foods taken with them, or if they are taken without food. How this impacts our gene expression endpoint will require future controlled studies focused on specific botanical compounds taken in combination with different whole foods.

The main limitation to our approach thus far is as mentioned above: a limited pool of public database human ingestion studies to draw from such that the present app is a prototype that emphasizes "suggested" diets rather than "recommended" ones. To progress to our goal of a dietary recommendation app, improved ranking confidence is required. Another limitation is that this approach is tailored to conditions that are caused by aberrant expression or activity of one or a small number of key risk genes. Polygenic diseases would be difficult to treat this way due to the need for many modulating dietary agents. Nonetheless, many conditions fit this "small number of key risk genes" description as evidenced by the many single genes targeted by pharmaceutical drugs. That said, it is important to emphasize that nutrition should not be a replacement to necessary and rational pharmacological treatment. It is also important to note that in addition to increasing the intake of healthy foods, app users should control the consumption of unhealthy and pervasive hyper-palatable foods including saturated fat or refined carbohydrates. Relative to this, it is worth noting that while our approach is skewed toward healthy diet due to all the associated "general" health benefits, even unhealthy diets modulate gene expression and in some cases, could be beneficial by modulating the expression of key disease-associated genes in the desired direction.

In conclusion, an interactive dietary guide app prototype has been constructed towards translating our DRGT strategy into an innovative, low-cost, healthy, and readily translatable public resource to improve health. To maximize the potential effectiveness of food suggestions, the app emphasizes mined public database data using human whole food ingestion, and is intended to eventually aid patients, healthcare providers, community and researchers in treating and prevent numerous health conditions. To underscore its utility, user scenarios from physician or patient and researcher perspectives are included. Our intent is that the prototype app presented in this paper is a valuable first step that sets the stage for its future expansion and development through (1) the continued addition of future diet and gene expression study data, and (2) the addition of data from clinical studies on specific foods targeting specific key disease genes carried out as guided by our app. In addition to the need of these two future developments, and depending upon future technology and cost, (3) successful future implementation of our app for treating pathologies for a given individual will most preferably include that individual assess their specific response to a healthy diet suggestion from our app; i.e., not all individuals will respond to diet the same way as our summarized mined data.

Data availability statement

The original contributions presented in the study are included in the article/supplementary material, further inquiries can be directed to the corresponding author.

References

1. Hajat C, Stein E. The global burden of multiple chronic conditions: a narrative review. *Prev Med Rep.* (2018) 12:284–93. doi: 10.1016/j.pmedr.2018.10.008

2. Vincent RS. The high cost of prescription drugs: causes and solutions. Blood Cancer J. (2020) 10:71. doi: 10.1038/s41408-020-0338-x

3. Ctrs for Medicare & Medicaid Services. (2021). Historical. (Accessed May 12, 2022) Available at: https://www.cms.gov/Research-Statistics-Dataand-Systems/Statistics-Trends-and-Reports/NationalHealthExpendData/NationalHealthAccountsHistorical

4. Saxena AR, Ilic Z, Sripada V, Crawford DR. Lower concentrations of curcumin inhibit Her2-Akt pathway components in human breast cancer cells, and other dietary botanicals potentiate this and lapatinib inhibition. *Nutr Res.* (2020) 78:93–104. doi: 10.1016/j.nutres.2020.05.007

5. Bagyi J, Sripada V, Aidone AM, Lin HY, Ruder EH, Crawford DR. Dietary rational targeting of redox-regulated genes. *Free Radic Biol Med.* (2021) 173:19–28. doi: 10.1016/j.freeradbiomed.2021.07.021

6. Hushmendy S, Jayakumar L, Hahn AB, Bhoiwala D, Bhoiwala DL, Crawford DR. Select phytochemicals suppress human T-lymphocytes and mouse splenocytes suggesting their use in autoimmunity and transplantation. *Nutr Res.* (2009) 29:568–78. doi: 10.1016/j.nutres.2009.08.003

Author contributions

Author contributions to the manuscript include web design and construction and data preparation by MF, JC, and ZX. Supervision of the web design and construction and data preparation by JE and KB. Dietary study data mining by VS. Data mining, creation of the dietary rational gene targeting strategy, dietary study data compilation, and assisting supervision of the web design and construction by DC. All authors contributed to the article and approved the submitted version.

Funding

This work was supported by the Bender Scientific Fund, the Wildermuth Foundation, and the Institute for Data Explorations and Applications at Rensselaer Polytechnic Institute.

Acknowledgments

We thank Tamia Brefo, Jeffrey Chai, Jessica Coco, Shathni Ravindrababu, and Natasha Rosa for their contributions to the original app and database preparation as part of the RPI Data Analytics Research class.

Conflict of interest

The authors declare that the research was conducted in the absence of any commercial or financial relationships that could be construed as a potential conflict of interest.

Publisher's note

All claims expressed in this article are solely those of the authors and do not necessarily represent those of their affiliated organizations, or those of the publisher, the editors and the reviewers. Any product that may be evaluated in this article, or claim that may be made by its manufacturer, is not guaranteed or endorsed by the publisher.

7. Zmijewski PA, Gao LY, Saxena AR, Chavannes NK, Hushmendy SF, Bhoiwala DL, et al. Fish oil improves gene targets of down syndrome in C57BL and BALB/c mice. *Nutr Res.* (2015) 35:440–8. doi: 10.1016/j.nutres.2015.02.007

8. Lila MA. From beans to berries and beyond: teamwork between plant chemicals for protection of optimal human health. *Ann N Y Acad Sci.* (2007) 1114:372–80. doi: 10.1196/annals.1396.047

9. Tasneem S, Liu B, Li B, Choudhary MI, Wang W. Molecular pharmacology of inflammation: medicinal plants as anti-inflammatory agents. *Pharmacol Res.* (2019) 139:126–40. doi: 10.1016/j.phrs.2018.11.001

10. Mehta J, Rayalam S, Wang X. Cytoprotective effects of natural compounds against oxidative stress. *Antioxidants*. (2018) 7:147. doi: 10.3390/antiox7100147

11. Khurana S, Venkataraman K, Hollingsworth A, Piche M, Tai TC. Polyphenols: benefits to the cardiovascular system in health and in aging. *Nutrients.* (2013) 5:3779–827. doi: 10.3390/nu5103779

12. Chen D, Milacic V, Chen MS, Wan SB, Lam WH, Huo C, et al. Tea polyphenols, their biological effects and potential molecular targets. *Histol Histopathol.* (2008) 23:487–96. doi: 10.14670/HH-23.487

13. Kirk D, Catal C, Tekinerdogan B. Precision nutrition: a systematic literature review. *Comput Biol Med.* (2021) 133:104365. doi: 10.1016/j.compbiomed.2021.104365

14. Moore DC, McVey GN. Cost savings analysis and toxicity audit of a bevacizumab dose rounding policy at a community cancer center. *J Oncol Pharm Pract.* (2018) 24:42–6. doi: 10.1177/1078155216675517

15. Martín-Hernández R, Reglero G, Ordovás JM, Dávalos A. NutriGenomeDB: a nutrigenomics exploratory and analytical platform. Database (Oxford) (2019). baz097 p.

16. Zheng T, Ni Y, Li J, Chow BKC, Panagiotou G. Designing dietary recommendations using system level interactomics analysis and network-based inference. *Front Physiol.* (2017) 8:753. doi: 10.3389/fphys.2017.00753

17. Manach C, Scalbert A, Morand C, Rémésy C, Jiménez L. Polyphenols: food sources and bioavailability. *Am J Clin Nutr.* (2004) 79:727–47. doi: 10.1093/ajcn/79.5.727

18. Yang M, Koo SI, Song WO, Chun OK. Food matrix affecting anthocyanin bioavailability: review. *Curr Med Chem.* (2011) 18:291–300. doi: 10.2174/092986711794088380

19. Liu RH. Health benefits of fruit and vegetables are from additive and synergistic combinations of phytochemicals. *Am J Clin Nutr.* (2003) 78:517S–20S. doi: 10.1093/ajcn/78.3.517S

20. Kundur S, Prayag A, Selvakumar P, Nguyen H, McKee L, Cruz C, et al. Synergistic anticancer action of quercetin and curcumin against triple-negative breast cancer cell lines. *J Cell Physiol.* (2019) 234:11103–18. doi: 10.1002/jcp.27761

21. Chandra S, Sah K, Bagewadi A, Keluskar V, Shetty AR, Naik Z. Additive and synergistic effect of phytochemicals in prevention of oral cancer. European journal of. *Gen Dent.* (2012) 1:142–7. doi: 10.4103/2278-9626.105354

22. Edgar R, Domrachev M, Lash AE. Gene expression omnibus: NCBI gene expression and hybridization array data repository. *Nucleic Acids Res.* (2002) 30:207–10. doi: 10.1093/nar/30.1.207

23. Ntnl Libr for Medicine Ntnl Ctr for Biotech Info. (2022). PubMed. (Accessed April 8, 2022) Available at: https://pubmed.ncbi.nlm.nih.gov/

24. Google scholar. (2022) (Accessed April 8, 2022) Available at: https://scholar.google.com/

25. U.S. Library of Medicine. (2022). ClinicalTrials.gov. (Accessed April 8, 2022) Available at: https://clinicaltrials.gov/

26. Cochrane. (2022). Cochrane library. (Accessed April 8, 2022) Available at: https://www.cochranelibrary.com/

27. European Molecular Biology Laboratory. (2022). EMBL's European bioinformatics institute. (Accessed April 8, 2022) Available at: https://www.ebi.ac.uk/

28. Ntnl Ctr for Biotech Info (US). (2022). About GEO2R. (Accessed May 14, 2022) Available at: https://www.ncbi.nlm.nih.gov/geo/info/geo2r.html

29. Ntnl Ctr for Biotech Info (US). (1998). Genes and disease. Ntnl Ctr for Biotech Info (US) Available at: https://www.ncbi.nlm.nih.gov/books/NBK22183/

30. NutrigenomeDB. (2022). (Accessed May 15, 2022) Available at: https://github. com/rmartin84/NutriGenomeDB

31. Chang W, Cheng J, Allaire JJ, Sievert C, Schloerke B, Xie Y, et al. (2021). Shiny: web application framework for R. Available at: https://CRAN.R-project.org/package=shiny Rpackageversion1.7.1

32. The Rensselaer Data INCITE Program. (2022). Eat4Genes web app. (Accessed May 15, 2022) Available at: https://olyerickson.shinyapps.io/Eat4Genes/

33. The Rensselaer Data INCITE Program. (2022). Eat4Genes code and data repository. (Accessed May 15, 2022) Available at: https://github.rpi.edu/DataINCITE/Eat4Genes

34. Kunst J, et al. (2022). CRAN – package highcharter. (Accessed April 1, 2022) Available at: https://cran.r-project.org/web/packages/highcharter/index.html

35. Highsoft AS. (2022). Highcharts JS JavaScript charting library. (Accessed May 10, 2022) Available at: https://www.highcharts.com/

36. Milella RA, Gasparro M, Alagna F, Cardone MF, Rotunno S, Ammollo CT, et al. Microarray data and pathway analyses of peripheral blood mononuclear cells from healthy subjects after a three weeks grape-rich diet. *Data Brief*. (2020) 29:105278. doi: 10.1016/j.dib.2020.105278

37. Baty F, Facompré M, Wiegand J, Schwager J, Brutsche MH. Analysis with respect to instrumental variables for the exploration of microarray data structures. *BMC Bioinf.* (2006) 7:422. doi: 10.1186/1471-2105-7-422

38. Milenkovic D, Vanden Berghe W, Boby C, Leroux C, Declerck K, Szarc Vel Szic K, et al. Dietary flavanols modulate the transcription of genes associated with cardiovascular pathology without changes in their DNA methylation state. *PLoS One.* (2014) 9:e95527. doi: 10.1371/journal.pone.0095527

39. Bardagiy AS, Hu Q, Giebler KA, Ford A, Steinberg FM. Effects of grape consumption on biomarkers of inflammation, endothelial function, and PBMC gene expression in obese subjects. *Arch Biochem Biophys.* (2018) 646:145–52. doi: 10.1016/j. abb.2018.04.003

40. Tomé-Carneiro J, Larrosa M, Yáñez-Gascón MJ, Dávalos A, Gil-Zamorano J, Gonzálvez M, et al. One-year supplementation with a grape extract containing resveratrol modulates inflammatory-related microRNAs and cytokines expression in

peripheral blood mononuclear cells of type 2 diabetes and hypertensive patients with coronary artery disease. *Pharmacol Res.* (2013) 72:69–82. doi: 10.1016/j.phrs.2013.03.011

41. Hokayem M, Blond E, Vidal H, Lambert K, Meugnier E, Feillet-Coudray C, et al. Grape polyphenols prevent fructose-induced oxidative stress and insulin resistance in first-degree relatives of type 2 diabetic patients. *Diabetes Care*. (2013) 36:1454–61. doi: 10.2337/dc12-1652

42. Bøhn SK, Myhrstad MCW, Thoresen M, Erlund I, Vasstrand AK, Marciuch A, et al. Bilberry/red grape juice decreases plasma biomarkers of inflammation and tissue damage in aged men with subjective memory impairment-a randomized clinical trial. *BMC Nutr.* (2021) 7:75. doi: 10.1186/s40795-021-00482-8

43. Hu Y, McIntosh GH, Le Leu RK, Somashekar R, Meng XQ, Gopalsamy G, et al. Supplementation with Brazil nuts and green tea extract regulates targeted biomarkers related to colorectal cancer risk in humans. *Br J Nutr.* (2016) 116:1901–11. doi: 10.1017/S0007114516003937

44. Elaine Hardman W, Primerano DA, Legenza MT, Morgan J, Fan J, Denvir J. mRNA expression data in breast cancers before and after consumption of walnut by women. *Data Brief.* (2019) 25:104050. doi: 10.1016/j.dib.2019.104050

45. Di Renzo L, Merra G, Botta R, Gualtieri P, Manzo A, Perrone MA, et al. Postprandial effects of hazelnut-enriched high fat meal on LDL oxidative status, oxidative and inflammatory gene expression of healthy subjects: a randomized trial. *Eur Rev Med Pharmacol Sci.* (2017) 21:1610–26.

46. Di Renzo L, Cioccoloni G, Bernardini S, Abenavoli L, Aiello V, Marchetti M, et al. A hazelnut-enriched diet modulates oxidative stress and inflammation gene expression without weight gain. *Oxidative Med Cell Longev*. (2019) 2019:1–11. doi: 10.1155/2019/4683723

47. Canudas S, Hernández-Alonso P, Galié S, Muralidharan J, Morell-Azanza L, Zalba G, et al. Pistachio consumption modulates DNA oxidation and genes related to telomere maintenance: a crossover randomized clinical trial. *Am J Clin Nutr.* (2019) 109:1738–45. doi: 10.1093/ajcn/nqz048

48. Shike M, Doane AS, Russo L, Cabal R, Reis-Filho JS, Gerald W, et al. The effects of soy supplementation on gene expression in breast cancer: a randomized placebocontrolled study. *J Natl Cancer Inst.* (2014) 106:dju189. doi: 10.1093/jnci/dju189

49. Wang J, Siegmund K, Tseng CC, Lee AS, Wu AH. Soy food supplementation, dietary fat reduction and peripheral blood gene expression in postmenopausal women – a randomized, controlled trial. *Mol Nutr Food Res.* (2011) 55:S264–77. doi: 10.1002/mnfr.201100242

50. Zhang Z, Garzotto M, Davis EW 2nd, Mori M, Stoller WA, Farris PE, et al. Sulforaphane bioavailability and chemopreventive activity in men presenting for biopsy of the prostate gland: a randomized controlled trial. *Nutr Cancer*. (2020) 72:74–87. doi: 10.1080/01635581.2019.1619783

51. Riedl MA, Saxon A, Diaz-Sanchez D. Oral sulforaphane increases phase II antioxidant enzymes in the human upper airway. *Clin Immunol.* (2009) 130:244–51. doi: 10.1016/j.clim.2008.10.007

52. Pei R, DiMarco DM, Putt KK, Martin DA, Gu Q, Chitchumroonchokchai C, et al. Low-fat yogurt consumption reduces biomarkers of chronic inflammation and inhibits markers of endotoxin exposure in healthy premenopausal women: a randomised controlled trial. *Br J Nutr.* (2017) 118:1043–51. doi: 10.1017/S0007114517003038

53. Sagaya FM, Hurrell RF, Vergères G. Postprandial blood cell transcriptomics in response to the ingestion of dairy products by healthy individuals. *J Nutr Biochem.* (2012) 23:1701–15. doi: 10.1016/j.jnutbio.2012.01.001

54. Burton KJ, Pimentel G, Zangger N, Vionnet N, Drai J, McTernan PG, et al. Modulation of the peripheral blood transcriptome by the ingestion of probiotic yoghurt and acidified milk in healthy, young men. *PLoS One*. (2018) 13:e0192947. doi: 10.1371/ journal.pone.0192947

55. Zarrati M, Shidfar F, Nourijelyani K, Mofid V, Hossein Zadeh-Attar MJ, Bidad K, et al. *Lactobacillus acidophilus* La5, Bifidobacterium BB12, and *Lactobacillus casei* DN001 modulate gene expression of subset specific transcription factors and cytokines in peripheral blood mononuclear cells of obese and overweight people. *Biofactors*. (2013) 39:633–43. doi: 10.1002/biof.1128

56. D'Amore S, Vacca M, Cariello M, Graziano G, D'Orazio A, Salvia R, et al. Genes and miRNA expression signatures in peripheral blood mononuclear cells in healthy subjects and patients with metabolic syndrome after acute intake of extra virgin olive oil. *Biochim Biophys Acta*. (2016) 1861:1671–80. doi: 10.1016/j.bbalip.2016.07.003

57. Martín-Peláez S, Castañer O, Konstantinidou V, Subirana I, Muñoz-Aguayo D, Blanchart G, et al. Effect of olive oil phenolic compounds on the expression of blood pressure-related genes in healthy individuals. *Eur J Nutr*. (2017) 56:663–70. doi: 10.1007/s00394-015-1110-z

58. Castañer O, Covas MI, Khymenets O, Nyyssonen K, Konstantinidou V, Zunft HF, et al. Protection of LDL from oxidation by olive oil polyphenols is associated with a downregulation of CD40-ligand expression and its downstream products in vivo in humans. *Am J Clin Nutr.* (2012) 95:1238–44. doi: 10.3945/ajcn.111.029207

59. Farràs M, Valls RM, Fernández-Castillejo S, Giralt M, Solà R, Subirana I, et al. Olive oil polyphenols enhance the expression of cholesterol efflux related genes in vivo in humans. A randomized controlled trial. *J Nutr Biochem*. (2013) 24:1334–9. doi: 10.1016/j.jnutbio.2012.10.008

60. Konstantinidou V, Khymenets O, Fito M, De La Torre R, Anglada R, Dopazo A, et al. Characterization of human gene expression changes after olive oil ingestion: an exploratory approach. *Folia Biol.* (2009) 55:85–91.

61. Khymenets O, Fitó M, Covas MI, Farré M, Pujadas MA, Muñoz D, et al. Mononuclear cell transcriptome response after sustained virgin olive oil consumption in humans: an exploratory nutrigenomics study. *OMICS*. (2009) 13:7–19. doi: 10.1089/ omi.2008.0079

62. Camargo A, Ruano J, Fernandez JM, Parnell LD, Jimenez A, Santos-Gonzalez M, et al. Gene expression changes in mononuclear cells in patients with metabolic syndrome after acute intake of phenol-rich virgin olive oil. *BMC Genomics*. (2010) 11:253. doi: 10.1186/1471-2164-11-253

63. Milenkovic D, Deval C, Dubray C, Mazur A, Morand C. Hesperidin displays relevant role in the nutrigenomic effect of orange juice on blood leukocytes in human volunteers: a randomized controlled cross-over study. *PLoS One.* (2011) 6:e26669. doi: 10.1371/journal.pone.0026669

64. Rodriguez-Mateos A, Istas G, Boschek L, Feliciano RP, Mills CE, Boby C, et al. Circulating anthocyanin metabolites mediate vascular benefits of blueberries: insights from randomized controlled trials, metabolomics, and nutrigenomics. *J Gerontol A Biol Sci Med Sci.* (2019) 74:967–76. doi: 10.1093/gerona/glz047

65. Kolehmainen M, Mykkänen O, Kirjavainen PV, Leppänen T, Moilanen E, Adriaens M, et al. Bilberries reduce low-grade inflammation in individuals with features of metabolic syndrome. *Mol Nutr Food Res.* (2012) 56:1501–10. doi: 10.1002/mnfr.201200195

66. Charron CS, Dawson HD, Albaugh GP, Solverson PM, Vinyard BT, Solano-Aguilar GI, et al. A single meal containing raw, crushed garlic influences expression of immunity-and cancer-related genes in whole blood of humans. *J Nutr.* (2015) 145:2448–55. doi: 10.3945/jn.115.215392

67. Bøhn SK, Myhrstad MC, Thoresen M, Holden M, Karlsen A, Tunheim SH, et al. Blood cell gene expression associated with cellular stress defense is modulated by antioxidant-rich food in a randomised controlled clinical trial of male smokers. *BMC Med.* (2010) 8:54. doi: 10.1186/1741-7015-8-54

68. Pirouzpanah S, Asemani S, Shayanfar A, Baradaran B, Montazeri V. The effects of *Berberis vulgaris* consumption on plasma levels of IGF-1, IGFBPs, PPAR- γ and the expression of angiogenic genes in women with benign breast disease: a randomized controlled clinical trial. *BMC Complement Altern Med.* (2019) 19:324. doi: 10.1186/s12906-019-2715-1

69. Williams EJ, Baines KJ, Berthon BS, Wood LG. Effects of an encapsulated fruit and vegetable juice concentrate on obesity-induced systemic inflammation: a randomised controlled trial. *Nutrients*. (2017) 9:116. doi: 10.3390/nu9020116

70. van Breda SG, Wilms LC, Gaj S, Jennen DG, Briedé JJ, Helsper JP, et al. Can transcriptomics provide insight into the chemopreventive mechanisms of complex mixtures of phytochemicals in humans? *Antioxid Redox Signal.* (2014) 20:2107–13. doi: 10.1089/ars.2013.5528

71. Cheng D, Li W, Wang L, Lin T, Poiani G, Wassef A, et al. Pharmacokinetics, pharmacodynamics, and PKPD modeling of curcumin in regulating antioxidant and epigenetic gene expression in healthy human volunteers. *Mol Pharm.* (2019) 16:1881–9. doi: 10.1021/acs.molpharmaceut.8b01246

72. Kotsopoulos J, Zhang S, Akbari M, Salmena L, Llacuachaqui M, Zeligs M, et al. BRCA1 mRNA levels following a 4-6-week intervention with oral 3,3'-diindolylmethane. *Br J Cancer*. (2014) 111:1269–74. doi: 10.1038/bjc.2014.391

73. Most J, Warnke I, Boekschoten MV, Jocken JWE, de Groot P, Friedel A, et al. The effects of polyphenol supplementation on adipose tissue morphology and gene expression in overweight and obese humans. *Adipocytes*. (2018) 7:190–6. doi: 10.1080/21623945.2018.1469942

74. Bilir B, Sharma NV, Lee J, Hammarstrom B, Svindland A, Kucuk O, et al. Effects of genistein supplementation on genome-wide DNA methylation and gene expression in patients with localized prostate cancer. *Int J Oncol.* (2017) 51:223–34. doi: 10.3892/ ijo.2017.4017

75. Niculescu MD, Pop EA, Fischer LM, Zeisel SH. Dietary isoflavones differentially induce gene expression changes in lymphocytes from postmenopausal women who form equal as compared with those who do not. *J Nutr Biochem*. (2007) 18:380–90. doi: 10.1016/j.jnutbio.2006.06.002

76. Zhang H, Gordon R, Li W, Yang X, Pattanayak A, Fowler G, et al. Genistein treatment duration effects biomarkers of cell motility in human prostate. *PLoS One.* (2019) 14:e0214078. doi: 10.1371/journal.pone.0214078

77. Khan SA, Chatterton RT, Michel N, Bryk M, Lee O, Ivancic D, et al. Soy isoflavone supplementation for breast cancer risk reduction: a randomized phase II trial. *Cancer Prev Res (Phila)*. (2012) 5:309–19. doi: 10.1158/1940-6207. CAPR-11-0251

78. Boomgaarden I, Egert S, Rimbach G, Wolffram S, Müller MJ, Döring F. Quercetin supplementation and its effect on human monocyte gene expression profiles in vivo. *Br J Nutr.* (2010) 104:336–45. doi: 10.1017/S0007114510000711

79. Khorshidi M, Moini A, Alipoor E, Rezvan N, Gorgani-Firuzjaee S, Yaseri M, et al. The effects of quercetin supplementation on metabolic and hormonal parameters as well as plasma concentration and gene expression of resistin in overweight or obese women with polycystic ovary syndrome. *Phytother Res.* (2018) 32:2282–9. doi: 10.1002/ptr.6166

80. Yoshino J, Conte C, Fontana L, Mittendorfer B, Imai S, Schechtman KB, et al. Resveratrol supplementation does not improve metabolic function in nonobese women with normal glucose tolerance. *Cell Metab.* (2012) 16:658–64. doi: 10.1016/j.cmet.2012.09.015

81. Timmers S, Konings E, Bilet L, Houtkooper RH, van de Weijer T, Goossens GH, et al. Calorie restriction-like effects of 30 days of resveratrol supplementation on energy metabolism and metabolic profile in obese humans. *Cell Metab.* (2011) 14:612–22. doi: 10.1016/j.cmet.2011.10.002

82. Seyyedebrahimi S, Khodabandehloo H, Nasli Esfahani E, Meshkani R. The effects of resveratrol on markers of oxidative stress in patients with type 2 diabetes: a randomized, double-blind, placebo-controlled clinical trial. *Acta Diabetol.* (2018) 55:341–53. doi: 10.1007/s00592-017-1098-3

83. Wise RA, Holbrook JT, Criner G, Sethi S, Rayapudi S, Sudini KR, et al. Lack of effect of Oral Sulforaphane administration on Nrf2 expression in COPD: a randomized, double-blind, placebo controlled trial. *PLoS One.* (2016) 11:e0163716. doi: 10.1371/journal.pone.0163716

84. Majdan M, Bobrowska-Korczak B. Active compounds in fruits and inflammation in the body. *Nutrients*. (2022) 14:2496. doi: 10.3390/nu14122496

85. Khalili L, TME A-E, Mallick AK, El Enshasy HA, Sayyed RZ. Nuts as a part of dietary strategy to improve metabolic biomarkers: a narrative review. *Front Nutr.* (2022) 9:881843. doi: 10.3389/fnut.2022.881843

86. Aune D, Giovannucci E, Boffetta P, Fadnes LT, Keum N, Norat T, et al. Fruit and vegetable intake and the risk of cardiovascular disease, total cancer and all-cause mortality-a systematic review and dose-response meta-analysis of prospective studies. *Int J Epidemiol.* (2017) 46:1029–56. doi: 10.1093/ije/dyw319

87. Rudrapal M, Khairnar SJ, Khan J, Dukhyil AB, Ansari MA, Alomary MN, et al. Dietary polyphenols and their role in oxidative stress-induced human diseases: insights into protective effects, antioxidant potentials and mechanism(*s*) of action. *Front Pharmacol.* (2022) 13:806470. doi: 10.3389/fphar.2022.806470

88. Finicelli M, Di Salle A, Galderisi U, Peluso G. The Mediterranean diet: an update of the clinical trials. *Nutrients*. (2022) 14:2956. doi: 10.3390/nu14142956

89. Tan SJ, Ismail IS. Potency of selected berries, grapes, and Citrus fruit as neuroprotective agents. *Evid Based Complement Alternat Med.* (2020) 2020:1–12. doi: 10.1155/2020/3582947

90. Mullins AP, Arjmandi BH. Health benefits of plant-based nutrition: focus on beans in cardiometabolic diseases. *Nutrients*. (2021) 13:519. doi: 10.3390/nu13020519

91. Hadjimbei E, Botsaris G, Chrysostomou S. Beneficial effects of yoghurts and probiotic fermented milks and their functional food potential. *Foods*. (2022) 11:2691. doi: 10.3390/foods11172691

92. Qiao Y, Zhang K, Zhang Z, Zhang C, Sun Y, Feng Z. Fermented soybean foods: a review of their functional components, mechanism of action and factors influencing their health benefits. *Food Res Int.* (2022) 158:111575. doi: 10.1016/j.foodres.2022.111575

93. Calabrese EJ, Kozumbo WJ. The phytoprotective agent sulforaphane prevents inflammatory degenerative diseases and age-related pathologies via Nrf2-mediated hormesis. *Pharmacol Res.* (2021) 163:105283. doi: 10.1016/j.phrs.2020.105283

94. Miles EA, Calder PC. Effects of Citrus fruit juices and their bioactive components on inflammation and immunity: a narrative review. *Front Immunol.* (2021) 12:712608. doi: 10.3389/fimmu.2021.712608

95. Kumar K, Mehra R, Guiné RPF, Lima MJ, Kumar N, Kaushik R, et al. Edible mushrooms: a comprehensive review on bioactive compounds with health benefits and processing aspects. *Foods*. (2021) 10:2996. doi: 10.3390/foods10122996

96. Marino A, Battaglini M, Moles N, Ciofani G. Natural antioxidant compounds as potential pharmaceutical tools against neurodegenerative diseases. ACS Omega. (2022) 7:25974–90. doi: 10.1021/acsomega.2c03291

97. Surampudi P, Enkhmaa B, Anuurad E, Berglund L. Lipid lowering with soluble dietary Fiber. *Curr Atheroscler Rep.* (2016) 18:75. doi: 10.1007/s11883-016-0624-z

98. Roberts JL, Moreau R. Functional properties of spinach (Spinacia oleracea L.) phytochemicals and bioactives. Food Funct. (2016) 7:3337–53. doi: 10.1039/C6FO00051G