Check for updates

OPEN ACCESS

EDITED BY John-Lewis Zinia Zaukuu, Kwame Nkrumah University of Science and Technology, Ghana

REVIEWED BY Ioana Stanciu, University of Bucharest, Romania Jan Skočilas, Czech Technical University in Prague, Czechia

*CORRESPONDENCE Adrienn Varga-Tóth ⊠ toth.adrienn@uni-mate.hu

SPECIALTY SECTION This article was submitted to Nutrition and Food Science Technology, a section of the journal Frontiers in Nutrition

RECEIVED 04 August 2022 ACCEPTED 30 August 2022 PUBLISHED 09 February 2023

CITATION

Varga-Tóth A, Németh C, Dalmadi I, Csurka T, Csorba R, Elayan M, Enkhbold M, Hidas K and Friedrich LF (2023) Investigation of the effects of bovine collagen peptides and mixed berries on rheological properties and biological activity of egg white-based beverage via central composite design. Front. Nutr. 9:1011553. doi: 10.3389/fnut.2022.1011553

COPYRIGHT

© 2023 Varga-Tóth, Németh, Dalmadi, Csurka, Csorba, Elayan, Enkhbold, Hidas and Friedrich. This is an open-access article distributed under the terms of the Creative Commons Attribution License (CC BY). The use, distribution or reproduction in other forums is permitted, provided the original author(s) and the copyright owner(s) are credited and that the original publication in this journal is cited, in accordance with accepted academic practice. No use, distribution or reproduction is permitted which does not comply with these terms. Investigation of the effects of bovine collagen peptides and mixed berries on rheological properties and biological activity of egg white-based beverage *via* central composite design

Adrienn Varga-Tóth^{1*}, Csaba Németh², István Dalmadi¹, Tamás Csurka¹, Renáta Csorba¹, Majd Elayan¹, Munkhnasan Enkhbold¹, Karina Hidas¹ and László Ferenc Friedrich¹

¹Department of Livestocks Products and Food Preservation Technology, Institute of Food Science and Technology, Hungarian University of Agriculture and Life Sciences, Budapest, Hungary, ²Capriovus Ltd., Szigetcsép, Hungary

Modern consumer expectations have become highly diversified: they want more opportunities to meet diverse family needs (diversity of family members in age, gender, physical activity, etc. ,) and individual health goals with a huge variety of sensorial preferences. Our research is aimed to develop a protein-dense, highly bioactive, lactose- and whey protein-free beverage applying a central composite rotational design (CCRD) with 2 factors. For this purpose, an egg white-based beverage was flavored with mixed berries (factor A) and enriched with bovine collagen peptides (factor B). After suitable sample preparation, the rheological properties were investigated by an Anton Paar MCR 92 rheometer (with CC 27 system, and flow behavior was analyzed with a Herschel-Bulkley (H-B) model). The antioxidant capacity of samples was investigated by Ferric Reducing Antioxidant Power (FRAP) method, the total anthocyanin content was estimated based on a spectrophotometric method, and the total phenolic content was determined by the Folin Ciocalteu method. Our results are figured on response surfaces demonstrating that both factors and their interactions show a positive correlation with the examined parameters. Based on the CCRD, all investigated parameters are significantly influenced by at least one aspect and can be adequately estimated for further product development.

KEYWORDS

egg white, dairy replacement, functional food, central composite design - response surface methodology, bioactive compounds, bovine collagen peptides, berries and fruits, rheological properties

1. Introduction

The demand for functional foods was already raised about a half-century ago when the first health and nutrition concerns were established. However, real definitions and first needs for regulation have been formulated since the 1980s when the first regulation was introduced in Japan (1). Finally, in 2006, the European Parliament and Council introduced their first regulation on nutritional and health claims [Reg. (EU) n. 1924/2006] (2). But despite this, due to the exploding demand for specific functional foods and food ingredients, there is still a continuously existing need for further definitions and regulations (3). As support for understanding our work, two widely accepted definitions are introduced in the following. As comprehensively formulated

by Gur et al. (4), functional foods are natural or processed foods that contain biologically active compounds; that, in defined, effective, and non-toxic amounts, provide a clinically proven and documented health benefit utilizing specific biomarkers for the prevention, management, or treatment of chronic disease or its symptoms. According to a short definition by Santini et al. (5), functional foods are nutritional products that provide health and medical benefits, including the prevention and treatment of disease. In these aspects, the addition of antioxidant compounds such as anthocyanins, phenolic and polyphenolic compounds, or bioactive peptides may achieve a functional effect on foods. Regarding studies in the field of consumer acceptance (6), the term "functional food" has already reached the recognition of food consumers and has been becoming increasingly prominent in advertising campaigns which might be a successful tool for product introduction.

Fruits such as berries should be an important part of a healthy diet due to their content of bioactive compounds. The most consumed berries, such as blackberry, blueberry, cranberry, raspberry, and strawberry, are important sources of bioactive compounds and are consumed worldwide as fresh or processed products (7). An increasing interest is shown in literature and clinical experiments for the role of berries and their components in the modulation of oxidative stress (8), cardio-vascular symptoms (9), inflammation, and lipid metabolism (10, 11).

Antioxidants are an extremely heterogeneous 'class' of compounds differing in chemical structures (i.e., hydrophilic, hydrophobic), distribution in nature (i.e., some are specific to vegetable species, others are generally present in food raw materials), and range of concentrations both in foods and in the human body (from nanograms to milligrams). Some classes of antioxidants, such as some vitamins, carotenoids, and polyphenols, merit specific attention not only because they are well represented in our diet but also because they are differently absorbed and metabolized and may exert diverse functions with significant impact on our health (12). They may have different actions, effectiveness against oxidative stress, and specificity (e.g., scavenging of superoxide, hydroxyl or peroxyl radicals, quenching of singlet oxygen or ferryl species, etc.) and biological action apart from the antioxidant one (e.g., modulation of functions such as detoxification, immune response, inflammation) (13).

Anthocyanins—a group of naturally occurring flavonoid heterosides in the plant kingdom—are well-known as natural colorant compounds from fruits and vegetables responsible for the red, purple, or blue color and are used as natural additives in many food products, providing a reddish, blueish color depending on the pH-value of the food product. Depending on their chemical structure, anthocyanins are generally considered heat and storagesensitive compounds (14). For example, the major anthocyanins in strawberry are mono-glycosidi (e.g., pelargonidin-3-glycoside and pelargonidin-3-rutinoside) that undergo structural changes during storage which may lead to a deceleration (15). However, anthocyanins stability might be improved by the addition of peptides and polysaccharides (16).

Phenolic compounds such as polyphenols are reported as healthsupporting natural compounds usually of plant origin. Flavonoids and non-flavonoids are the two major classes of phenolic compounds common to berries. Blueberries score extraordinarily well in rankings among polyphenol-rich berry fruits (17). Flavonoids (40%) and phenolic acids (59%) are the dominant phenolic compound fractions in them, their concentration may reach 3 mg/g during ripening (18). Only a little scientific evidence is available on the effect of processing on polyphenol bioavailability. Some data are present in the literature on the effect of cooking on the stability and retention of some polyphenols (17), however, investigations on the absorption response are limited.

The addition of different protein sources may lead to a higher functionality of foods as well. For example, bovine collagen peptides are reported as functional compounds for skin protective and renewal effects e.g., in the healing of pressure ulcers (19). Dermal collagen is associated with skin and joint elasticity (20) which shows a close relation to collagen type I RNA expression and fibroblast growth after oral collagen peptide (CP) treatments (21).

The effect of concentration on the apparent viscosity of hydrocolloids is generally described by either an exponential or a power relationship (22, 23). Despite the huge availability as a waste by-product from meat livestock industries and a great interest in nutrition, only a few reports describe the potential use and characterization of collagen peptides, especially bovine collagen peptides (24), Currently about 28 types of collagen of different structure, amino acid composition, and biological role are reported (25). A collagen molecule consists of three left-handed helical polypeptide chains, rolled into a right-handed triple helix (c.a. 300 kDa). But the common feature of all collagens is a repeating Gly-X-Y amino-acid sequence (26, 27), where X and Y can be any amino acid, however, proline (Pro) and hydroxyproline (Pro-OH) residues are reported as the most often encountered (28). Collagen contains both polar [e.g., aspartic acid (Asp), glutamic acid (Glu), arginine (Arg), lysine (Lys)], and apolar [e.g., proline (Pro), serine (Ser), glycine (Gly)] amino acids (29). However, the native collagen helixes are rolled in a way to expose the hydrophilic segments to the solution, they might have amphiphilic character. The latter can be unleashed by denaturation and/or hydrolysis of the triple helix, using chemical or enzymatic reactions (30, 31).

Low-molecular-weight collagen peptides from fish skin have been presented as high immunomodulatory and antioxidant activity and better absorbable compounds than whole molecule collagens (32). Collagen peptide as a hydrolysate of collagen has been reported to have various beneficial effects, e.g., protecting skin aging, promoting better wound healing (33, 34), increasing muscle strength (35), reducing obesity (36), maintaining blood pressure (37), preventing atherosclerosis (38) and modifying lipid metabolism (39). Despite the health promotion of collagen peptides, a balanced and moderated-considering age, gender, physical and health statedaily protein and amino acid intake is still recommended to avoid overconsumption and related harmful effects (40). Despite a huge number of publications reporting the health benefits and bioactivity of collagen peptides, there is a lack of publications investigating the impacts of collagen peptides on techno-functional attributes. Global market for collagen peptides estimated at 564.4 million US\$ in the year 2020, is projected to increase to 822.9 million US\$ by 2027, growing at a CAGR of 5.5% over the investigated 7 years (41).

A further opportunity for functional food development is to exchange or reform or inhibit some compounds such as lactose or whey proteins. However, dairy products are considered highly nutritious food products, and increasing the absorption of several micronutrients (e.g., calcium and magnesium) their consumption is recommended on a daily basis. Some consumers have to replace them by consuming lactose-free and/or dairy-replacement products (42). Lactose intolerance and whey protein allergy have become today hot topics in the field of food and nutrition. In the last 10,000 years, the

use of domesticated ruminants as a source of milk and dairy products has expanded until today when the dairy industry has become one of the largest sectors in the modern food industry, including the spread at the present time to countries such as China and Japan (43). About 70% of the adult world population is lactose-intolerant, due to low levels of intestinal lactase, (lactase-phlorizin hydrolase (LPH), a β d-galactosidase). This may be due to the loss of intestinal lactase in adulthood, a condition transmitted by an autosomal recessive gene, which differs in humans according to race. According to the culturalhistorical hypothesis, the mutation that allows the metabolization of lactose appeared about 10,000 years ago in the inhabitants of Northern Europe where mammalian milk continued in the diet after weaning, and lactase-persistent populations were genetically selected in some areas. Many intolerant individuals can tolerate low levels of lactose in their daily diet. Many products are marketed nowadays as alternatives to dairy products for lactose-intolerant individuals. However, the rules for low-lactose foods are currently not harmonized in the European Union (44). Bovine milk proteins are described as potential allergens affecting about 1-3% of adults and 3-5% of children under of the age 1 year worldwide (45). Cow's milk contains \sim 30–35 g/L of proteins and the class of lactoserum proteins (whey) represents 20% of total protein. β -lactoglobulin is the most immunogenic and abundant from whey proteins (c.a. 50%) (46).

Milk and dairy replacements (analogs) are produced usually from plant-driven raw materials worldwide satisfying the increasing demand for casein- and whey-protein-free products, although these products have generally poor nutritional quality (47). Although milk and dairy replacements are considered functional foods because they might have additional positive effects on human digestion. An excellent opportunity is to produce egg whitebased dairy and milk replacement products. Avian eggs and egg white have been reported as natural functional foods (48). E.g., certain egg white-derived peptides can play a role in controlling the development of hypertension by exerting Vaso relaxing effects (due to ovokinin) (49). Hen egg white lysozymederived peptides showed moderate inhibitory activities against calmodulin-dependent phosphodiesterase (CaMPDE) and freeradical scavenging properties. Egg lysozyme hydrolysates have the potential as functional foods and nutraceuticals (50, 51).

The aim of this study is the development and investigation of a beverage containing highly bioactive proteins-containing beverage providing a huge concentration of bioactive compounds such as antioxidants and polyphenols. For this purpose, a central composite rotatable design (CCRD) was applied for investigating the effects of concentrations of bovine collagen peptides and mixed berries' concentration on the rheological properties and bioactive compounds of an egg white-based dairy replacement product.

2. Materials and methods

2.1. Materials and sample preparation

2.1.1. Materials used for sample preparation

The egg white-based milk replacement "ToTu beverage" produced by Capriovus (Szigetcsép, Hungary) was used as the main ingredient in our samples. According to the producer, this milk replacement is made due to acidic and enzymatic reactions from liquid egg white (52). The product contains carbohydrates and fats

only in traces. But at the same time, it is a great source of easydigestible peptides and proteins (53), so its consumption may be recommended for people replacing bovine milk and dairy, dealing with diabetes or insulin resistance (54).

In every sample, erythritol (distributed by Bulkshop, Budapest, Hungary) was used as a low-calorie sugar-alcohol sweetener in a range of 15 % m/m. Regarding the literature, erythritol is concerned as a popular and highly accepted sugar alcohol sweetener (55). Furthermore from pilot experiments, it has been concluded that its sweet taste is similar to white sugar in plate and flavored ToTu beverages.

The frozen mixed berries (distributed by Lidl Budapest, Hungary; containing strawberries, raspberries, blueberries, and red currants) were used after thawing (from -18 to 10° C at room temperature) and homogenized in an electric shaker (PHILIPS HR3655/00 smoothie maker) for 2 min. The berries were used as a smoothie, or pulp containing flesh and skin, because antioxidant and phenolic compounds are reported to be present in high concentration in the skin of blueberries and red currant (56). Mixed berries were used in different concentrations (between 1.89 and 23.11 g /100 g) in samples according to the CCRD, as shown in Table 2.

The bovine collagen peptides were used because of their high popularity among collagen peptides (41) and their great bioactivity (51). They were purchased from and distributed by GAL SynergyTech Zrt. (Budapest, Hungary) and were added in different concentrations (between 3.52 and 0g/100g) to each sample regarding the CCRD presented in Table 2.

2.1.2. Sample preparation

ToTu beverage, erythritol, mixed berries, and bovine collagen peptides were mixed in the adequate ratios given in CCRD and described above. After measurements of the ingredients, the samples were homogenized in an electric shaker (PHILIPS HR3655/00 smoothie maker) for 2 min. Directly after homogenization, the samples were bottled in 250 mL PET bottles and closed.

The heat treatment was carried out in a laboratory water bath at 65° C for 3 h. Both parameters were selected due to the recommendations of the ToTu beverage's producer. Following heat treatment, samples were immediately cooled to 10° C in melting ice. The measurements were carried out 24 h after the heat treatment.

2.2. Methods

2.2.1. Determination of rheological properties

The samples after heat treatment and cooling period showed smoothie-like or yogurt beverage-like consistency depending on the mixed berries' concentration, so their rheological properties were analyzed by Anton Paar MCR 92 rheometer (Anton Paar, France) in rotational mode equipped with a concentric cylinder (CC27) similar to Hidas et al. (57). Anton Paar RheoCompass software (v 1.21.852) was used to control the measurements. The temperature of the rheological experiment was kept constant at 15°C. Shear stress was measured in increasing and decreasing shear rate intervals between 10 and 1,000 s⁻¹ for 31 measurement points in each interval with a period of 3 s.

The Herschel-Bulkley model (see equation below) was used to analyze the flow curves (shear rate-shear stress diagrams) data of decreasing shear rate interval were analyzed using Excel solver (58-60)

$$\tau = \tau_0 + K \gamma^n \tag{1}$$

 $\circ \tau$ —shear stress (Pa);

• τ_0 -yield stress (Pa);

 \circ γ -shear rate (s⁻¹);

- K—consistency coefficient (Pa sⁿ);
- \circ *n*—flow behavior index (dimensionless).

This model was used to describe the rheological properties of the samples. All determination coefficient values (R^2) of the fitted models were higher than 0.98.

2.2.2. Determination of total anthocyanin concentration (TA)

In this method, the anthocyanin content of egg white-based beverage samples was measured by the pH differential method presented by Lee et al. (61) and Taghavi et al. (62). One mL of the egg white-based beverage samples was mixed thoroughly with 19 mL buffer pH 1.0 (0.025 M potassium chloride) and 1 mL of the egg white-based beverage samples was mixed thoroughly with 19 mL buffer pH 4.5 (0.4 M sodium acetate buffer). Both sample-buffer solutions were incubated for 20 min at room temperature and centrifuged at room temperature, for 15 min, at 1,0000 rpm (Hettich MIKRO 120, Andreas Hettich GmbH. Tuttlingen, Germany). The supernatant was then removed, and the absorbance was read at 520 and 700 nm (Hitachi U-2900 spectrophotometer). The following equation was used for the calculation of the anthocyanin concentration.

$$TA = A * VM \tag{2}$$

- A: (A520 nm-A700 nm) pH 1.0 (A520 nm-A700 nm) pH 4.5;
- V: volume of extract (mL);
- M: mass of the egg white-based beverage sample (g).

2.2.3. Determination of total antioxidant capacity

The total antioxidant capacity was obtained by FRAP (Ferric Reducing Antioxidant Power) method described by Moure et al. (63). The method reported by Carletti et al. (64) was slightly modified for the measurement of FRAP of the egg white-based beverage samples.

The FRAP reagent was freshly prepared as a mixture of acetate buffer (300 mM, pH = 3.6), TPTZ (10 mM), and ferric chloride (20 mM) at a 10:1:1 (v/v/v) ratio, respectively. Then, 3 mL of the FRAP reagent and 100 μ L of the sample were mixed and incubated at 30°C for 30 min in a water bath avoiding light. The absorbance was determined at 593 nm using a Hitachi U-2900 spectrophotometer. Calibration was carried out using ascorbic acid solutions between 0.01 and 0.1-mM concentrations. The results were expressed as g ascorbic acid equivalent/l egg white-based beverage.

2.2.4. Determination of total polyphenols content (TPC)

The total polyphenolic content (TPC) was determined using the colorimetric Folin–Ciocalteu method (65) by spectrophotometric analysis (spectrophotometer Hitachi U-2900). The measurement was carried out similarly to Musilova et al. (66). The absorbance of blue solutions was measured in cuvettes of 1 cm width at a wavelength of 765 nm. The calibration was carried out with gallic acid solutions in a concentration range between 0.01 and 1.5 g/L. The content of total polyphenols in the sample was expressed as the content of gallic acid in g/l of the sample.

2.2.5. Experimental design: Central composite rotational design (CCRD)

For the experiment, a central composite rotational design (CCRD) with two variables was performed for design and data evaluation as described by Box and Draper (67). The two variables were the concentration of mixed berries (factor A) and the bovine collagen peptide concentration (factor B). The factor levels are demonstrated in Table 1. The concentrations of mixed berries and bovine collagen peptides used for every sample are presented in Table 2.

For approximation, we used the response surface obtained based on the secondary polynomial model. The measurements were carried out in a random order, and the data were analyzed by specific software (The Unscrambler 10.0.0 Camo-software, Norway). The general form of the polynomial model used in our study is described by the following equation:

$$\mathbf{Y} = \beta_0 + \beta_1 \mathbf{X}_1 + \beta_2 \mathbf{X}_2 + \beta_{11} * \mathbf{X}_1^2 + \beta_{22} \mathbf{X}_2^2 + \beta_{12} \mathbf{X}_1 \mathbf{X}_2, \quad (3)$$

 \circ *Y* = independent variable;

- β_1 , β_2 , β_{11} , β_{22} , β_{12} = regression coefficients;
- X_1 = a mixed berries concentration, % m/m;
- X_2 = bovine collagen peptides concentration, % m/m.

Three replicates of the center point were selected (12.5 g/100 g mixed berries and 1.75 g/100 g bovine collagen peptides' concentration) based on a pilot experiment considering the sensorial attributes of enriched and flavored egg white-based beverage. The independent variables (a: mixed berries and B: bovine collagen peptides) were varied between 1.89 and 23.11 and 0.0 and 3.52/100 g, respectively, and dependent variables of τ_0 , n K, TA, FRAP, and TPC were measured.

3. Results and discussion

3.1. Changes in rheological properties

Figure 1 shows the flow curves (shear stress vs. shear rate), which presents the downward curves of all examined samples. The upwards curves are not shown in this study because it would make the figure crowded. The samples behave as non-Newtonian fluids, namely the pseudoplastic type. According to Holdsworth (68), most fluid foods exhibit pseudoplastic behavior, where the shear stress and the apparent viscosity decrease with increasing deformation rate (22).

However, they may vary highly in rheological behavior due to their complex structure and composition (concentration and ripening stage of fruit ingredients, etc.). Shear stress values of almost all samples show some outlier values between 10 and 100 1/s shear rates, which may be explained on the one hand by

Variable	Encoded factor	-1.4142	-1	0	1	1.4142
mixed berries concentration, g/100 g	X1	1.89	5.00	12.50	20.00	23.11
bovine collagen peptides concentration, g/100 g	X2	-0.02^{*}	0.50	1.75	3.00	3.52

TABLE 1 The trial design and factor levels in encoded values applied in the central composite rotational design (CCRD) (*is a theoretically calculated value, 0/100 g bovine collagen peptides were added).

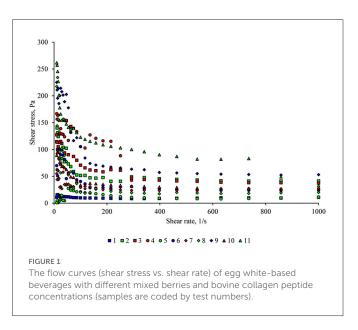
TABLE 2 The calculated concentrations of mixed berries and bovine collagen peptides according to the central composite rotational design (CCRD) (*is a theoretically calculated value, 0/100 g bovine collagen peptides were added).

CCRD	test nr.	Mixed berries concentration, g/100 g (A)	Bovine collagen peptides concentration, g/100 g (B)
*L:A-a	1	1.89	1.75
*H:A-a	2	23.11	1.75
L:B-a	3	12.50	-0.02
*H:B-a	4	12.50	3.52
Cube001a	5	5.00	0.50
Cube002a	6	20.00	0.50
Cube003a	7	5.00	3.00
Cube004a	8	20.00	3.00
Cent-a	9	12.50	1.75
Cent-b	10	12.50	1.75
Cent-c	11	12.50	1.75

the inaccurate measurement at low shear stress values, on the other hand by the slight foaming of samples observed during the rheological investigation.

 $τ_0$ values calculated by the Herschel-Bulkley model varied between 0.12 and 37.38 Pa (Table 3). The lowest $τ_0$ value was calculated for the sample containing the lowest mixed berry concentration (1.89/100 g, sample 1), and its flow curve shows the lowest shear stress values in the entire investigated interval. The highest $τ_0$ value (37.38) was calculated for sample 11. On the flow curves, the highest shear stress values are observed for the core points of CCRD (samples 9, 10, and 11) containing 12.5 g/100 g mixed berries and 1.75 g/100 bovine collagen peptides. It might suggest that the mixed berries' concentration (factor A) has a positive and the bovine collagen peptides' concentration has a negative correlation with $τ_0$ values. Thus, in CCRD, a positive β-coefficient of factor A and a negative β-coefficient for B are calculated. However, the CCRD model is not significant (p = 0.529). It means that $τ_0$ values can't be estimated for the examined beverage samples.

The highest flow behavior index, n was calculated for sample 1, containing the lowest mixed berries concentration. If n > 1, the flow behavior is considered dilatant or shear thickening. Accordingly, sample 1 should have a dilatant behavior (n = 1.14), as long as, all other samples could be described as pseudoplastic fluids (calculated n values between 0.55 and 0.75, Table 4). But dilatancy is considered as the behavior showing an increase in viscosity with increasing shear



rate. But investigating (Figure 1) it is clear, that every sample has a decreasing shear stress in the function of shear rate. It means that they have pseudoplastic behavior. In our samples, it is recognized that pseudoplasticity represents an irreversible structural breakdown and the decrease in viscosity occurs as a result of molecular alignment that takes place within such a substance (69).

The mixed berries concentration had a significant effect on n values (p = 0.0363). Although it showed a negative correlation with both factors, but a positive correlation with their interaction. Despite this, the CCRD model was not significant (p = 0.179). Similar flow behavior index values and a negative correlation of fruit concentration flow behavior index were found by Wang et al. (70) in strawberry-flavored goat milk beverages. In aspects of τ_0 and n the applied CCRD statistical model fails in the prediction of the rheological behavior of the beverages. Thus, it can be seen that increasing mixed berries and bovine collagen peptide concentrations have practical effects on rheological properties and have to be considered for further product and technology development.

The calculated values of the Herschel-Bulkley model are presented in Table 3.

In the investigation of rheological parameters, only the consistency coefficient (or consistency indices) is described by a statistically significant CCRD model (p = 0.0007). The measured K values are summarized in Table 4: their values ranged from 0.01 to 16.34 Pasⁿ. The measured K values may imply that the higher mixed berries concentration and/or higher bovine collagen peptides' concentration was used, the higher K values are calculated. This suspension is proven by the β -values shown in Table 4. The

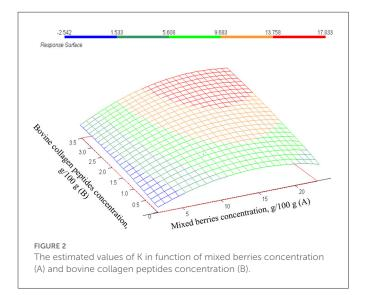
TABLE 3 Experiment design [central composite rotational design (CCRD)] and factor levels with actual values, and measured results of Herschel-Bulkley model and bioactive compounds (* is a theoretically calculated value, 0/100 g bovine collagen peptides were added).

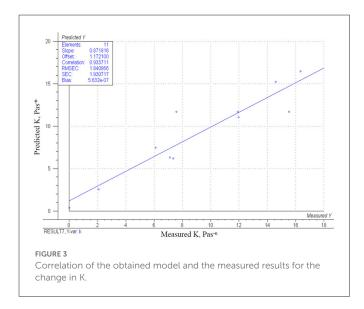
Test nr.	Mixed berries concentration, g/100 g (A)	Bovine collagen peptides concentration, g/100 g (B)	τ ₀ , Ρa	k, Pa s ⁿ	n, -	R ²	Total anthocyanin concentration, mg/L	FRA <i>P</i> -value, g/L	Total polyphenol content, g/L
1	1.89	1.75	0.12 ± 0.05	0.01 ± 0.004	1.14 ± 0.21	0.99	3.42	0.63	0.05
2	23.11	1.75	21.43 ± 1.31	11.97 ± 0.92	0.60 ± 0.09	0.98	141.97	1.19	1.03
3	12.50	-0.02*	36.48 ± 2.47	7.36 ± 0.58	0.65 ± 0.04	0.99	60.27	0.84	0.69
4	12.50	3.52	11.47 ± 1.16	14.60 ± 1.25	0.65 ± 0.05	0.98	58.97	0.94	0.70
5	5.00	0.50	2.86 ± 0.72	2.06 ± 0.05	0.75 ± 0.06	0.98	6.11	0.73	0.07
6	20.00	0.50	17.54 ± 0.95	6.11 ± 0.24	0.61 ± 0.06	0.99	101.63	1.07	0.85
7	5.00	3.00	3.29 ± 0.12	7.10 ± 0.48	0.64 ± 0.05	0.98	5.03	0.77	0.06
8	20.00	3.00	15.28 ± 1.61	16.34 ± 1.27	0.55 ± 0.04	0.98	98.74	1.04	0.87
9	12.50	1.75	7.96 ± 0.91	15.55 ± 2.01	0.67 ± 0.06	0.99	59.20	1.09	0.71
10	12.50	1.75	7.45 ± 0.84	11.90 ± 0.92	0.67 ± 0.05	0.98	58.90	0.98	0.69
11	12.50	1.75	37.38 ± 2.56	7.58 ± 0.55	0.55 ± 0.03	0.98	60.87	1.00	0.71

TABLE 4 The regression coefficients of the quadratic polynomial model for response analysis with encoded units.

Factors	τ ₀ , Ρε	τ ₀ , Ρα		n, -		K, Pas ^{—n}		Total anthocyanin concentration, mg/L		FRAP, g/L		Total polyphenol content, g/L	
	β -coefficient	<i>p</i> -value	β -coefficient	<i>p</i> -value	β -coefficient	<i>p</i> -value	β -coefficient	<i>p</i> -value	β -coefficient	<i>p</i> -value	β - coefficient	<i>p</i> -value	
Constant	17.598	0.5299	0.63	0.1787	11.68	0.0007*	59.66	0.0001*	1.023	0*	0.71	0.0001*	
А	0.947	0.1831	-1.66E-02	0.0363*	0.50	0.0113*	6.42	0*	2.31E-02	0.0003*	4.97E-02	0.0002*	
В	-3.719	0.3584	-1.67E-02	0.6555	2.552	0.0214*	-0.58	0.8185	1.44E-02	0.3835	2.93E-03	0.9242	
AxB	-0.536	0.9219	8.78E-03	0.8667	1.04	0.385	-0.36	0.9192	-1.31E-02	0.5677	5.78E-03	0.8946	
AxA	-4.256	0.3757	7.04E-02	0.1536	-2.39	0.0481*	2.56	0.4117	-4.45E-02	0.0562	-9.61E-02	0.0401*	
BxB	1.025	0.8242	-1.69E-02	0.7034	-0.39	0.6846	-2.67	0.3933	-5.32E-02	0.0315*	-3.58E-02	0.3518	

A: Mixed berries concentration, g/100 g; B: Bovine collagen peptides concentration, g/100 g; * significant effect (p < 0.05).

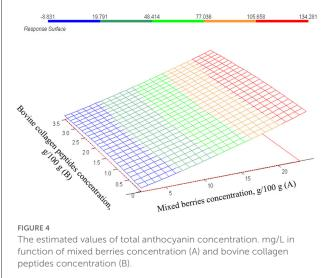




interaction of both parameters gives a positive β -coefficient. The effects of parameters are demonstrated in Figure 2. The higher consistency coefficient (K) was estimated if higher concentrations of mixed berries or bovine collagen peptides were used. It means that the increase of one or both factors results in a thickener, more contentious beverage. The correlation of the model with the measuring points ($r^2 = 0.87$) is shown in Figure 3.

Similar results were reported by Penna et al. (71) analyzing the rheological parameters of commercial lactic beverages obtained by the Herschel–Bulkley model. The authors explained their findings by inter- and intramolecular changes in their samples, which may be the reason in our experiment as well.

However, our samples were less consistent than some milk-based beverages reported by Dogaru et al. (72), the difference may be based on the different sweetener types and fruit concentrations used. In practice, the increase of both factors indicated a thicker consistency and more deviation from Newtonian flow behavior, providing a lowfat yogurt beverage with similar flow behavior (73) that could be accepted by consumers as a dairy beverage replacement.

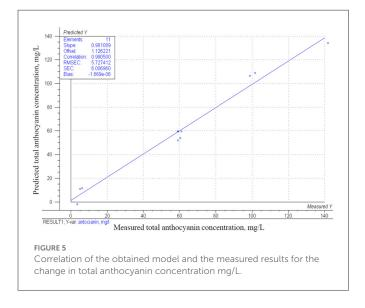


3.2. Total anthocyanin concentration

The measured total anthocyanin concentration (TA) of samples is summarized in Table 3. which shows a proportional tendency between 3.42 and 141.97 mg/L in the function of mixed berries concentration. The higher the concentration of mixed berries concentration added, the darker and more reddish-blueish coloration was observed in the samples. This phenomenon seems to be in correlation with TA concentration. For example, the dark blue coloration of blueberries is a result of the high level of anthocyanin concentration (56, 74).

Regarding the CCRD model (p = 0.0001) the total anthocyanin concentration is significantly influenced only by mixed berries concentration (p = 0.000) as presented in Table 4. However, the bovine collagen peptides' concentration has a positive correlation, and the interaction of factors has a negative effect on the total anthocyanin concentration, it is not statistically significant. The estimated effects are represented in the response surface shown in Figure 4. The increasing values of total anthocyanin concentration are clearly visualized as the effect of increasing mixed berries concentration The correlation between the estimated model and measured values is demonstrated in Figure 5 ($r^2 = 0.98$).

The same order of magnitudes TA were reported in fresh, frozen, and frozen-dried strawberries using a similar method to Taghavi et al. (62). It seems that anthocyanin and phenolic compounds stay stable during cold storage of fruit yogurts due to the bounds between proteins and phenolic compounds (75), the intermolecular actions between bovine collagen, egg white proteins, and anthocyanins haven't been deeply analyzed yet. Although, it can be suggested that collagen peptides can interact with anthocyanin and phenolic compounds (26, 27, 32) and in practice, it may play a key role in the development of long-term stabilized color of egg white-based fruit flavored beverages. From the rheological investigation, it may be concluded that in our samples, intermolecular reactions took place which may help stabilize their color during longer storage as well.



3.3. Total antioxidant capacity

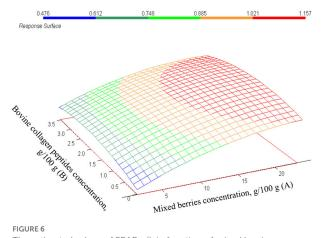
Table 3 presents the measured values of total antioxidant capacity expressed in g/l ascorbic acid equivalent FRAP values. The measured antioxidant capacities (0.63 1.9 g/l) meet the range of published values found in berries (74) and reported in fruit-flavored yogurts (76). Antioxidant concentrations of fresh blueberries and strawberries were reported at 1,107.14 and 199.49 mg/kg, respectively by Mustafa et al. (77) using an HPLC-MS/MS method. However, the method used in our study is different, the magnitude of measured FRAP values are showing a similar antioxidant concentration.

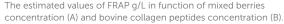
The data of the fitted CCRD model are summarized in Table 4: the model is significant (p = 0.000). Similar to the total anthocyanin concentration, mixed berries concentration has a significant effect on the FRAP values (p = 0.0003) and its correlation is positive to the measured values. However, collagen peptides have antioxidant activity (49, 51), and show a positive correlation (β -coefficient = 1.44E-02) in our model, their effect is not statistically significant (p = 0.383). The estimated values of total antioxidant capacity are shown in Figure 6 as a function of the bovine collagen peptides and mixed berries concentrations. If the goal is to achieve the highest total antioxidant capacity in egg white-based berry flavored beverages, a wide range of bovine collagen peptides' concentration (between 0.5 and 3.2/100 g) and a higher mixed berries concentration (between 28 and 23/100 g) are recommended. Figure 7 represents the correlation ($r^2 = 0.95$) of measured and estimated FRAP values.

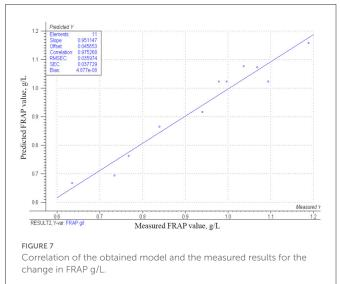
A preservation technology applied for extending shelf-life is required for all food products. In the case of milk and egg products, heat treatments are commonly applied. The heat treatment seems to increase antioxidant capacity and bioavailability of bioactive compounds (53, 66), so in this context, the heat treatment applied in our experiment may improve the bioactivity of the egg whitebased beverages.

3.4. Total polyphenols content

The measured total polyphenol concentrations (TPC) presented in Table 3 vary greatly between 0.05 and 1.03 g/L. A positive







correlation between mixed berries concentration and TPC might be assumed from measured values. This finding is supported by the results of the estimated CCRD model (p = 0.0001) described in Table 4. Regarding the regression coefficients and *p*-values, the mixed berries concentration has a significant effect (p = 0.0002) on TPC and the correlation of both factors are positive (β -coefficient = 4.97E-02; β -coefficient = 2.93E-03, respectively) as well as their interaction correlates positively (β -coefficient = 5.78E-03), although factor B and the interaction of both factors are not significant (p = 0.924 and p =0.895, respectively). This is shown in Figure 8. The estimated values and measured values are demonstrated in Figure 9 ($r^2 = 0.96$).

Blueberry is considered a berry fruit rich in phenolic compounds, ascorbic acid, and other antioxidants (78) as discussed above. TPC values were reported in a range of 77–82 mg/100 g for blueberries grown in the Black Sea Region of Turkey (74) and 305.38 ± 5.09 mg/100 g for blueberries from the subtropical areas of Brazil (79). In fresh and frozen raspberries a total phenolic concentration of 185.57 mg GAE/100 g and 1,476.62 mg GAE /100 g were reported, respectively (80). These levels correspond to yogurt beverages enriched with different berries (76) and with our

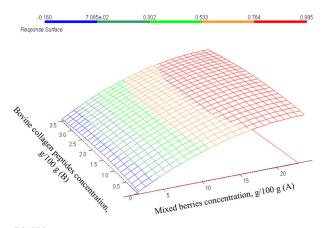
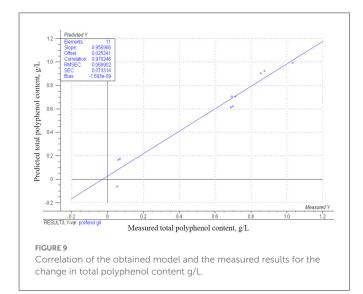


FIGURE 8

The estimated values of total polyphenol content. g/L in function of mixed berries concentration (A) and bovine collagen peptides concentration (B).



measured results (taking into consideration the used concentrations of mixed berries). However, in most studies investigating the effects of thermal treatments on the antioxidant capacity and total phenolic content, the results are contradictory (81). It seems that some antioxidants and phenolic compounds' concentration increase above 70° C (82). This temperature range for heat treatment is considered to have inactivating and decreasing effects on food spoilage microbiota.

4. Conclusions

Modern food consumers, who exclude dairy from their diet or want to make their nutrition more varied, can be successfully encouraged by foods providing high bioactivity and great amino acid composition. To fulfill these requirements, in our study, an egg white-based berry-flavored and collagen peptide-enriched dairy replacement was investigated. For this purpose, a central composite rotational design (CCRD) was used with two factors (mixed berries concentration and bovine collagen peptides' concentration, 1.89– 23.11/100 g and 0.00 and 3.52/100 g, respectively). The effects of both factors were examined on modeled rheological parameters (τ_0 , K, and n) and bioactive composition (total anthocyanin concentration, antioxidant capacity, and total polyphenolic content) by using response surface methodology.

Berries are used as a well-known source of bioactive compounds and are popular because of their sensorial attributes. They showed positive correlations and significant effects on the examined parameters. Thus, their use in higher concentrations in egg white-based beverages could provide a high quantity of bioactive compounds for consumers. Nevertheless, their sensorial characteristics (color, flavor, and taste formation) effects are popular among consumers, regardless of gender and age. For further investigations and product development, mixed berries concentrations of 12.5/100 g and 23.11/100 g (or even higher) are recommended to increase the concentration of bioactive compounds and to achieve superior sensorial attributes.

Despite this, bovine collagen peptides, which are rich in highly bioactive and digestible amino acids, had lower effects on the investigated parameters, despite this, according to the literature, their addition may have a positive effect on the retardation and expression of bioactive compounds Their use in dairy replacement products such as yogurt beverage replacements, might be a useful tool for providing higher bioactivity, and higher protein concentration, and a better amino acid composition.

The product development based on the central composite rotatable design presented and investigated in our study obtained potential opportunities to replace traditional dairy beverages with an egg white-based option. Egg white and egg white-based products could be considered cheap and environmentally friendly raw materials for further dairy analogs development, providing a higher functionality through their amino acid composition.

Data availability statement

The raw data supporting the conclusions of this article will be made available by the authors, without undue reservation.

Author contributions

AV-T contributed to the conception. AV-T and ID designed the analysis. ID carried out the statistical analysis. AV-T and RC collected data and performed the analysis. AV-T and TC wrote the first draft of the manuscript, and CN and KH contributed to manuscript revision, read, and approved the submitted version. MEI and MEn created Tables and Figures and supervised the manuscript in nutritional aspects. LF revised the draft and supervised the entire work procedure. All authors contributed to the article and approved the submitted version.

Funding

This work was supported by the ÚNKP-21-4 New National Excellence Program of the Ministry for Innovation and Technology from the source of the National Research, Development, and Innovation Fund.

Acknowledgments

We owe a great thanks to the colleagues of the Dept. of Livestock Products and Food Preservation Technology, MATE, and Capriovus Ltd. for providing their help for the experiment introduced in this study.

Conflict of interest

CN was employed by Capriovus Ltd.

The remaining authors declare that the research was conducted in the absence of any commercial or financial

References

1. Arai S, Morinaga Y, Yoshikava T, Ichiishi E, Kiso Y, Yamazaki M, et al. Recent trends in functional food science and the industry in Japan. *Biosci Biotechnol Biochem.* (2002) 66:2017–29. doi: 10.1271/bbb.66.2017

2. Regulation (EC) No 1924/2006 of the European Parliament and of the Council of 20 December 2006 on nutrition and health claims made on foods. (2006). Available online at: http://data.europa.eu/eli/reg/2006/1924/oj/eng (accessed July 31, 2022).

3. Vergari F, Tibuzzi A, Basile G. "An Overview of the Functional Food Market: From Marketing Issues and Commercial Players to Future Demand from Life in Space.," In: Giardi MT, Rea G, Berra B, editors. *Bio-Farms for Nutraceuticals: Functional Food and Safety Control by Biosensors*. Advances in Experimental Medicine and Biology. Boston, MA: Springer US (2010). p. 308–321 doi: 10.1007/978-1-4419-7347-4_23

4. Gur J, Mawuntu M, Martirosyan D. FFC's advancement of functional food definition. *Funct Foods Health Dis.* (2018) 8:385. doi: 10.31989/ffhd.v8i7.531

5. Santini A, Cammarata SM, Capone G, Ianaro A, Tenore GC, Pani L, et al. Nutraceuticals: opening the debate for a regulatory framework. *Br J Clin Pharmacol.* (2018) 84:659–72. doi: 10.1111/bcp.13496

6. Toydemir G, Gultekin Subasi B, Hall RD, Beekwilder J, Boyacioglu D, Capanoglu E. Effect of food processing on antioxidants, their bioavailability and potential relevance to human health. *Food Chem X*. (2022) 14:100334. doi: 10.1016/j.fochx.2022.100334

7. Jimenez-Garcia SN, Guevara-Gonzalez RG, Miranda-Lopez R, Feregrino-Perez AA, Torres-Pacheco I, Vazquez-Cruz MA. Functional properties and quality characteristics of bioactive compounds in berries: Biochemistry, biotechnology, and genomics. *Food Res Int.* (2013) 54:1195–207. doi: 10.1016/j.foodres.2012.11.004

8. Del Bo' C, Martini D, Porrini M, Klimis-Zacas D, Riso P. Berries and oxidative stress markers: an overview of human intervention studies. *Food Funct.* (2015) 6:2890–2917. doi: 10.1039/C5FO00657K

9. Blanch N, Clifton PM, Keogh JB. A systematic review of vascular and endothelial function: effects of fruit, vegetable and potassium intake. *Nutr Metab Cardiovasc Dis NMCD*. (2015) 25:253–66. doi: 10.1016/j.numecd.2014.10.001

10. Vendrame S, Klimis-Zacas D. Anti-inflammatory effect of anthocyanins *via* modulation of nuclear factor-κB and mitogen-activated protein kinase signaling cascades. *Nutr Rev.* (2015) 73:348–58. doi: 10.1093/nutrit/nuu066

11. Vendrame S. Del Bo' C, Ciappellano S, Riso P, Klimis-Zacas D. Berry fruit consumption and metabolic syndrome. *Antioxidants.* (2016) 5:34. doi: 10.3390/antiox5040034

12. Benzie IFF, Choi S-W. Antioxidants in food: content, measurement, significance, action, cautions, caveats, and research needs. *Adv Food Nutr Res.* (2014) 71:1–53. doi: 10.1016/B978-0-12-800270-4.00001-8

13. Porrini M, Riso P. Factors influencing the bioavailability of antioxidants in foods: a critical appraisal. *Nutr Metab Cardiovasc Dis.* (2008) 18:647–50. doi: 10.1016/j.numecd.2008.08.004

14. de Aguiar Cipriano P, Ekici L, Barnes RC, Gomes C, Talcott ST. Pre-heating and polyphenol oxidase inhibition impact on extraction of purple sweet potato anthocyanins. *Food Chem.* (2015) 180:227–34. doi: 10.1016/j.foodchem.2015.02.020

15. Aamer RA, Amin WA, Attia RS. Enhancement of color stability in strawberry nectar during storage. Ann Agric Sci. (2021) 66:121-30. doi: 10.1016/j.aoas.2021.08.003

16. Fernandes A, Brás NF, Mateus N, de Freitas V. Understanding the molecular mechanism of anthocyanin binding to pectin. *Langmuir.* (2014) 30:8516–27. doi: 10.1021/la501879w

17. Eichholz I, Huyskens-Keil S, Rohn S. "Chapter 21—Blueberry Phenolic Compounds: Fruit Maturation, Ripening and Post-Harvest Effects.," In: Preedy V, editor. *Processing and Impact on Active Components in Food.* San Diego: Academic Press (2015). p. 173–180 doi: 10.1016/B978-0-12-404699-3.00021-4

relationships that could be construed as a potential conflict of interest.

Publisher's note

All claims expressed in this article are solely those of the authors and do not necessarily represent those of their affiliated organizations, or those of the publisher, the editors and the reviewers. Any product that may be evaluated in this article, or claim that may be made by its manufacturer, is not guaranteed or endorsed by the publisher.

18. Törrönen R, Häkkinen S, Kärenlampi S, Mykkänen H. Flavonoids and phenolic acids in selected berries. *Cancer Lett.* (1997) 114:191–2. doi: 10.1016/S0304-3835(97) 04660-0

19. Yamanaka H, Okada S, Sanada H, A. multicenter, randomized, controlled study of the use of nutritional supplements containing collagen peptides to facilitate the healing of pressure ulcers. *J Nutr Intermed Metab.* (2017) 8:51–9. doi: 10.1016/j.jnim.2017.05.001

20. Varani J, Warner RL, Gharacee-Kermani M, Phan SH, Kang S, Chung JH, et al. Vitamin A antagonizes decreased cell growth and elevated collagen-degrading matrix metalloproteinases and stimulates collagen accumulation in naturally aged human skin1 | Elsevier enhanced reader. *J Invest Dermatol.* (2000) 114:480–6. doi: 10.1046/j.1523-1747.2000.00902.x

21. Marini A, Grether-Beck S, Jaenicke T, Weber M, Burki C, Formann P, et al. Pycnogenol[®] Effects on skin elasticity and hydration coincide with increased gene expressions of collagen type i and hyaluronic acid synthase in women. *Skin Pharmacol Physiol.* (2012) 25:86–92. doi: 10.1159/000335261

22. Rao MA. Rheology of liquid foods—a review1. J Texture Stud. (1977) 8:135–68. doi: 10.1111/j.1745-4603.1977.tb01173.x

23. Speers RA, Tung MA. Concentration and temperature dependence of flow behavior of xanthan gum dispersions. *J Food Sci.* (1986) 51:96–8. doi: 10.1111/j.1365-2621.1986.tb10844.x

24. Kezwoń A, Chromińska I, Fraczyk T, Wojciechowski K. Effect of enzymatic hydrolysis on surface activity and surface rheology of type I collagen. *Colloids Surf B Biointerfaces.* (2016) 137:60–9. doi: 10.1016/j.colsurfb.2015.05.017

25. Kadler KE, Baldock C, Bella J, Boot-Handford RP. Collagens at a glance. J Cell Sci. (2007) 120:1955–8. doi: 10.1242/jcs.03453

26. Kasotakis E, Mitraki A. Designed self-assembling peptides as templates for the synthesis of metal nanoparticles. *Methods Mol Biol Clifton NJ.* (2013) 996:195–202. doi: 10.1007/978-1-62703-354-1_11

27. Yang Y, Dicko C, Bain CD, Gong Z, Jacobs RMJ, Shao Z, et al. Behavior of silk protein at the air–water interface. *Soft Matter.* (2012) 8:9705–12. doi: 10.1039/c2sm26054a

28. Punitha V, Raman SS, Parthasarathi R, Subramanian V, Rao JR, Nair BU, et al. Molecular dynamics investigations on the effect of D amino acid substitution in a triple-helix structure and the stability of collagen. *J Phys Chem B.* (2009) 113:8983–92. doi: 10.1021/jp808690m

29. Li C, Tian H, Duan L, Tian Z, Li G. Characterization of acylated pepsinsolubilized collagen with better surface activity. *Int J Biol Macromol.* (2013) 57:92– 8. doi: 10.1016/j.ijbiomac.2013.02.021

30. Cabra V, Arreguin R, Vazquez-Duhalt R, Farres A. Effect of alkaline deamidation on the structure, surface hydrophobicity, and emulsifying properties of the Z19 alpha-zein. J Agric Food Chem. (2007) 55:439–45. doi: 10.1021/jf061002r

31. Dexter AF, Middelberg APJ. Peptides as functional surfactants. *Ind Eng Chem Res.* (2008) 47:6391–8. doi: 10.1021/ie800127f

32. Xu Q, Hong H, Wu J, Yan X. Bioavailability of bioactive peptides derived from food proteins across the intestinal epithelial membrane: a review. *Trends Food Sci Technol.* (2019) 86:399–411. doi: 10.1016/j.tifs.2019.02.050

33. Zhang Z, Wang J, Ding Y, Dai X, Li Y. Oral administration of marine collagen peptides from Chum Salmon skin enhances cutaneous wound healing and angiogenesis in rats. *J Sci Food Agric*. (2011) 91:2173–9. doi: 10.1002/jsfa.4435

34. Mei F, Liu J, Wu J, Duan Z, Chen M, Meng K, et al. Collagen peptides isolated from *salmo salar* and *tilapia nilotica* skin accelerate wound healing by altering cutaneous microbiome colonization *via* upregulated NOD2 and BD14. *J Agric Food Chem.* (2020) 68:1621–33. doi: 10.1021/acs.jafc.9b08002

35. Song H, Zhang S, Li B. Ingestion of collagen peptides prevents bone loss and improves bone microarchitecture in chronologically aged

mice—Science Direct. J Funct Foods. (2019). 52:1-7. doi: 10.1016/j.jff.2018. 10.026

36. Lee EJ, Hur J, Ham SA, Jo Y, Lee S, Choi M-J, et al. Fish collagen peptide inhibits the adipogenic differentiation of preadipocytes and ameliorates obesity in high fat diet-fed mice. *Int J Biol Macromol.* (2017) 104:281–6. doi: 10.1016/j.ijbiomac.2017.05.151

37. O'Keeffe MB, Norris R, Alashi MA, Aluko RE, FitzGerald RJ. Peptide identification in a porcine gelatin prolyl endoproteinase hydrolysate with angiotensin converting enzyme (ACE) inhibitory and hypotensive activity. *J Funct Foods*. (2017) 34:77– 88. doi: 10.1016/j.jff.2017.04.018

38. Mei F, Duan Z, Chen M, Lu J, Zhao M, Li L, et al. Effect of a high-collagen peptide diet on the gut microbiota and short-chain fatty acid metabolism. *J Funct Foods*. (2020) 75:104278. doi: 10.1016/j.jff.2020.104278

39. Blachier F, Beaumont M, Portune KJ, Steuer N, Lan A, Audebert M, et al. Highprotein diets for weight management: Interactions with the intestinal microbiota and consequences for gut health. A position paper by the my new gut study group. *Clin Nutr.* (2019) 38:1012–22. doi: 10.1016/j.clnu.2018.09.016

40. Joint FAO/WHO/UNU Expert Consultation on Protein and Amino Acid Requirements in Human Nutrition 2002 : Geneva S, Nations F and AO of the U, Organization WH, University UN. Protein and amino acid requirements in human nutrition : report of a joint FAO/WHO/UNU expert consultation. World Health Organization (2007). xi, 265 p. Available online at: https://apps.who.int/iris/handle/10665/43411 (accessed August 1, 2022).

41. Markets R. Global Collagen Peptides Market Report 2021: Market to Reach \$822.9 Million by 2027 - Functional Foods and Immune Boosters Gain Prominence. GlobeNewswire News Room. (2021). Available online at https://www.globenewswire.com/en/news-release/2021/08/26/2286933/28124/en/Global -Collagen-Peptides-Market-Report-2021-Market-to-Reach-822-9-Million-by-2027-

Functional-Foods-and-Immune-Boosters-Gain-Prominence.html (accessed August 1, 2022).

42. Lacerda Sanches V, Alves Peixoto RR, Cadore S. Phosphorus and zinc are less bioaccessible in soy-based-beverages in comparison to bovine milk. *J Funct Foods.* (2020) 65:103728. doi: 10.1016/j.jff.2019.103728

43. Silanikove N, Leitner G, Merin U. The interrelationships between lactose intolerance and the modern dairy industry: global perspectives in evolutional and historical backgrounds. *Nutrients.* (2015) 7: 7312–31. doi: 10.3390/nu7095340

44. Ugidos-Rodríguez S, Matallana-González MC, Sánchez-Mata MC. Lactose malabsorption and intolerance: a review. *Food Funct.* (2018) 9:4056–68. doi: 10.1039/C8FO00555A

45. Flom JD, Sicherer SH. Epidemiology of cow's milk allergy. *Nutrients*. (2019) 11:1051. doi: 10.3390/nu11051051

46. Jo J, Garssen J, Knippels L, Sandalova E. Role of cellular immunity in cow's milk allergy: pathogenesis, tolerance induction, and beyond. *Mediators Inflamm.* (2014) 2014:1–10. doi: 10.1155/2014/249784

47. Seves SM, Verkaik-Kloosterman J, Biesbroek S, Temme EH. Are more environmentally sustainable diets with less meat and dairy nutritionally adequate? *Public Health Nutr.* (2017) 20:2050–62. doi: 10.1017/S1368980017000763

48. Avirineni BS, Singh A, Zapata RC, Phillips CD, Chelikani PK. Dietary whey and egg proteins interact with inulin fiber to modulate energy balance and gut microbiota in obese rats. *J Nutr Biochem.* (2022) 99:108860. doi: 10.1016/j.jnutbio.2021.108860

49. Dávalos A, Miguel M, Bartolomé B, López-Fandino R. Antioxidant activity of peptides derived from egg white proteins by enzymatic hydrolysis. *J Food Prot.* (2004) 67:1939–44. doi: 10.4315/0362-028X-67.9.1939

50. You S-J, Udenigwe CC, Aluko RE, Wu J. Multifunctional peptides from egg white lysozyme. *Food Res Int.* (2010) 43:848–55. doi: 10.1016/j.foodres.2009.12.004

51. Albenzio M, Santillo A, Caroprese M, Della Malva A, Marino R. Bioactive peptides in animal food products. *Foods.* (2017)6:35. doi: 10.3390/foods6050035

52. ToTu beverage egg white product/capriovus. Available online at: https://capriovus.eu/en/totu-beverage-egg-white-product/ (accessed July 27, 2022).

53. Wang J, Chi Y, Cheng Y, Zhao Y. Physicochemical properties, in vitro digestibility and antioxidant activity of dry-heated egg white protein. *Food Chem.* (2018) 246:18–25. doi: 10.1016/j.foodchem.2017.10.128

54. Yuan S. Ming-wei I, Qi-qiang H, Larsson SC. Egg, cholesterol and protein intake and incident type 2 diabetes mellitus: Results of repeated measurements from a prospective cohort study. *Clin Nutr.* (2021) 40:4180–6. doi: 10.1016/j.clnu.2021.01.041

55. Bayram HM, Ozturkcan A. Added sugars and non-nutritive sweeteners in the food supply: Are they a threat for consumers? *Clin Nutr ESPEN*. (2022) 49:442–8. doi: 10.1016/j.clnesp.2022.03.006

56. Moyer RA, Hummer KE, Finn CE, Frei B, Wrolstad RE. Anthocyanins, phenolics, and antioxidant capacity in diverse small fruits: vaccinium, rubus, and ribes. J Agric Food Chem. (2002) 50:519–25. doi: 10.1021/jf011062r

57. Hidas KI, Németh C, Nguyen LLP, Visy A, Tóth A, Barkó A, et al. Effect of cryogenic freezing on the rheological and calorimetric properties of pasteurized liquid egg yolk. *Czech J Food Sci.* (2021) 39:181–8. doi: 10.17221/37/2021-CJFS

58. Ahmed J. "Chapter 15 - Rheological Properties of Gelatin and Advances in Measurement.," *Advances in Food Rheology and its Applications.* Woodhead Publishing Series in Food Science, Technology and Nutrition. Woodhead Publishing (2017). p. 377–404 doi: 10.1016/B978-0-08-100431-9.00015-2

59. Ahmed J, Ptaszek P, Basu S. "Chapter 1 - Food Rheology: Scientific Development and Importance to Food Industry." *Advances in Food Rheology and its Applications*. Woodhead Publishing Series in Food Science, Technology and Nutrition. Woodhead Publishing (2017). p. 1–4 doi: 10.1016/B978-0-08-100431-9.00001-2

60. Herschel WH, Bulkley R. Konsistenzmessungen von Gummi-Benzollösungen. Kolloid-Z. (1926) 39:291–300. doi: 10.1007/BF01432034

61. Lee J, Durst RW, Wrolstad RE. Collaborators: determination of total monomeric anthocyanin pigment content of fruit juices, beverages, natural colorants, and wines by the pH differential method: collaborative study. *J AOAC Int.* (2005) 88:1269–78. doi: 10.1093/jaoac/88.5.1269

62. Taghavi T, Patel H, Akande OE, Galam DCA. Total anthocyanin content of strawberry and the profile changes by extraction methods and sample processing. *Foods.* (2022) 11:1072. doi: 10.3390/foods11081072

63. Moure A, Pazos M, Medina I, Domínguez H, Parajó JC. Antioxidant activity of extracts produced by solvent extraction of almond shells acid hydrolysates. *Food Chem.* (2007) 101:193–201. doi: 10.1016/j.foodchem.2006.01.017

64. Carletti A, Cardoso C, Lobo-Arteaga J, Sales S, Juliao D, Ferreira I, et al. Antioxidant and anti-inflammatory extracts from sea cucumbers and tunicates induce a pro-osteogenic effect in *Zebrafish Larvae. Front Nutr.* (2022) 9:833. doi: 10.3389/fnut.2022.888360

65. Rumbaoa RGO, Cornago DF, Geronimo IM. Phenolic content and antioxidant capacity of Philippine sweet potato (*Ipomoea batatas*) varieties. *Food Chem.* (2009) 113:1133–8. doi: 10.1016/j.foodchem.2008.08.088

66. Musilova J, Lidikova J, Vollmannova A, Frankova H, Urminska D, Bojnanska T. Toth T. Influence of heat treatments on the content of bioactive substances and antioxidant properties of sweet potato (*Ipomoea batatas L*). *Tubers J Food Qual.* (2020) 2020:e8856260. doi: 10.1155/2020/8856260

67. Box GEP, Draper NR. Empirical Model-Building and Response Surfaces. New York: Wiley. (1987).

68. Holdsworth SD. Applicability of rheological models to the interpretation of flow and processing behaviour of fluid food products. *J Texture Stud.* (1971) 2:393–418. doi: 10.1111/j.1745-4603.1971.tb00589.x

69. Glicksman M. Gum Technology in the Food Industry. Cambridge: Academic Press (1969).

70. Wang H, Wang CN, Guo MR. Effects of addition of strawberry juice pre- or postfermentation on physiochemical and sensory properties of fermented goat milk. *J Dairy Sci.* (2019) 102:4978–88. doi: 10.3168/jds.2018-15750

71. Penna ALB, Sivieri K, Oliveira MN. Relation between quality and rheological properties of lactic beverages. *J Food Eng.* (2001) 49:7–13. doi: 10.1016/S0260-8774(00)00179-5

72. Dogaru DV, Poiana M-A, Mateescu C, Moigradean D, Stoin D, Costescu C, et al. Rheological behavior of some berry milk-based-beverages with enhanced functionality. J Agroaliment Process Technol. (2014) 20:376-82. Available online at: https://www.sematicscholar.org/paper/Rheological-behavior-of-some-berry-milk-based-with-Dogaru-Poiana/0f5e006a7a4abff750e0bdc232d9091dc6a4e1c0

73. Domagala J, Sady M, Grega T, Bonczar G. The influence of storage time on rheological properties and texture of yoghurts with the addition of oat-maltodextrin as the fat substitute. *Int J Food Prop.* (2005) 8:395–404. doi: 10.1081/JFP-200059497

74. Koca I, Karadeniz B. Antioxidant properties of blackberry and blueberry fruits grown in the black sea region of turkey. *Sci Hortic.* (2009) 121:447–50. doi: 10.1016/j.scienta.2009.03.015

75. Trigueros L, Wojdyło A. Sendra E. Antioxidant activity and protein–polyphenol interactions in a pomegranate (*Punica granatum L*). Yogurt J Agric Food Chem. (2014) 62:6417–25. doi: 10.1021/jf501503h

76. Raikos V, Ni H, Hayes H, Ranawana V. Antioxidant properties of a yogurt beverage enriched with salal (*Gaultheria shallon*) berries and blackcurrant (*Ribes nigrum*) Pomace during Cold Storage. *Beverages*. (2019) 5:2. doi: 10.3390/beverages5010002

77. Mustafa AM, Angeloni S, Abouelenein D, Acquaticci L, Xiao J, Sagratini G, et al. new HPLC-MS/MS method for the simultaneous determination of 36 polyphenols in blueberry, strawberry and their commercial products and determination of antioxidant activity. *Food Chem.* (2022) 367:130743. doi: 10.1016/j.foodchem.2021.130743

78. Wang H, Cao G, Prior RL. Total antioxidant capacity of fruits. J Agric Food Chem. (1996) 44:701–5. doi: 10.1021/jf950579y

79. Rojas-Ocampo E, Torrejón-Valqui L, Muñóz-Astecker LD, Medina-Mendoza M, Mori-Mestanza D, Castro-Alayo EM. Antioxidant capacity, total phenolic content and phenolic compounds of pulp and bagasse of four Peruvian berries. *Heliyon.* (2021) 7:e07787. doi: 10.1016/j.heliyon.2021.e07787

80. Žlabur JŠ, Mikulec N, DoŽdor L, Duralija B, Galić A, Voća S. Preservation of biologically active compounds and nutritional potential of quick-frozen berry fruits of the genus rubus. *Processes*. (2021) 9:1940. doi: 10.3390/pr9111940

81. Yazdizadeh Shotorbani N, Jamei R, Heidari R. Antioxidant activities of two sweet pepper *Capsicum annuum L*. varieties phenolic extracts and the effects of thermal treatment Avicenna. *J Phytomedicine*. (2013) 3:25–34. Available online at: https://pubmed. ncbi.nlm.nih.gov/25050256/

82. López J, Uribe E, Vega-Gálvez A, Miranda M, Vergara J, Gonzalez E, et al. Effect of air temperature on drying kinetics, vitamin C, antioxidant activity, total phenolic content, non-enzymatic browning and firmness of blueberries variety O'Neil. *Food Bioprocess Technol.* (2010) 3:772–7. doi: 10.1007/s11947-009-0306-8