#### Check for updates

#### **OPEN ACCESS**

EDITED BY Robert McGovern, University of Minnesota Twin Cities, United States

#### REVIEWED BY

Ildefonso Rodriguez-Leyva, Autonomous University of San Luis Potosi, Mexico Astrid Bertsche, Universitätsmedizin Greifswald, Germany

\*CORRESPONDENCE Beshada Zerfu Woldegeorgis Seshadazerfu@gmail.com

SPECIALTY SECTION This article was submitted to Epilepsy, a section of the journal Frontiers in Neurology

RECEIVED 04 November 2022 ACCEPTED 10 February 2023 PUBLISHED 28 February 2023

#### CITATION

Woldegeorgis BZ, Anjajo EA, Korga TI, Yigezu BL, Bogino EA, Tema HT, Alemu HB, Boda TI, Daba DA, Gobena N and Obsa MS (2023) Ethiopians' knowledge of and attitudes toward epilepsy: A systematic review and meta-analysis. *Front. Neurol.* 14:1086622. doi: 10.3389/fneur.2023.1086622

#### COPYRIGHT

© 2023 Woldegeorgis, Anjajo, Korga, Yigezu, Bogino, Tema, Alemu, Boda, Daba, Gobena and Obsa. This is an open-access article distributed under the terms of the Creative Commons Attribution License (CC BY). The use, distribution or reproduction in other forums is permitted, provided the original author(s) and the copyright owner(s) are credited and that the original publication in this journal is cited, in accordance with accepted academic practice. No use, distribution or reproduction is permitted which does not comply with these terms.

# Ethiopians' knowledge of and attitudes toward epilepsy: A systematic review and meta-analysis

Beshada Zerfu Woldegeorgis<sup>1\*</sup>, Eyosiyas Abreham Anjajo<sup>1</sup>, Tesfalem Israel Korga<sup>2</sup>, Berhanu Lijalem Yigezu<sup>3</sup>, Efa Ambaw Bogino<sup>4</sup>, Habtamu Tieka Tema<sup>5</sup>, Henok Berhanu Alemu<sup>1</sup>, Tesfalem Israel Boda<sup>1</sup>, Dugo Angasa Daba<sup>6</sup>, Negeso Gobena<sup>6</sup> and Mohammed Suleiman Obsa<sup>7</sup>

<sup>1</sup>Department of Internal Medicine, Wolaita Sodo University, Wolaita Sodo, Ethiopia, <sup>2</sup>Department of Pathology, Wolaita Sodo University, Wolaita Sodo, Ethiopia, <sup>3</sup>Department of Obstetrics and Gynecology, Wolaita Sodo University, Wolaita Sodo, Ethiopia, <sup>4</sup>Department of Dermatovenereology, Wolaita Sodo University, Wolaita Sodo, Ethiopia, <sup>6</sup>Department of Surgery, Wolaita Sodo, Ethiopia, <sup>6</sup>Department of Anesthesia, Hawasa University, Hawassa, Ethiopia, <sup>7</sup>Department of Anesthesia, Arsi University, Assela, Ethiopia

**Background:** Epilepsy remains one of the world's most common neurological diseases, but it appears to be widely misunderstood, particularly in under-resourced countries like Ethiopia. Improving individuals' knowledge and attitude toward epilepsy is critical for reducing the multifaceted impacts of epilepsy. Therefore, in this study, we sought to estimate the pooled levels of good knowledge and a favorable attitude toward epilepsy and also identify the associated factors using available data collected from different segments of the population.

**Methods:** Articles were searched in international electronic databases. A standardized Microsoft Excel spreadsheet and STATA software version 16 were used for data extraction and analysis, respectively. The Preferred Reporting Items for Systematic Reviews and Meta-Analysis (PRISMA) checklist was used to write this report. The random-effect meta-analysis model was used to estimate Der Simonian-Laird's pooled effect. Statistical heterogeneity of the meta-analysis was checked *via* Higgins and Thompson's  $I^2$  statistics (0–100%), and Cochran's Q test at P < 0.10. Subgroups, based on the study regions, and sensitivity analyses were also performed. Publication bias was examined subjectively using funnel plots and objectively using the nonparametric rank correlation test of Begg and the regression-based test of Egger for small study effects with P < 0.05 considered to indicate potential publication bias. Furthermore, the Trim-and-fill method of Duval and Tweedie was used to explore sources of publication bias for the favorable level of attitudes toward epilepsy.

**Result:** A total of 12 studies with 6,373 study participants and 10 studies with 5,336 study participants were included to estimate the pooled level of good epilepsy knowledge and favorable attitudes respectively. The overall estimated levels of good epilepsy knowledge and favorable attitudes toward epilepsy among Ethiopians were 47.37% [(95% CI: 35.00, 59.74),  $l^2 = 99.2$ , P < 0.001] and 46.83%[(95% CI: 32.75, 60.90),  $l^2 = 99.2$ , P < 0.001] respectively. Subgroup analysis revealed that the pooled level of good epilepsy knowledge was 48.51% [(95% CI: 38.95, 58.06),  $l^2 = 95.6\%$ , P < 0.001] in the Amhara region.

**Conclusion:** In the current review, we found out that there is a huge knowledge gap and an unfavorable level of attitudes towardepilepsy, which demand immediate public health action as well as a targeted policy intervention.

KEYWORDS

attitudes, awareness, epilepsy, Ethiopia, knowledge

## Background

Epilepsy is defined as at least two unprovoked seizures occurring in a time frame of more than 24 h apart. It is also considered present when the recurrence rate of a single unprovoked seizure is more than 60% over the next 10 years, or when a diagnosis of epilepsy syndrome is made (1, 2).

Epilepsy affects people of all races, social classes, national boundaries, and all ages, but has a bimodal distribution with the highest risk in the youngest and oldest age groups (3). To date, over 70 million people have been affected by epilepsy, and it is responsible for about 1% of the global burden of disease (4). As a result, epilepsy has grown to be a major health concern (5). Furthermore, due to the higher incidence of symptomatic epilepsy following, for instance, birth asphyxia, cerebral malaria, other central nervous system infections, head trauma, birth injury and so on, low and middle-income countries constitute  $\sim$ 80% of the global incidence (80–100 per 100,000 people per year) of epilepsy, where the condition remains largely untreated (6).

The estimated proportion of the general population with active epilepsy (i.e continuing seizures or with the need for treatment) was estimated to be 32.7 million people worldwide (7). Besides, the cumulative lifetime incidence of epilepsy is 3% and more than half of the disorders start in childhood. The annual prevalence is 0.5-1% (8), meaning it is an unrecognized and underreported public health problem around the world (7). Over 85% of people with the disease do not start treatment, and ~90% of those who are untreated are unaware that epilepsy treatments exist (9).

A meta-analysis of a door-to-door population-based survey involving 1,137,491 people in Sub-Saharan Africa revealed that 16 per 1,000 people had active epilepsy, with only modest variations between regions (10). Despite the scarcity of epilepsy research in Ethiopia, a door-to-door survey in Zay villages (in 2006), Oromia region, found a high prevalence rate of active epilepsy of 29.5 per 1,000 people (11). A similar study in central Ethiopia (1986–1988), involving 60,820 inhabitants, reported an active epilepsy prevalence of 5.2 per 1,000 people (12).

The jeopardy of epilepsy is multidimensional and grave; the onset of seizures is usually explosive and unpredictable, imposing a substantial risk of physical injury, hospitalization, and death, and negatively inflicting a patient's mental health, often resulting in anxiety, depression, or cognitive impairment, stigmatization and its social and economic depression (5, 13).

Religious and sociocultural beliefs have detrimental effects on the type of epilepsy care and treatment that people with epilepsy (PWE) should receive. Many African communities associate epilepsy with evil spirits and superstitions, urging traditional healers, fey priests, and religious leaders to treat them (14, 15). Although epilepsy is a common disorder and there are highly effective and low-cost treatment options, the disease is widely misunderstood by others and the patients themselves (5). Thus, in developing countries, 60–90% of PWE do not receive treatment (16).

The level of knowledge and exhibited attitudes of individuals have an impact on epilepsy stigma (17). A national wide survey conducted in Italy pointed out that 93.4% of the population had good knowledge of epilepsy (18).

Uslu et al. (17) reported hospital staff had moderate knowledge and a favorable attitude, in a hospital located on the eastern side of Turkey. In a systematic review by Jones et al. (19), it was underscored that teachers in all parts of the world where they had been studied had inadequate knowledge of epilepsy and negative attitudes toward epilepsy. Moreover, studies in the Kuwaiti population demonstrated that ~97.6% of sampled population had good knowledge, but a far more negative attitude toward epilepsy (20, 21).

People with epilepsy have been denied necessary care and assistance due to a lack of adequate understanding and favorable attitudes among the general public. Improving the general public's knowledge and attitude toward epilepsy, as well as that of schoolteachers and students, epilepsy patients, relatives of PWE, and healthcare workers is critical for reducing stigma, drug adherence problems, withdrawal from school among students with epilepsy, and other multifaceted impacts of epilepsy. However, existing primary studies of knowledge and attitude toward epilepsy in Ethiopia have reported very discrepant and inconsistent results, which call for a growing demand to conduct systematic reviews and meta-analyses.

Therefore, the current review aimed to show the pooled estimate for the level of good knowledge and favorable attitude toward epilepsy in Ethiopia and identify the associated factors. The findings of the current review will hopefully serve as a springboard for large-scale community and institutional-based educational intervention packages focusing on different segments

Abbreviations: CI, confidence interval; JBI, Johanna Briggs Institute; PRISMA, preferred reporting items for systematic reviews and meta-analyses; PWE, people with epilepsy; SNNPRs, Southern Nations Nationalities Peoples' Regional State.

of the population. This is certainly relevant in Ethiopia, where the burden of epilepsy is brisk.

# **Methods**

### Study protocol registration

This systematic review and meta-analysis was undertaken to estimate the level of good knowledge of and favorable attitudes toward epilepsy among Ethiopians and to identify the associated factors. The study protocol for this review was registered in an international database, the Prospective Register of Systematic Reviews (PROSPERO), by the University of York Center for Reviews and Dissemination (CRD), on May 10, 2022 (https://www.crd.york.ac.uk/prospero/display\_record.php? ID=CRD42022327872, identifier: CRD42022327872) to promote and maintain transparency in the systematic review process, minimize the risk of reporting bias, and reduce unnecessary review duplication. Furthermore, while the review was in progress, a protocol amendment was made (July 2, 2022) regarding the title, review stages, and completion dates of the review, and records were submitted online to the CRD editorial team. A 17-item Preferred Reporting Items for Systematic Reviews and Meta-Analyses Protocols (PRISMA-P) 2015 checklist was used to guide protocol development (22).

## Reporting

The Preferred Reporting Items for Systematic Reviews and Meta-Analyses (PRISMA) 2020 Checklist was used to report the review's findings (23) (Supplementary Table 1).

## Inclusion criteria

The inclusion criteria for this review were based on the study characteristics and report characteristics determined by using the CoCoPop (condition, context, and population) mnemonic (24). Thus, we included all observational studies (cross-sectional studies, case-control studies, and cohort studies). **Participants/Population**: The general public, school teachers, students, people with epilepsy, healthcare workers, relatives, or families of PWE who participated in the studies that assessed the level of knowledge and attitudes toward epilepsy and/or associated factors were considered. **Context:** Limited to primary studies conducted in Ethiopia. **Language of publication**: Articles reported in English were included. **Years of publication**: Articles published between 2010 and 2022 were included.

## **Exclusion criteria**

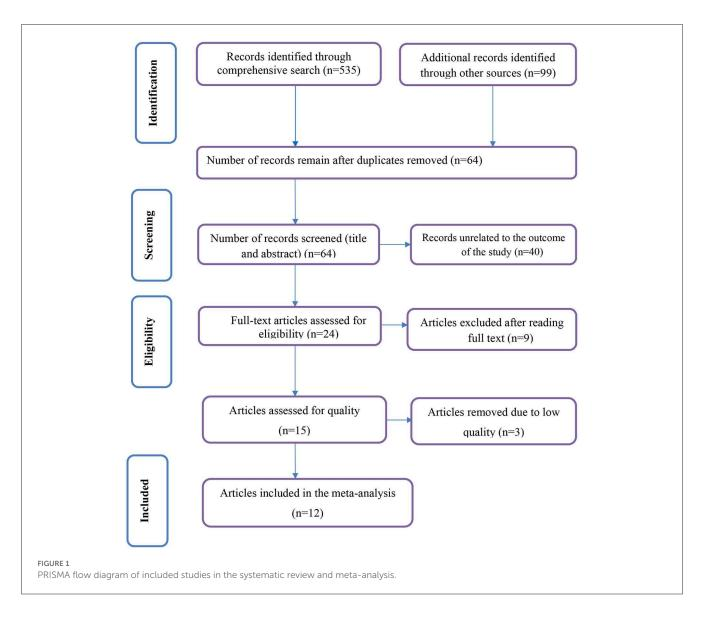
Studies without full-text access; articles that contained insufficient information; findings from personal opinions; articles reported outside the scope of the outcome of interest; qualitative study design; case reports; case series; letters; unpublished data; and previous systematic reviews were filtered out.

#### Information sources and search strategy

Literature search strategies were developed using medical subject headings (MeSH) and text words related to the outcomes of the study. The search typically included the following electronic bibliographic databases: Excerpta Medica database, PubMed, Web of Science, African Journal of Online, Google Scholar, and Cochrane Library to ensure complete coverage of the topic by accounting for variability between the indexing in each database. The literature search was limited to studies published in the English language between 1st January 2010 and February 30th, 2022 which explored epilepsy knowledge, attitudes, and/or associated factors among Ethiopians. The reference lists of included studies identified through the search were scanned to ensure literature saturation. Where necessary, we also searched the authors' files to ensure that all relevant materials had been captured. For the advanced search in PubMed, the following steps comprised the search process: Initially, the search statement was divided into four main concepts: epilepsy, knowledge, attitude, and Ethiopia. Subsequently, we gathered keywords from Google scholar, Wikipedia, and Google for each concept, which was then searched independently in PubMed to find MeSH terms in the MeSH hierarchy tree and then combined in an advanced search. Boolean operators (AND and OR) were used to combine these four concepts as follows: (((Knowledge) OR ("Knowledge" [Mesh]))) AND (("Attitude" [text word]) OR ("Attitude" [MeSH Terms])) AND (("Ethiopia" [Mesh]) OR (Ethiopia\* (text word))). Finally, we filtered the results to include just the most relevant ones. The search was double-blinded and conducted from February 30<sup>th</sup> to April 20, 2022, by two authors (BW and MO). A separate file with the search details was supplied (Supplementary Table 2).

### Study selection procedures

The articles that were found through the electronic database searches were exported to the reference management software, Zotero, where duplicate studies were then eliminated. Two authors ( BW and MO) independently screened the titles and abstracts that were obtained by the search against the inclusion criteria. To describe the extent to which assessments by multiple authors are similar, inter-rater agreement was calculated after referring to the Cochrane handbook for systematic reviews. In this case, a kappa value of 0.75 and above was considered, indicating excellent agreement. The screened articles were then subjected to a full article review by two independent authors (NG and EA). A predefined eligibility criterion was used to determine which records were relevant and should be included in the review. Where more information was required to answer queries regarding eligibility, the remaining authors were involved. Disagreements were resolved through discussion. Moreover, the reasons for excluding the articles were recorded at each step.



### Data extraction

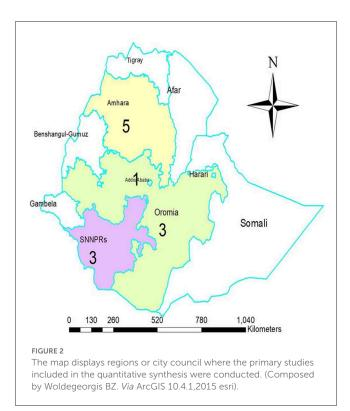
Two authors (BW and MO) abstracted the relevant data independently by using a standardized Microsoft Excel spreadsheet. For data extraction, JBI-adopted formats were employed (25). The first author's name, sample characteristics, regions of study, year of publication, study design, study area, outcome measures, timing and procedures of data collection, response rates, knowledge of and attitudes toward epilepsy were collected. The reliability agreement among the data extractors was evaluated and verified using Cohan's kappa coefficient after data was recovered from 30 percent of the primary studies. As a consequence, the kappa coefficient's strength of agreement was divided into four categories: low (0.20), fair (0.21-0.40), moderate (0.41-0.60), good (0.61-0.80), and virtually perfect agreement (0.81-1) (26). A kappa statistic value of more than or equal to 0.5 was regarded as congruent and acceptable. In the case of disagreements between the two data extractors, a third author (EA) was involved in adjudicating unresolved disagreements through discussion and rechecking of the original articles.

# Study definition and outcome measurement

In terms of good epilepsy knowledge, we calculated the point estimate after directly taking the absolute number of participants who were reported by the authors of the primary studies as having an adequate or good level of knowledge based on the "yes" or "no" response (27-29), and scoring mean and above (30-37). Similarly, we computed the point estimate of favorable attitudes from the absolute frequencies of participants found to have favorable attitudes based on the mean and above score (27-36) considering the existence of some heterogeneity in the operationalization of the outcome. Finally, we determined that a score of 50% and above indicated good knowledge and positive attitudes.

Furthermore, associated factors were narrated in texts as sociodemographic and other related characteristics as we identified insufficient data on factors influencing Ethiopians' knowledge of and attitudes toward epilepsy to conduct the meta-analysis, and the included primary studies that assessed the determinant factors had





heterogeneous explanatory variables classification concerning the outcome variables.

# Methodological quality (risk of bias) assessment

To assess the quality of the studies, the Joana Briggs Institute (JBI) critical appraisal checklists (38) for cross-sectional study (analytical or descriptive) were employed. Three authors (TK, NG, and BY) independently assessed the methodological quality of each study. In this manner, the following components were evaluated for studies reporting purely descriptive cross-sectional data: appropriateness of the sample frame for addressing the target population, sample size adequacy, study setting, and participants, and whether the data analysis was conducted with sufficient coverage of the identified sample, validity and reliability of the measurement, appropriateness of the statistical analysis, and adequacy and management of response (Supplementary Table 3). In addition, the JBI checklist assessed the following main components for the analytical cross-sectional studies: inclusion criteria, participants and settings, whether the exposure and outcome were measured validly and reliably, whether standard and objective criteria were used for measuring the outcome, confounding factors, and strategies used to deal with them, and the appropriateness of the statistical analysis (Supplementary Table 4). Disagreements were resolved through consultation with a third independent reviewer (EB). Studies with a score of 7 or higher after being evaluated against these criteria were considered low risk and included in this systematic review and meta-analysis.

#### Data synthesis and meta-analysis

The extracted data were imported from a Microsoft Excel spreadsheet into STATA MP 16 statistical software (StataCorp LP, 4905 Lakeway Drive, College Station, TX 7845, USA) for analysis. The heterogeneity of the results was visually examined via the forest plots with pooled estimates. Thus, its presence was confirmed subjectively with a lack of overlap between the confidence interval (CI).In addition, the statistical heterogeneity was explored more formally by using Cochran's Q-test  $(x^2)$ at P-value < 0.10 indicating significant heterogeneity. Another heterogeneity measure, Higgins and Thompson's I<sup>2</sup> statistics, was employed to estimate the percentages of the between-study variability where, 0, 25-50, 50-75, and ≥75% indicated no heterogeneity, low heterogeneity, moderate heterogeneity, and high heterogeneity respectively (22). The random-effect meta-analysis model was used to estimate Der Simonian and Laird's pooled effect due to the presence of considerable statistical heterogeneity. Subgroup meta-analysis based on the study regions as covariates, meta-regression, and sensitivity analyses were also performed to investigate the source of statistical heterogeneity. Publication or dissemination bias was examined subjectively using funnel plots and objectively using the non-parametric rank correlation test of Begg (39) and the regression-based test of Egger for small study effects (40), with P < 0.05 being taken into consideration to declare potential publication bias. In the presence of publication bias, the non-parametric trim-and-fill method of Duval and Tweedie was conducted. Results were presented in the form of tables, texts, and figures.

# Result

### Search and study selection

Our search was restricted to articles published in the English language between 1st January 2010 and February 30th, 2022 in the electronic databases of PubMed, Web of Science, and Excerpta Medica databaseE. In addition, Google, Google Scholar, and the African Journal of online were searched. Through systematic and manual searching, 634 primary articles were found. Due to duplication, 570 articles were removed. The remaining 64 were screened based on their title and abstract, with 40 beings eliminated as unrelated to our study. Finally, 24 full-text primary articles were evaluated against eligibility criteria, and 12 were selected for quantitative analysis (Figure 1).

#### Study characteristics

A total of 12 studies with 6,373 study participants for knowledge and 10 studies with a total of 5,336 study participants for attitudes toward epilepsy were included in this systematic review and meta-analysis. The sample size of the primary studies included in the review was significantly variable and ranged from (n = 135) (28) to (n = 840) (30) participants. Among the primary studies that reported gender (27–34, 36, 37, 41), ~3,434 (55.45%) of the participants were male.

Authors	Year	Region	Setting	Study design	Sampling methods	Sample size	Level of good knowledge	Level of favorable attitudes	Response rate
Molla et al. (27)	2021	SNNPR	Gedeo	Cross sectional	Multistage random sampling	732	73%	48.4%	97.0%
Asnakew et al. (33)	2020	Amhara	South Gondar	Cross sectional	Multistage random sampling	782	33.8%	33%	96.1%
Teferi and Shewangizaw (31)	2015	Oromia	sululta	Cross sectional	Multistage random sampling	660	59.8%	35.6%	96.8%
legesse et al. (37)	2022	SNNPR	Debub bench	Cross sectional	Multistage random Sampling	601	55.1%	Not reported	96.3%
Wubetu et al. (29)	2020	Amhara	Debre Berhan	Cross sectional	Systematic random sampling	596	56.4%	58.7%	98.0%
Henok et al. (30)	2017	SNNPR	Bench- Maji	Cross sectional	Purposive sampling	840	14.3%	13.2%	99.3%
Zeleke et al. (36)	2018	Amhara	Goncha Siso	Cross sectional	Stratified random sampling	600	52.5%	65.7%	94.6%
Negussie and Geleta (41)	2018	Oromia	Jimma	Cross sectional	Systematic random sampling	300	58.3%	Not reported	100%
Oumer et al. (32)	2020	Amhara	Lay- Armachiho	Cross sectional	Cluster random sampling	568	52.8%	52.1%	97.8%
Berhe et al. (28)	2017	Addis Ababa	Addis Ababa	Cross sectional	Consecutive counts	135	53.5%	74%	94.0%
Kassie et al. (35)	2014	Oromia	JUSH	Cross sectional	Not reported	180	12.2%	70%	100%
Ferede et al. (34)	2019	Amhara	Gonder	Cross sectional	Stratified random sampling	379	47.2%	64.1%	96.0%

TABLE 1 The characteristics of the studies included in the systematic review and meta-analysis.

SNNPRs-Southern Nationalities Peoples' Regional state; JUSH-Jimma University Specialized Hospital.

All studies employed cross-sectional research designs (27–37, 41). Of the primary studies included, three were conducted in Ethiopia's Southern Nations Nationalities Peoples' Regional State (SNNPRs) (27, 30, 37), five in Amhara Region State (29, 32–34, 36), another three in Oromia Regional State (31, 35, 41), and one in Addis Ababa, the nation's capital (28) (Figure 2).

In terms of the participants' category, eight studies were conducted among the general public or the community (27, 29-31, 33, 36, 37, 41). The remaining primary studies included school teachers (28, 32), people with epilepsy (35), and high school students (34). In the majority of primary studies (27, 29, 31-34, 36, 37, 41), representative study subjects were chosen using probability sampling techniques; two studies used consecutive participant counts (28, 30); however, one study did not mention the sampling methods that were employed (35). In addition, except in one study, which used focus group discussion on top of the interview (30), a self-administered or intervieweradministered survey tool was used to collect relevant data (27-29, 31-37, 41). To determine the level of good knowledge and favorable attitudes toward epilepsy, these primary studies utilized a yes or no response, Likert scale, modified Kilifi epilepsy beliefs, and attitude scale. The highest, 73.0%, and lowest, 12.2%, levels of good knowledge of epilepsy were reported in studies from SNNPRs, Gedeo by Molla et al. (27) and Oromia Regional

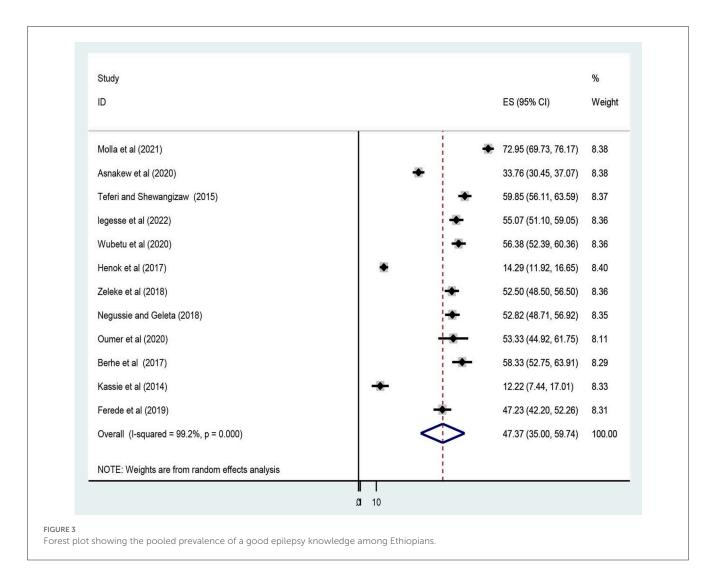
State, Jimma University Specialized Hospital by Kassie et al. (35), respectively.

Furthermore, ten of the twelve primary studies (27–36) that assessed attitudes reported the highest, 74% (28), and lowest, 13% (30), levels of favorable attitudes toward epilepsy, respectively. As to the study period, all included primary studies were conducted from 2014 to 2022 with response rates ranging from 94 to 100%. Studies that had a low risk during the quality assessment were all included in this review (Table 1).

# Level of knowledge and attitudes toward epilepsy

A meta-analysis was performed on 12 studies that reported a level of epilepsy knowledge and 10 studies that reported attitudes toward epilepsy. Given the substantial statistical heterogeneity in the fixed-effects model, the pooled estimate was determined using a random-effects model. Thus, an overall pooled prevalence of good level of epilepsy knowledge was only 47.37% [(95% CI: 35.00, 59.74),  $I^2 = 99.2$ , P < 0.001] (Figure 3).

Similarly, an overall pooled prevalence of favorable attitudes toward epilepsy among Ethiopians was only 46.83% [(95% CI: 32.75, 60.90),  $I^2 = 99.2$ , P < 0.001] (Figure 4).



# Subgroup meta-analysis

Subgroup analysis was conducted based on study regions due to the presence of marked heterogeneity. Thus, the level of good knowledge of epilepsy in the Amhara region was 48.51% [(95% CI: 38.95, 58.06),  $I^2 = 95.6\%$ , P < 0.001], followed by Oromia, 41.66% [(95% CI: 14.39, 68.93),  $I^2 = 99.2\%$ , P < 0.001] and SNNPRs, 47.42% [(95% CI: 8.95, 85.90),  $I^2 = 99.8\%$ , P < 0.001] (Figure 5).

Furthermore, the pooled prevalence of favorable attitudes in Amhara, Oromia, and SNNPRs was 55.34 [(95% CI: 38.89, 71.78),  $I^2 = 98.6\%, P < 0.001$ ], 52.68 [(95% CI: 18.98, 86.39),  $I^2 = 98.7\%, P < 0.001$ ], and 30.76% [(95% CI: 3.68, 65.20),  $I^2 = 99.6\%, P < 0.001$ ] respectively (Figure 6).

#### Meta-regression

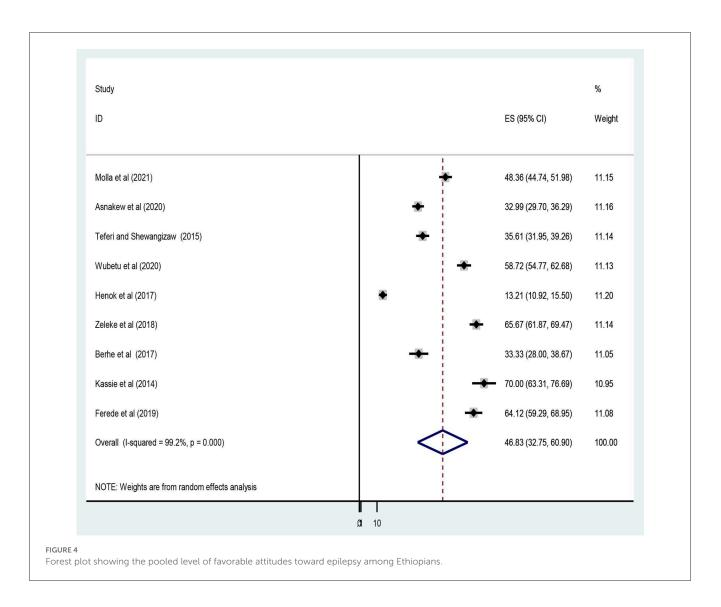
Random-effects meta-regression using sample size and year of publication as covariates was performed to explore the source of heterogeneity at a 5% significance level. As shown in Table 2, these covariates were not found to be the source of heterogeneity.

### Sensitivity meta-analyses

A leave-out-one sensitivity analysis was conducted to assess the impact of each study on the pooled level of favorable attitudes and a good level of knowledge regarding epilepsy while gradually excluding each study. Results showed that the combined level of good knowledge and favorable attitude did not significantly change as a result of the excluded study (Table 3).

### Publication bias (reporting bias)

Publication bias was assessed subjectively using a funnel plot and objectively by the regression-based test of Egger and the non-parametric rank correlation test of Begg at P < 0.05. A funnel plot showed some asymmetrical distribution (Figure 7), however, neither Egger's linear regression test (t = 1.55, P = 0.152) nor Begg's rank correlation test (z = 1.17, P = 0.244) was statistically significant for a good level of epilepsy knowledge, corroborating that there is no evidence of small study effects.



Regarding the favorable level of attitudes toward epilepsy the visual inspection of the funnel plot showed an asymmetrical distribution (Figure 8).

Moreover, the counter-enhanced funnel plot (Figure 9) showed that small studies were found in non-statistical significance (white area). So, the asymmetry may have been caused by the publication bias.

Similar findings were also observed when we performed the metric inverse counter-enhanced funnel plot (Figure 10).

When objectively evaluated against the Egger© regression test, the estimated bias coefficient (intercept) was 0.91385 with a standard error of 0.2732 giving a *P*-value of 0.012 and 95% CI (0.68–1.56). The test thus provides strong evidence for the presence of a small study effect. In addition, as shown in Figure 11 while only two points just touch the regression line the majority of the points were above the regression line.

Furthermore, we conducted the non-parametric trim-and-fill method of Duval and Tweedie, tests for funnel-plot asymmetry, which provides a way to assess the impact of missing studies because of publication bias on the meta-analysis. Thus, the trim and fill (metatrim) analysis showed the presence of four unpublished studies. Considering these studies in calculating the pooled prevalence yields, an estimated pooled prevalence of favorable attitude, which is adjusted for publication bias was found to be 29.74% [95% CI (14.70, 44.79), P < 0.001] (Figure 12).

# Discussion

To begin with, epilepsy is a common but widely misunderstood disease that primarily affects low and middle-income countries, particularly Ethiopia, a multi-cultural and multi-ethnic country. As a result, PWE faces a considerable stigma in society. Thus, good epilepsy knowledge is an important factor in reducing discrimination and negative attitudes toward epilepsy. According to the report by Tedrus et al. (42) people who lack good knowledge about epilepsy have unfavorable attitudes toward epilepsy. This review aimed to estimate the percentages of good epilepsy knowledge, and favorable attitudes toward epilepsy, and identify the associated factors. These results have been obtained from research conducted in various administrative regions of Ethiopia. According to the result of this random effect meta-analysis, the

				%
Authors	Year		ES (95% CI)	Weight
SNNPR				
Molla et al	2021	-	72.95 (69.73, 76.17)	8.38
egesse et al	2022	*	55.07 (51.10, 59.05)	8.36
Henok et al	2017	•	14.29 (11.92, 16.65)	8.40
Subtotal (I-squared	= 99.8%, p = 0.000)		47.42 (8.95, 85.90)	25.14
Amhara Asnakew et al	2020	-	33.76 (30.45, 37.07)	0 20
Nubetu et al	2020		56.38 (52.39, 60.36)	
Zeleke et al	2020		52.50 (48.50, 56.50)	
Dumer et al	2018		53.33 (44.92, 61.75)	
Ferede et al	2020		47.23 (42.20, 52.26)	
	= 95.6%, p = 0.000)		48.51 (38.95, 58.06)	
Subtotal (I-squared	= 55.878, p = 6.666)	-	48.51 (38.55, 58.66)	41.52
Oromia				
Teferi and Shewang	izaw 2015		59.85 (56.11, 63.59)	8 37
Negussie and Geleta		-	52.82 (48.71, 56.92)	
Kassie et al	2014	-	12.22 (7.44, 17.01)	
	= 99.2%, p = 0.000)		41.66 (14.39, 68.93)	
	0012/01 p 01000)			
Addis Ababa				
Berhe et al	2017	-	58.33 (52.75, 63.91)	8.29
Subtotal (I-squared	= .%, p = .)	$\diamond$	58.33 (52.75, 63.91)	
	Jesenda I			
Overall (I-squared =	99.2%, p = 0.000)	$\langle \rangle$	47.37 (35.00, 59.74)	100.00
NOTE: Weights are	from random effects analysis			
to i Li Worghto die				
		Ø 25 50 75		

pooled prevalence of good epilepsy knowledge among Ethiopians was only 47.37% (35.00–59.74). This result indicates that more than an average of Ethiopians are not knowledgeable about epilepsy and this was by far lower than previous studies conducted in Pakistan (77.5%) (43), South Korea (94%) (44), Italy 94%, Indonesia, and Croatia (97%) (45, 46), Cameroon (99.3%) (47), and among school teachers in Egypt (100%) (48). These discrepancies could be due to variability in the study population, sample size, study period, beliefs, culture, and ethnic background which affect knowledge about the disease.

On the other hand, the pooled level of good knowledge in this review is higher than in studies in Thailand (4.6%) (49), Nigeria (15.3%), and the 2000 United States population survey (25%) (50). In subgroup analyses, in the nation's capital, Addis Ababa, the pooled prevalence of good level of epilepsy knowledge was, 58.33% (52.75, 63.91) which was relatively higher than studies in Ethiopia's Oromia, 41.66% (14.39, 68.93), Amhara region, 48.51% (38.95, 58.06), and SNNPR's regions, 47.42% (8.95, 85.90). This could be due to public media being more accessible and the majority of health professionals being centrally located.

The goal of this systematic review and meta-analysis was also to estimate Ethiopians' attitudes toward epilepsy. Misconceptions and social misunderstandings about epilepsy may have a greater impact on the quality of life of patients than the seizure itself (51). Several studies have attempted to describe that the presence of misconceptions about epilepsy, such as epilepsy being untreatable, contagious, or a form of mental retardation, (43, 49, 52–56), "mad pig disease" (57), appear to aggravate the level of unfavorable attitudes.

Moreover, epilepsy is also known as "Gila Babi" in the local Malay language, despite its use being less common today. The phrase translates to "pig insanity" because "Gila" means insanity and "Babi" means pig (58). Chinese people have referred to similar characteristics as "goat or sheep insanity" (59). Such misconceptions about insanity or mental illness and epilepsy have been widely reported in Ethiopian studies that epilepsy is caused by evil spirits, or "setan" (it means devil in the local Amharic language); that it is contagious, or that it is a form of insanity (41, 60); hereditary, or a curse from God (41).

Regarding attitudes, the overall pooled prevalence of favorable attitudes toward epilepsy was only 46.83% (32.75, 60.90), which indicates that a significant proportion of Ethiopians have unfavorable attitudes toward epilepsy. The findings of the current review are significantly lower than studies in Cameron: South West region, (70.6%) (61), and North West region, (77.2%) (47); India, (77.7%) (62) Trinidad and Tobago, (93%) (63). This disparity could be attributed to differences in education, population composition, methodologies, and geographical variation, as well

Authors	Year	ES (95% CI)	% Weight
SNNPR			
Aolla et al	2021	48.36 (44.74, 51.9	8) <u>11.15</u>
lenok et al	2017	13.21 (10.92, 15.5)	0) 11.20
Subtotal (I-squared =	99.6%, p = 0.000)	30.76 (-3.68, 65.20	0) 22.34
Amhara			
snakew et al	2020	<ul> <li>32.99 (29.70, 36.2</li> </ul>	9) 11.16
Vubetu et al	2020	<b>58.72 (54.77, 62.6</b>	8) 11.13
Zeleke et al	2018	<ul> <li>➡ 65.67 (61.87, 69.4</li> </ul>	7) 11.14
erede et al	2019	64.12 (59.29, 68.9	5) 11.08
Subtotal (I-squared =	98.6%, p = 0.000)	55.34 (38.89, 71.7	8) 44.51
Dromia		1	
eferi and Shewangiz	aw 2015	· 35.61 (31.95, 39.2	6) 11.14
Kassie et al	2014	70.00 (63.31, 76.6	9) 10.95
Subtotal (I-squared =	= 98.7%, p = 0.000)	52.68 (18.98, 86.3	9) 22.10
Addis Ababa			
Berhe et al	2017	33.33 (28.00, 38.6	7) 11.05
Subtotal (I-squared =	:.%, p = .)	33.33 (28.00, 38.6	7) 11.05
Overall (I-squared =	99.2%, p = 0.000)	46.83 (32.75, 60.9	0) 100.00
NOTE: Weights are fr	om random effects analysis		

Forest plot showing a subgroup meta-analysis by region for the overall prevalence of favorable attitudes toward epilepsy among Ethiopians.

TABLE 2	Meta	regression	analysis	of factors	affecting	study	heterogeneity.
---------	------	------------	----------	------------	-----------	-------	----------------

Heterogeneity Coefficient source		Standard error	t	<b>P</b> > t	95% confidence interval		
Level of good epilepsy knowledge							
Sample size	-0.0063702	0.0239116	-0.27	0.796	-0.06044621	0.0477216	
Year of publication	3.895946	2.299045	1.69	0.124	-1.304855	9.096747	
Level of favorable attitude toward epilepsy							
Sample size	-0.0652294	0.0287732	-2.27	0.058	-0.1332672	0.0028084	
Year of publication	3.141156	2.763573	1.14	0.293	-3.393656	9.675968	

as a strong cultural perception of the disease. On the other hand, few studies have demonstrated findings lower than our study. To mention, the first report from the Population-based, epidemiological field laboratory in the BaVi (EPIBAVI) district of the Ha Tay province, Vietnam, by Tuan et al. (64) reported that only about 33% of the residents had favorable attitudes toward epilepsy. Furthermore, in studies conducted in Egypt, only 8% of participants had a favorable attitude (65). However, there were almost consistent reports of low levels of favorable attitudes in Ethiopia studies across its regions, ranging from 45% in a study conducted in Goncha Siso Enesie Woreda Rural Kebeles, East Gojjam, Amhara region (36) to 51% in the Menit community in Benchi-Maji Zone, SNNPR (30) corroborating that there were no significant differences in epilepsy attitudes across Ethiopia's geographical regions.

Furthermore previous primary studies reported factors influencing knowledge about and attitudes toward epilepsy.Thus, Abate et al. (29) found that having completed primary school, being married, not having witnessed a seizure, and not having heard about epilepsy were all associated with a low level of epilepsy

Study omitted	Estimate	95% con	fidence interval
Good knowledge			
Molla et al. (27)	45.024105	33.220181	56.828033
Asnakew et al. (33)	48.618805	34.996983	62.240623
Teferi and Shewangizaw (31)	46.234299	33.027714	59.440884
legesse et al. (37)	46.671364	33.306721	60.036007
Wubetu et al. (29)	46.552593	33.232292	59.872894
Henok et al. (30)	50.411606	40.792881	60.030331
Zeleke et al. (36)	46.906414	33.474293	60.338539
Negussie and Geleta (41)	46.877651	33.478882	60.276421
Oumer et al. (32)	46.845901	33.825302	59.866501
Berhe et al. (28)	46.382019	33.287518	59.476524
Kassie et al. (35)	50.562191	38.108547	63.015839
Ferede et al. (34)	47.386425	34.085598	60.687248
Combined	47.372136	35.003512	59.740761
Favorable attitude			
Molla et al. (27)	46.641052	30.795803	62.486298
Asnakew et al. (33)	48.573112	32.332233	64.813995
Teferi and Shewangizaw (31)	48.24185932	32.179947	64.303772
Wubetu et al. (29)	45.335846	30.325153	60.346542
Henok et al. (30)	51.023033	40.69265	61.35342
Zeleke et al. (36)	44.454826	30.306118	58.603535
Oumer et al. (32)	46.825359	32.753712	60.897007
Berhe et al. (28)	48.507038	33.071438	63.942635
Kassie et al. (35)	43.974228	29.3979	58.550556
Ferede et al. (34)	44.6679	30.002783	59.333019
Combined	46.82536	32.753714	60.897007

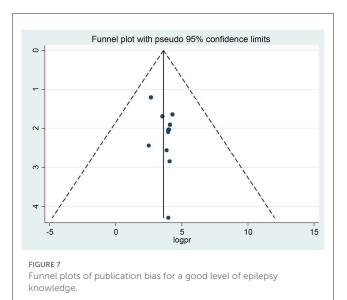
TABLE 3	Sensitivity analysis of pooled prevalence with each study
removed	one by one.

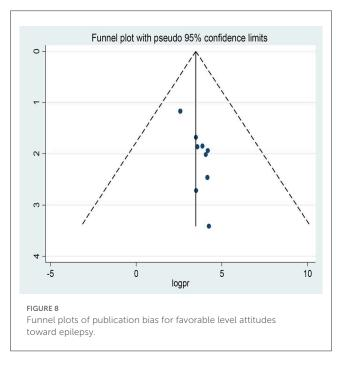
knowledge. The authors also mentioned in their study that 1,000 birr monthly income was an independent predictor of unfavorable attitude toward epilepsy in addition to these factors associated with a poor level of knowledge of epilepsy.

Individuals who did not attend modern education were more likely to have poor knowledge than those who completed high grades, according to Abate and his colleagues. The findings of this Ethiopian study were consistent with those of studies conducted in South India (66), and Ghana (67).

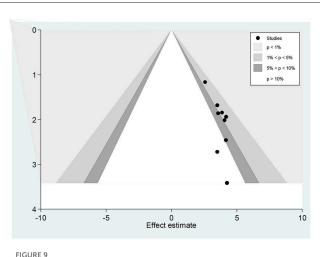
# Strengths and limitations of the study

This study avoided duplication of similar work because the protocol for it was registered. A double-blinded comprehensive search was conducted over a reputable period in more than seven

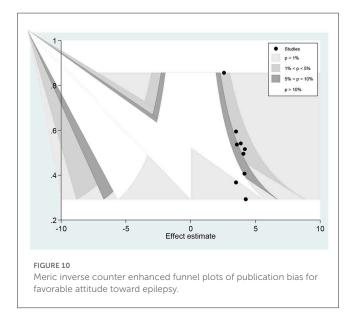




online databases to avoid missing published studies. In addition, more than two data abstractors were involved, and to ensure inter-rater agreement, we consulted the Cochrane handbook for systematic reviews. The newly amended JBI critical appraisal tool was used for quality assessment. Further analyses were conducted to explore sources of dissemination or publication biases. We followed the updated 2020 PRISMA checklist to compile the report. Furthermore, ArcGIS was employed to locate the number of primary studies in respective Ethiopian administrative regions. The limitations of this systematic review have also been acknowledged. One of the drawbacks was the skewed distribution of studies across Ethiopia's administrative regions. Because the majority of the studies included in the current meta-analysis were conducted in three Ethiopian regions: Amhara, Oromia, and SNNPRs. As a



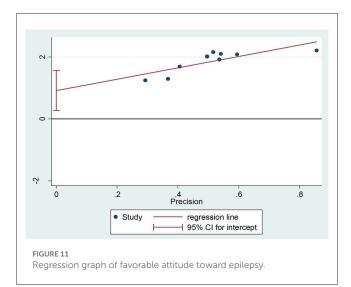


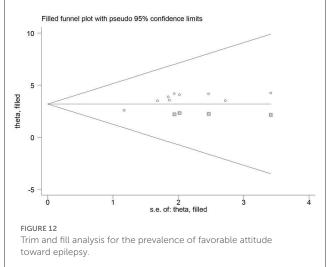


result, it may partly affect the pooled estimates as there may be sociocultural differences across regions within a country. However, the majority of the Ethiopian population resides in these three regions; therefore, the results can locate the policy interventions that should be taken to improve knowledge about and attitudes toward epilepsy. Furthermore, the results of this review should be interpreted with caution due to significant heterogeneity in pooled effect estimates. The determinant factors meta-analysis was not pooled due to limited studies that investigated factors associated with good levels of epilepsy knowledge as well as favorable levels of attitudes toward epilepsy.

# Conclusion and recommendations

The pooled random effect meta-analysis revealed a significant knowledge and attitude gap regarding epilepsy among Ethiopians.





Furthermore, previous studies have identified some of the factors such as residence, occupation, wealth index, and level of education as important and these may contribute to these gap in knowledge about and attitudes toward epilepsy. Therefore, we recommend that large-scale community and institutional-based educational intervention packages targeting different segments of the population be implemented in all Ethiopian administrative regions and city councils to reduce existing epilepsy knowledge and attitudes gaps through policy revision and engagement of local and international stakeholders.

# Author contributions

BW conceptualized the study, developed and registered the study protocol, and searched and screened articles. MO and BW were involved in data abstraction, statistical analysis, interpretation, and writing the initial and final drafts of the manuscript. EB, TK, NG, and BY were involved in the risk of bias assessment. EA, HA, HT, TB, DD, and NG contributed to

the statistical analysis and writing-up of the manuscript draft. All authors contributed to the article and approved the submitted version.

# Acknowledgments

We would like to thank the authors of the primary studies included in this systematic review and meta-analysis.

# **Conflict of interest**

The authors declare that the research was conducted in the absence of any commercial or financial relationships that could be construed as a potential conflict of interest.

# References

1. Fisher RS, Acevedo C, Arzimanoglou A, Bogacz A, Cross JH, Elger CE, et al. ILAE official report: a practical clinical definition of epilepsy. *Epilepsia*. (2014) 55:475–82. doi: 10.1111/epi.12550

2. Jameson JL, Kasper DL, Fauci AS, Hauser SL, Longo DL, Loscalzo J. Harrison's Principles of Internal Medicine. New York, NY: McGraw-Hill Education (2018).

3. Fisher RS, Boas WVE, Blume W, Elger C, Genton P, Lee P, et al. Epileptic seizures and epilepsy: definitions proposed by the International League Against Epilepsy (ILAE) and the International Bureau for Epilepsy (IBE). *Epilepsia*. (2005) 46:470–2. doi: 10.1111/j.0013-9580.2005.66104.x

4. Organization WH. Atlas: Epilepsy Care in the World. Geneva: World Health Organization (2005).

5. De Boer HM, Mula M, Sander JW. The global burden and stigma of epilepsy. *Epilepsy Behav.* (2008) 12:540-6. doi: 10.1016/j.yebeh.2007.12.019

6. Beghi E. The epidemiology of epilepsy. Neuroepidemiology. (2020) 54:185-91. doi: 10.1159/000503831

7. Ngugi AK, Bottomley C, Kleinschmidt I, Sander JW, Newton CR. Estimation of the burden of active and life-time epilepsy: a meta-analytic approach. *Epilepsia.* (2010) 51:883–90. doi: 10.1111/j.1528-1167.2009.02481.x

8. Kohler W, Reinger D. Nelson Textbook of Pediatrics, International Edition, 2-Volume Set. Philadelphia, PA: Elsevier, Inc. (2019).

9. Berhanu S, Alemu S, Asmera J, Prevett M. Primary care treatment of epilepsy in rural Ethiopia. *Ethiop J Health Dev.* (2002) 16:235–40. doi: 10.4314/ejhd.v16i3.9821

10. Owolabi LF, Adamu B, Jibo AM, Owolabi SD, Isa AI, Alhaji ID, et al. Prevalence of active epilepsy, lifetime epilepsy prevalence, and burden of epilepsy in Sub-Saharan Africa from meta-analysis of door-to-door population-based surveys. *Epilepsy Behav.* (2020) 103:106846. doi: 10.1016/j.yebeh.2019.106846

11. Almu S, Tadesse Z, Cooper P, Hackett R. The prevalence of epilepsy in the Zay Society, Ethiopia: an area of high prevalence. *Seizure*. (2006) 15:211–3. doi: 10.1016/j.seizure.2006.01.004

12. Tekle-Haimanot R, Forsgren L, Ekstedt J. Incidence of epilepsy in rural central Ethiopia. *Epilepsia*. (1997) 38:541–6.

13. Kerr MP. The impact of epilepsy on patients' lives. *Acta Neurol Scand.* (2012) 126:1–9. doi: 10.1111/ane.12014

14. Neligan A, Sander J. The treatment gap in epilepsy: a global perspective. *Epileptology*. (2013) 1:28–30. doi: 10.1016/j.epilep.2012.11.002

15. Mbuba CK, Ngugi AK, Fegan G, Ibinda F, Muchohi SN, Nyundo C, et al. Risk factors associated with the epilepsy treatment gap in Kilifi, Kenya: a cross-sectional study. *Lancet Neurol.* (2012) 11:688–96. doi: 10.1016/S1474-4422(12)70155-2

16. Meinardi H, Scott RA, Reis R, On Behalf Of The Ilae Commission on the Developing World JS. The treatment gap in epilepsy: the current situation and ways forward. *Epilepsia*. (2001) 42:136–49. doi: 10.1046/j.1528-1157.2001.32800.x

17. Uslu FI, Gökçal E, Gelişin Ö. Epilepsy-related knowledge and attitudes toward people with epilepsy among hospital staff in Van City, Turkey. *Epilepsy Behav.* (2020) 103:106261. doi: 10.1016/j.yebeh.2019.04.014

18. Mecarelli O, Capovilla G, Romeo A, Rubboli G, Tinuper P, Beghi E. Past and present public knowledge and attitudes toward epilepsy in Italy. *Epilepsy Behav.* (2010) 18:110–5. doi: 10.1016/j.yebeh.2010.03.004

# Publisher's note

All claims expressed in this article are solely those of the authors and do not necessarily represent those of their affiliated organizations, or those of the publisher, the editors and the reviewers. Any product that may be evaluated in this article, or claim that may be made by its manufacturer, is not guaranteed or endorsed by the publisher.

# Supplementary material

The Supplementary Material for this article can be found online at: https://www.frontiersin.org/articles/10.3389/fneur.2023. 1086622/full#supplementary-material

19. Jones C, Atkinson P, Cross JH, Reilly C. Knowledge of and attitudes towards epilepsy among teachers: a systematic review. *Epilepsy Behav.* (2018) 87:59–68. doi: 10.1016/j.yebeh.2018.06.044

20. Awad A, Sarkhoo F. Public knowledge and attitudes toward epilepsy in Kuwait. *Epilepsia*. (2008) 49:564–72. doi: 10.1111/j.1528-1167.2007.01433.x

21. Lim KS, Lim CH, Tan CT. Attitudes toward epilepsy, a systematic review. *Neurol Asia.* (2011) 16:4.

22. Shamseer L, Moher D, Clarke M, Ghersi D, Liberati A, Petticrew M, et al. Preferred reporting items for systematic review and meta-analysis protocols (PRISMA-P) 2015: elaboration and explanation. *BMJ*. (2015) 349:7647. doi: 10.1136/bmj.g7647

23. Page MJ, McKenzie JE, Bossuyt PM, Boutron I, Hoffmann TC, Mulrow CD, et al. The PRISMA 2020 statement: an updated guideline for reporting systematic reviews. *Syst Rev.* (2021) 10:1–11. doi: 10.1186/s13643-021-01626-4

24. Munn Z, Moola S, Lisy K, Riitano D, Tufanaru C. Methodological guidance for systematic reviews of observational epidemiological studies reporting prevalence and cumulative incidence data. *Int J Evid Based Healthcare*. (2015) 13:147–53. doi:10.1097/XEB.00000000000054

25. Aromataris E, Munn Z. JBI Manual for Evidence Synthesis. Adelaide: Joanna Briggs Institute (2020).

26. Sim J, Wright CC. The kappa statistic in reliability studies: use, interpretation, and sample size requirements. *Phys Therapy.* (2005) 85:257–68. doi: 10.1093/ptj/85.3.257

27. Molla A, Mekuriaw B, Habtamu E, Mareg M. Knowledge and attitude towards epilepsy among rural residents in southern Ethiopia: a cross-sectional study. *BMC Public Health.* (2021) 21:420. doi: 10.1186/s12889-021-10467-8

28. Berhe T, Yihun B, Abebe E, Abera H. Knowledge, attitude, and practice about epilepsy among teachers at Ethio-National School, Addis Ababa, Ethiopia. *Epilepsy Behav.* (2017) 70:150–3. doi: 10.1016/j.yebeh.2017.02.009

29. Wubetu AD, Admasu Basha E, Alemnew Engidaw N. Public knowledge and attitude towards epilepsy and its associated factors: community-based cross-sectional study, Ethiopia, 2019. J Environ Public Health. (2020) 2020:6801979. doi: 10.1155/2020/6801979

30. Henok A, Lamaro T. Knowledge about and attitude towards Epilepsy among Menit Community, Southwest Ethiopia. *Ethiop J Health Sci.* (2017) 27:47–58. doi: 10.4314/ejhs.v27i1.7

31. Teferi J, Shewangizaw Z. Assessment of knowledge, attitude, and practice related to epilepsy: a community-based study. *Neuropsychiatr Dis Treat.* (2015) 11:1239–46. doi: 10.2147/NDT.S82328

32. Oumer M, Girma A, Ayeligne A. Epilepsy knowledge, attitude, practice, and associated factors among primary, secondary, and preparatory schoolteachers in Lay-Armachiho District, Northwest Ethiopia. *Epilepsy Behav.* (2020) 112:107387. doi: 10.1016/j.yebeh.2020.107387

33. Asnakew S, Legas G, Belete A, Admasu FT, Demilie K, Bayih WA, et al. Knowledge and attitude of the community towards epilepsy in Northwest Ethiopia: a huge gap on knowledge and attitude of the community. *Epilepsy Behav Rep.* (2021) 15:100422. doi: 10.1016/j.ebr.2020.100422

34. Ferede YM, Amdie FZ, Zerihun MF. Knowledge, attitude and safe practice towards epilepsy among preparatory school students in

Gondar Town, Northwest Ethiopia: a cross-sectional study. STM. (2019) 9:7925.

35. Kassie GM, Kebede TM, Duguma BK. Knowledge, attitude, and practice of epileptic patients towards their illness and treatment in jimma university specialized hospital, southwest ethiopia. *N Am J Med Sci.* (2014) 6:383–90. doi: 10.4103/1947-2714.139288

36. Zeleke H, Gualu T, Sharew Y, Alem G. Knowledge, practice and attitude towards epilepsy and associated factors among adults in Goncha Siso Enesie Woreda Rural Kebeles, East Gojjam, Ethiopia 2016. *Epilepsy J.* (2018) 4:2472. doi: 10.4172/2472-0895.1000126

37. Legesse E, Nigussie T, Kebede Y, Aman M, Chaka M, Tilahun D. What is the community's knowledge and understanding regarding epilepsy? Epilepsy knowledge and its determinants among residents of Debub Bench District, Bench Sheko Zone, Southwest Ethiopia, 2019: a cross-sectional study. *BMJ Open*. (2022) 12:e052480. doi: 10.1136/bmjopen-2021-052480

38. The Joanna Briggs Institute (JBI). Critical Appraisal Checklist for Observational Studies. Adelaide: JBI (2017).

39. Begg CB, Mazumdar M. Operating characteristics of a rank correlation test for publication bias. *Biometrics.* (1994) 14:1088–101.

40. Egger M, Smith GD, Schneider M, Minder C. Bias in meta-analysis detected by a simple, graphical test. *BMJ*. (1997) 315:629–34.

41. Negussie BB, Amena Geleta B. Beliefs and practices of residents of seto semero kebele on epilepsy in Jimma Town, of South West Ethiopia in 2018. *J Neurol Disord.* (2018) 6:4. doi: 10.4172/2329-6895.1000387

42. Tedrus GMA, Fonseca LC, Vieira AL. Knowledge and attitudes toward epilepsy amongst students in the health area: intervention aimed at enlightenment. *Arq Neuropsiquiatr.* (2007) 65:1181–5. doi: 10.1590/S0004-282X2007000700017

43. Shafiq M, Tanwir M, Tariq A, Kasi PM, Zafar M, Saleem A, et al. Epilepsy: public knowledge and attitude in a slum area of Karachi, Pakistan. *Seizure.* (2007) 16:330–7. doi: 10.1016/j.seizure.2007.02.002

44. Yoo J-K, Jung KY, Park KW, Lee DH, Lee SK, Lee IK, et al. Familiarity with, understanding of, and attitudes toward epilepsy among people with epilepsy and healthy controls in South Korea. *Epilepsy Behav.* (2009) 16:260–7. doi: 10.1016/j.yebeh.2009.07.025

45. Gunadharma S. Public awareness, understanding and attitude towards epilepsy in Bandung, Indonesia. *Neurol Asia*. (2004) 9:133–4.

46. Bagić A, Bagić D, Živković I. First population study of the general public awareness and perception of epilepsy in Croatia. *Epilepsy Behav.* (2009) 15:170–8. doi: 10.1016/j.yebeh.2009.02.044

47. Njamnshi AK, Tabah EN, Bissek ACZK, Yepnjio FN, Kuate C, Angwafor SA, et al. Knowledge, attitudes and practice with respect to epilepsy among secondary school students in the Kumbo West Health District-North West Region-Cameroon. *Epilepsy Behav.* (2010) 18:247–53. doi: 10.1016/j.yebeh.2010.03.013

48. Shehata GA, Mahran DG. Knowledge, attitude and practice with respect to epilepsy among school teachers in Assiut city, Egypt. *Epilepsy Res.* (2010) 92:191–200. doi: 10.1016/j.eplepsyres.2010.09.007

49. Saengpattrachai M, Srinualta D, Lorlertratna N, Pradermduzzadeeporn E, Poonpol F. Public familiarity with, knowledge of, and predictors of negative attitudes toward epilepsy in Thailand. *Epilepsy Behav.* (2010) 17:497–505. doi: 10.1016/j.yebeh.2010.01.164

50. Kobau R, Price P. Knowledge of epilepsy and familiarity with this disorder in the US population: results from the 2002 HealthStyles Survey. *Epilepsia.* (2003) 44:1449–54. doi: 10.1046/j.1528-1157.2003.17603.x

51. Neni SW, Latif AZA, Wong SY, Lua PL. Awareness, knowledge and attitudes towards epilepsy among rural populations in East Coast Peninsular Malaysia: a preliminary exploration. *Seizure*. (2010) 19:280–90. doi: 10.1016/j.seizure.2010.04.006

52. Hasan SS, Allen YKS, Wayne WGW, Ahmadi K, Anwar M, Goh GK. Understanding of and attitudes toward epilepsy among the urban Chinese population in Malaysia. *Singap Med J.* (2010) 51:290.

53. Kim M-K, Kim IK, Kim BC, Cho KH, Kim SJ, Moon JD. Positive trends of public attitudes toward epilepsy after public education campaign among rural Korean residents. *J Korean Med Sci.* (2003) 18:248–54. doi: 10.3346/jkms.2003. 18.2.248

54. Choi-Kwon S, Park KA, Lee HJ, Park MS, Lee CH, Cheon SE, et al. Familiarity with, knowledge of, and attitudes toward epilepsy in residents of Seoul, South Korea. *Acta Neurol Scand.* (2004) 110:39–45. doi: 10.1111/j.1600-0404.2004. 00258.x

55. Spatt J, Bauer G, Baumgartner C, Feucht M, Graf M, Mamoli B, et al. Predictors for negative attitudes toward subjects with epilepsy: a representative survey in the general public in Austria. *Epilepsia.* (2005) 46:736–42. doi: 10.1111/j.1528-1167.2005.52404.x

56. Ab Rahman AF. Awareness and knowledge of epilepsy among students in a Malaysian university. *Seizure Eur J Epilepsy.* (2005) 14:593–6. doi: 10.1016/j.seizure.2005.09.005

57. Tran D-S, Odermatt P, Singphuoangphet S, Druet-Cabanac M, Preux PM, Strobel M, et al. Epilepsy in Laos: knowledge, attitudes, and practices in the community. *Epilepsy Behav.* (2007) 10:565–70. doi: 10.1016/j.yebeh.2007.02.018

58. Lim KS, Tan LP, Lim KT, Tan CT. Survey of public awareness, understanding and attitudes toward epilepsy among Chinese in Malaysia. *Neurol J Southeast Asia*. (1999) 4:31–6.

59. Fong CG, Hung A. Public awareness, attitude, and understanding of epilepsy in Hong Kong Special Administrative Region, China. *Epilepsia.* (2002) 43:311–6. doi: 10.1046/j.1528-1157.2002.31901.x

60. Gedefa M, Wolde T, Solomon G. Knowledge, attitudes and practices with respect to epilepsy among preparatory school students in Mekelle city, Ethiopia. *Int J Collab Res Intern Med Public Health.* (2012) 4:48.

61. Njamnshi AK, Tabah EN, Bissek ACZK, Yepnjio FN, Angwafor SA, Dema F, et al. Knowledge, attitudes and practices with respect to epilepsy among student nurses and laboratory assistants in the South West Region of Cameroon. *Epilepsy Behav.* (2010) 17:381–8. doi: 10.1016/j.yebeh.2009. 12.027

62. Panda SB, Prabhu K, Rao S, Rao A, Rao G, Datta A, et al. Evaluation of knowledge of and attitudes toward epilepsy among the health science students of Manipal University. *Epilepsy Behav.* (2011) 20:447–9. doi: 10.1016/j.yebeh.2010. 12.024

63. Youssef FF, Dial S, Jaggernauth N, Jagdeo CL, Pascall A, Ramessar L, et al. Knowledge of, attitudes toward, and perceptions of epilepsy among college students in Trinidad and Tobago. *Epilepsy Behav.* (2009) 15:160–5. doi: 10.1016/j.yebeh.2009.01.027

64. Tuan NA, Cuong LQ, Allebeck P, Chuc NTK, Tomson T. Knowledge attitudes and practice toward epilepsy among adults in BaVi, Vietnam: first report from the population-based EPIBAVI study. *Epilepsia*. (2007) 48:1914–9. doi: 10.1111/j.1528-1167.2007.0 1174.x

65. Shehata GA, Mahran DG. Knowledge and attitude of epilepsy among secondary schools students (epileptic and non-epileptic) in Assiut city "Egypt". *Epilepsy Res.* (2011) 95:130–5. doi: 10.1016/j.eplepsyres.2011.03.011

66. Krishnaiah B, Alwar SP, Ranganathan LN. Knowledge, attitude, and practice of people toward epilepsy in a South Indian village. *J Neurosci Rural Pract.* (2016) 7:374–80. doi: 10.4103/0976-3147.181490

67. Nyame P, Biritwum R. Epilepsy: knowledge, attitude and practice in literate urban population, Accra, Ghana. *West Afr J Med.* (1997) 16:139–45.