Check for updates

OPEN ACCESS

EDITED BY Ata Murat Kaynar, University of Pittsburgh, United States

REVIEWED BY Aidos Konkayev, Astana Medical University, Kazakhstan Jesus Rico-Feijoo, Hospital Universitario Río Hortega, Spain

*CORRESPONDENCE Xiaofeng Ping ⊠ 398830042@qq.com

RECEIVED 04 April 2023 ACCEPTED 18 July 2023 PUBLISHED 27 July 2023

CITATION

Huang J, Zheng H, Zhu X, Zhang K and Ping X (2023) The efficacy and safety of haloperidol for the treatment of delirium in critically ill patients: a systematic review and meta-analysis of randomized controlled trials. *Front. Med.* 10:1200314. doi: 10.3389/fmed.2023.1200314

COPYRIGHT

© 2023 Huang, Zheng, Zhu, Zhang and Ping. This is an open-access article distributed under the terms of the Creative Commons Attribution License (CC BY). The use, distribution or reproduction in other forums is permitted, provided the original author(s) and the copyright owner(s) are credited and that the original publication in this journal is cited, in accordance with accepted academic practice. No use, distribution or reproduction is permitted which does not comply with these terms.

The efficacy and safety of haloperidol for the treatment of delirium in critically ill patients: a systematic review and meta-analysis of randomized controlled trials

Jian Huang¹, Hui Zheng², Xianfeng Zhu¹, Kai Zhang³ and Xiaofeng Ping¹*

¹Department of Critical Care Medicine, Hangzhou Ninth People's Hospital, Hangzhou, China, ²Department of Emergency Medicine, Hangzhou Ninth People's Hospital, Hangzhou, China, ³Department of Critical Care Medicine, Second Affiliated Hospital, Zhejiang University School of Medicine, Hangzhou, China

Purpose: Delirium is common during critical illness and is associated with poor outcomes. Therefore, we conducted this meta-analysis to investigate the efficacy and safety of haloperidol for the treatment of delirium in critically ill patients.

Methods: Randomized controlled trials enrolling critically ill adult patients to compare haloperidol with placebo were searched from inception through to February 20th, 2023. The primary outcome were delirium-free days and overall mortality, secondary outcomes were length of intensive care unit stay, length of hospital stay, and adverse events.

Results: Nine trials were included in our meta-analysis, with a total of 3,916 critically ill patients. Overall, the pooled analyses showed no significant difference between critically ill patients treated with haloperidol and placebo for the delirium-free days (MD –0.01, 95%CI –0.36 to 0.34, p = 0.95, $l^2 = 30\%$), overall mortality (OR 0.89, 95%CI 0.76 to 1.04, p = 0.14, $l^2 = 0\%$), length of intensive care unit stay (MD –0.06, 95%CI –0.16 to 0.03, p = 0.19, $l^2 = 0\%$), length of hospital stay (MD –0.06, 95%CI –0.61 to 0.49, p = 0.83, $l^2 = 0\%$), and adverse events (OR 0.90, 95%CI 0.60 to 1.37, p = 0.63, $l^2 = 0\%$).

Conclusion: Among critically ill patients, the use of haloperidol as compared to placebo has no significant effect on delirium-free days, overall mortality, length of intensive care unit and/or hospital stay. Moreover, the use of haloperidol did not increase the risk of adverse events.

KEYWORDS

haloperidol, delirium, critically ill adult patients, ICU, meta-analysis

Introduction

Delirium, an acute disturbance in attention and awareness, is a common condition affecting about a third of critically ill patients (1, 2). It is a powerful predictor of prolonged mechanical ventilation, extended length of intensive care unit (ICU) and hospital stay, elevated short-term mortality and worse long-term outcomes (2–5). Notably, critically ill patients treated in ICU have a lot of risk factors associated with ICU therapeutic interventions, including receiving MV, inappropriate sedation and physical restraint (6–8).

The present guidelines advised the multicomponent, non-pharmacological interventions for treatment and prevention of delirium in critically ill patients, including early mobilization, avoidance of oversedation and excess benzodiazepines, family participation, reorientation, cognitive and sensory stimulation (1, 9). Previous studies suggested that these therapy strategies were feasible and safe, had an important role in both treatment and prevention of delirium (10, 11). However, the pharmacologic management of delirium in the ICU remains a subject of debate (12). Current clinical guidelines did not advocate for any particular pharmacotherapeutic intervention in the management of delirium (13, 14). Haloperidol, a highly effective antipsychotic compound, is still the most common treatment for delirium in ICU. An international cohort study investigated 1,260 patients from 13 countries, showed that nearly half of the patients with delirium received haloperidol during the ICU stay (15). Although the clinical benefits of haloperidol for the management of delirium have been proved in non-critically ill patients (14), the use of haloperidol is not supported by existing guidelines because clinical evidence of its effect is limited (1, 16). Furthermore, it has not been approved by the US Food and Drug Administration for the management of delirium as well.

Recently, Andersen-Ranberg and coworkers completed the latest randomized controlled trials (RCTs) to investigate the effect of haloperidol for the treatment of critically ill patients with delirium in ICU (17). The findings suggest that the patients treated with haloperidol did not have a longer survival time at 90 days, as well as the delirium-free and ventilation-free days. To date, both RCTs and meta-analyses have not resolved whether use of haloperidol in critically ill patients had clearly beneficial effects on delirium outcomes. Therefore, we tend to accomplish this updated mateanalysis to further evaluate the effect of haloperidol for the treatment of delirium in critically ill patients.

Methods

This meta-analysis was conducted in strict accordance with the updated PRISMA statement (18) (Supplementary material 1). The study protocol was preregistered on Open Science Framework.¹ To identify relevant RCTs meeting our eligibility criteria, we conducted a comprehensive literature search of PubMed, Embase, Scopus, and Cochrane Library from inception up to February 20th, 2023. The literature search was conducted with keywords containing "haloperidol," "delirium," "critically ill," "ICU," and "randomized." The full search strategies are given in Supplementary material 2.

Eligibility criteria

Studies fulfilled the inclusion criteria were included:

- 1. Type of study: randomized trials;
- 2. Population: critically ill adult patients (at least 18 years old). If population was unspecified, we deemed the patient population met one of the following criteria to be critically ill patients: the patients enrolled and study concluded in any types of ICU; the patients received therapies which is normally delivered in ICU (e.g., invasive mechanical ventilation); the patients' illness required intensive care; the patients had been transferred into ICU during study period;
- 3. Intervention: the use of haloperidol through all routes of administration, without dose limits;
- 4. Comparison: the use of placebo, or no any type of intervention;
- 5. Outcomes: the primary outcome of interest were delirium-free days (delirium was assessed by researchers or clinicians from included trials) and overall mortality (including hospital, ICU, 28 day mortality or other. If several mortality rates were reported in one study, we used the mortality at hospital charge in our analysis). Secondary outcomes were length of intensive care unit stay, length of hospital stay, and adverse events.

Data extraction and quality assessment

Relevant studies were retrieved and their characteristics (including author, years of publication, study design, sample size, characteristics of population, intervention duration and dose, delirium assessment and incidence rate) were extracted by two authors (JH and HZ) independently.

The methodological quality of including studies was independently conducted by two authors (JH and XZ), utilizing the Cochrane risk of bias tool (19). Any discrepancies in the evaluations were resolved through a consensus-based approach, involving a third adjudicator (XP).

Statistical synthesis and analysis

The odds ratios (OR) with 95% confidence intervals (CI) were calculated using the Mantel–Haenszel method for dichotomous outcomes, and mean difference (MD) with 95% CI were calculated using the inverse variance method for continuous outcomes. The heterogeneity between studies was assessed by the Higgins inconsistency (I^2) statistics (20), substantial heterogeneity existed, we adopted a fixed-effects model to perform the analysis, otherwise a random-effects model was used. In addition, publication bias was evaluated through the use of the funnel plot and Egger's regression test (21).

To identify potential sources of heterogeneity, a predefined subgroup analysis stratified by population (patients with delirium or without delirium). Furthermore, a sensitivity analysis was performed through the consecutive exclusion of each study to investigate the effect of individual studies.

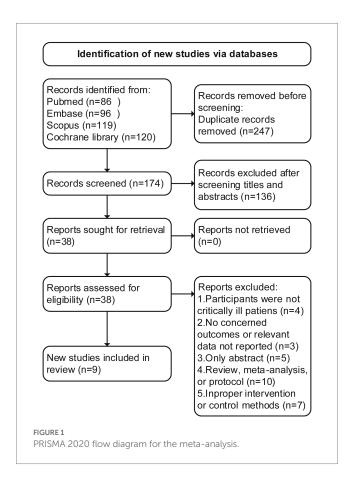
¹ https://osf.io/jwk65

Results

Study identification and characteristics

An initial search of the literature resulted in the identification of 421 articles, of which 247 were deemed duplicates and excluded. Through the screening of abstracts, an additional 136 studies were excluded. Following a thorough evaluation of the full text, 29 additional studies were excluded for various reasons (Supplementary material 3 recorded the list of excluded studies). Ultimately, nine RCTs (17, 22–29) met the inclusion criteria and were included in this study, The literature screening flowchart is shown in Figure 1.

The characteristics of the included studies are presented in Table 1. A total of 3,916 patients were analyzed, with 1980 patients receiving haloperidol and 1936 patients receiving placebo during the respective study periods. Different screening tools were used to evaluate the incidence of delirium, including Confusion Assessment Method for Intensive Care Unit (CAM-ICU) (30), Intensive Care Delirium Screening Checklist (ICDSC) (31), Diagnostic and Statistical Manual of Mental Disorders (DSM) criteria. The number of patients in each study ranged from a minimum of 68 up to 1,439. The sample size of six studies (22–27) were relatively small (<400), and the rest of three studies (17, 28, 29) enrolled more than 400 patients. The included studies varied in study population: six trials (17, 22–24, 26, 28) included all critically ill patients, two (25, 29) included patients who were admitted to the surgical ICU postoperatively, and one (27) included elderly patients having



emergency admission and high risk for delirium. The incidence of delirium ranged from 16.9 to 100%. In three trials (17, 23, 24), all patients developed delirium during the study period. Van den Boogaard et al. (28) and Wang et al. (29) reported the mortality rate for patients with and without delirium, separately. Different doses, timing and route of administration were also identified: the daily doses of haloperidol ranged from 1.5 to 20 mg, the haloperidol was administered through enteral route in two trials (27, 29) and parenteral route in seven trials (17, 22–26, 28).

Quality assessment

The quality assessment of the included studies was conducted using the Cochrane risk of bias tool, and the results are presented in Figure 2. Three studies did not report the details of allocation concealment. For the blinding method for outcome assessment, one trial had high risk of bias since the statisticians were aware of group assignments and treatment allocation, and three trials had unclear risk of bias, which may result in an underestimation or overestimation of the true effect.

We conducted an assessment of publication bias utilizing the Egger's test and funnel plot, and the results did not indicate a significant risk of publication bias (Egger's test, p > 0.05; Supplementary material 4).

Primary outcome

Six trials reported the delirium-free days and nine trials reported the overall mortality. The delirium-free days was similar between haloperidol and control groups (MD -0.01, 95%CI -0.36 to 0.34, p=0.95, $I^2 = 30\%$; Table 2 and Figure 3A). Similarly, there was no significant difference in overall mortality (OR 0.89, 95%CI 0.76 to 1.04, p=0.14, $I^2 = 0\%$; Table 2 and Figure 3B) between patients received haloperidol and placebo.

Prespecified subgroup analysis stratified by population (patients with delirium or without delirium) was performed to investigate the potential source of heterogeneity (Table 2). Compared with placebo, a trend toward reduced overall mortality by haloperidol was observed in patients with delirium (OR 0.85, 95%CI 0.70 to 1.03, p=0.09, I^2 = 19%; Figure 4), although it was not statistically significant. Furthermore, the sensitivity analysis showed no significant difference in the short-term outcomes, indicating the good robustness (Supplementary material 4).

Secondary outcomes

A total of seven trials reported the length of ICU and hospital stay, there was no significant difference between patients received haloperidol and placebo (ICU: MD -0.06, 95%CI -0.16 to 0.03, p=0.19, $I^2=0\%$, Figure 5A; hospital: MD -0.06, 95%CI -0.61 to 0.49, p=0.83, $I^2=0\%$, Figure 5B). There were eight trials reported the incidence of adverse events, the result indicated that the use of haloperidol did not increase the incidence of adverse events (OR 0.90, 95%CI 0.60 to 1.37, p=0.63, $I^2=0\%$, Figure 5C). Upon the results of sensitivity analysis, we found that the results were consistent with

Study and year	Design	Number (haloperidol/ placebo)	Population	Characteristics (haloperidol/ placebo)	Intervention duration and dose	Delirium assessment and incidence of delirium during study period	Outcomes
Andersen- Ranberg (2022)	Multicenter, double- blinded	501/486	Patients ≥18 years old, admitted to ICU and had received a positive result on a screening test for delirium	Age: 70/71; Male (%): 64.7/66.9; Surgical patients (%): 36.5/31.5; Ventilatory support (%): 63.9/62.8	2.5 mg of intravenous haloperidol three times daily until discharge or death in the ICU, up to a maximum of 90 days	CAM-ICU or ICDSC, 100%	90 day mortality, length of hospital stay, delirium- free days, adverse events
Schrijver (2018)	Multicenter, double- blinded	118/124	Patients ≥70 years old, acutely hospitalized through the emergency department for a medical or surgical specialty and at risk for delirium	Age: 83.5/83.4; Male (%): 48.3/41.1; Surgical patients (%): 25.4/21.0; Ventilatory support (%): 63.9/62.9	1 mg of haloperidol through enteral way every 12 h for 7 days	DSM-IV criteria, 16.9%	90 day mortality, length of hospital stay, adverse events
Girard (2018)	Multicenter, double- blinded	192/184	Patients ≥18 years old admitted to ICU with mechanical ventilation, vasopressors, or intra-aortic balloon pump	Age: 61/59; Male (%): 56.3/58.1; Surgical patients (%): 26.6/28.2; Ventilatory support (%): 92.7/92.4	2.5 mg of intravenous haloperidol twice a day for 14-day study period or ICU discharge	CAM-ICU, 100%	90 day mortality, length of ICU stay, length of hospital stay, delirium-free days
Khan (2018)	Single- center, double- blinded	68/67	Patients ≥18 years old received thoracic surgery and admitted to surgical ICU	Age: 60.0/62.3; Male (%): 67.6/71.6; Surgical patients (%): 100/100; Ventilatory support (%): 100/100	0.5 mg of intravenous haloperidol three times daily for a total of 5.5 mg	CAM-ICU, 25.2%	In-hospital mortality, length of ICU stay, length of hospital stay, adverse events
van den Boogaard (2018)	Multicenter, double- blinded	732/707	Non-neurological ICU patients, aged ≥18 years old, with an expected stay >1 day on the ICU	Age: 66.7/67.0; Male (%): 62.7/61.4; Surgical patients (%): 46.0/46.4; Ventilatory support (%): 68.0/64.6	2 mg of intravenous haloperidol three times daily for 28 day study period or ICU discharge	CAM-ICU, 33.1%	90 day mortality, length of ICU stay, length of hospital stay, delirium-free days, adverse events
Al-Qadheeb (2016)	Multicenter, double- blinded	34/34	Mechanically ventilated patients admitted ICU and expected to have an ICU admission at least 24 h	Age: 61.7/59.3; Male (%): 52.9/58.8; Surgical patients (%): 32.4/26.5; Ventilatory support (%): 100/100	1 mg of intravenous haloperidol four times daily for 10 day study period or delirium occurred, or ICU discharge	SAS or ICDSC, 29.4%	In-hospital mortality, length of ICU stay, adverse events
Page (2013)	Single- center, double- blinded	71/70	Patients ≥18 years old admitted to ICU with mechanical ventilation	Age: 67.9/68.7; Male (%): 52.1/64.3; Surgical patients (%): 40.8/30.0; Ventilatory support (%): 100/100	2.5 mg of intravenous haloperidol three times daily for 14 day study period or ICU discharge	CAM-ICU, 67.4%	28 day mortality, length of ICU stay, length of hospital stay, delirium-free days

TABLE 1 Characteristics of included studies.

(Continued)

Study and year	Design	Number (haloperidol/ placebo)	Population	Characteristics (haloperidol/ placebo)	Intervention duration and dose	Delirium assessment and incidence of delirium during study period	Outcomes
Wang (2012)	Multicenter, double- blinded	229/228	Patients ≥65 years old who were admitted to ICU after noncardiac surgery	Age: 74.0/74.4; Male (%): 63.3/62.7; Surgical patients (%): 100/100; Ventilatory support (%): 100/100	0.5 mg of intravenous haloperidol bolus injection followed by continuous infusion at a rate of 0.1 mg/h for 12 h	CAM-ICU, 19.3%	28 day mortality, length of ICU stay, length of hospital stay, delirium-free days
Girard (2010)	Multicenter, double- blinded	35/36	Patients ≥18 years old received mechanical ventilation in medical or surgical ICU patients who had an abnormal level of consciousness or receiving sedative or analgesic medications	Age: 51/56; Male (%): 57.1/66.7; Surgical patients (%): 22.9/22.2; Ventilatory support (%): 100/100	5 mg of haloperidol through enteral way every 6 h for 14 days	CAM-ICU, 100%	21 day mortality, length of ICU stay, delirium- free days

TABLE 1 (Continued)

CAM-ICU, confusion assessment method for the intensive care unit; ICDSC, intensive care delirium screening checklist; DSM-IV, diagnostic and statistical manual of mental disorders, 4th edition; ICU, intensive care unit.

those of the overall analysis, suggesting that our findings are robust (Supplementary material 4).

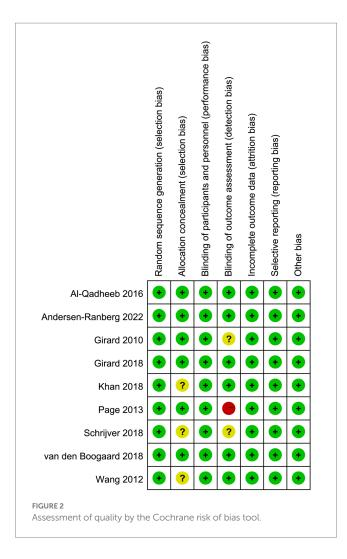
Discussion

In this updated meta-analysis of RCTs, which involved 3,916 critically ill patients, results showed that haloperidol treatment had no impact on delirium-free days, overall mortality, or length of ICU and hospital stay when compared to placebo. However, it seemed to have a potential beneficial effect on overall mortality among critically ill patients with delirium, whereas it was not statistically significant. In addition, we found that usage of haloperidol did not increase the incidence of adverse events.

Among critically ill patients, delirium is a common occurrence and it is often addressed through the administration of pharmacological interventions, with haloperidol being the most commonly used pharmacologic intervention (15). Prior to our study, several systematic reviews and meta-analyses (32–36) have evaluated the efficacy of haloperidol in preventing and/or treating delirium in adult patients. However, these studies included in different population (surgical patients, patients in ward or ICU), and management (prevention and treatment). Our study distinguishes itself from previous literature by conducting a meta-analysis of high-quality randomized controlled trials (RCTs) that focused on a single management approach (treatment with haloperidol) and a specific population (critically ill adult patients) in the context of hospitalassociated delirium. We excluded several trials carried out in the setting of elective surgery because the participants were not critically ill patients, and the effect of haloperidol in hospitalized non-ICU patients has been well assessed (37). Furthermore, in consideration of the potential clinical heterogeneity, we only included trials comparing haloperidol with placebo. The objective of our meta-analysis was to provide an updated and comprehensive analysis of the available RCTs on the safety and effectiveness of haloperidol for the treatment of delirium in adult critically ill patients.

Delirium is a common condition among critically ill patients that is associated with increased morbidity and mortality. Despite numerous hypotheses, the pathogenesis of delirium remains unknown (38, 39). It is believed that alterations in neurotransmitters, specifically an excess of dopamine and cholinergic deficiency, play a central role. Haloperidol, a D2 dopamine receptor antagonist, is a potential pharmacological option for the prevention and treatment of ICU-related delirium due to its ability to disinhibit acetylcholine and reduce the use of psychotropic sedatives/ analgesics (40, 41). However, there is currently no clear evidence to support the use of haloperidol for this indication, and guidelines from the Society of Critical Care discourage its use in critically ill patients. Likewise, our findings do not support the notion that haloperidol provides either beneficial or adverse effects, and the level of uncertainty surrounding its clinical utility remains considerable. Although the results of subgroup analysis indicated that the use of haloperidol might have a potential beneficial effect on overall mortality among critically ill patients with delirium, whereas it was not statistically significant.

The lack of evidence concerning the utilization of haloperidol as a therapeutic option for delirium poses a considerable challenge to clinicians responsible for managing critically ill patients. To effectively



Outcome	Ν	Result			
Delirium-free days	6	MD -0.01, 95%CI -0.36 to 0.34, $p = 0.95$, $I^2 = 30\%$			
Overall mortality	9	OR 0.89, 95%CI 0.76 to 1.04, $p = 0.14$, $I^2 = 0\%$			
Delirium	5	OR 0.85, 95%CI 0.70 to 1.03, <i>p</i> = 0.09, <i>I</i> ² = 19%			
Non-delirium	2	OR 0.99, 95%CI 0.72 to 1.35, <i>p</i> = 0.93, <i>I</i> ² = 0%			
Length of ICU stay	7	MD -0.06, 95%CI -0.16 to 0.03, $p = 0.19$, $I^2 = 0\%$			
Length of hospital stay	7	MD -0.06, 95%CI -0.61 to 0.49, $p = 0.83$, $I^2 = 0\%$			
Adverse events	8	OR 0.90, 95%CI 0.60 to 1.37, $p = 0.63$, $I^2 = 0\%$			

N, number of studies; ICU, intensive care unit; OR, odds ratio; MD, mean difference; CI, confidence interval.

manage delirium in critically ill patients, clinicians are advised to prioritize non-pharmacological interventions and strategies, such as early mobilization and mild sedation (10, 11). Furthermore, clinicians are encouraged to optimize modifiable risk factors and exercise caution when considering the use of antipsychotic medications in the management of delirium (42, 43). Although the low level of certainty surrounding the efficacy of haloperidol, it is essential to implement systematic screening protocols to detect patients exhibiting signs of delirium. Moreover, haloperidol may still be considered as a viable treatment option in instances where preventative measures and non-pharmacological interventions have been exhausted, in line with current recommendations (1).

Strengths and limitations

Our study has some strengths, including a broad and comprehensive strategy for study selection, exhaustive inclusion criteria, and high-quality statistical analysis methodology. Notably, our study stands out from previous research by incorporating the most up-to-date randomized trials, including the AID-ICU trial. This large-scale trial, which involved almost 1,000 patients from various ICUs, features significant improvements in methodology, including strict allocation concealment and blinding methods for the trial drug and better separation between groups for antipsychotic exposure. Our study provides the latest evidence on antipsychotic therapy in intensive care patients and highlights the importance of rigorous methodology in clinical trials. Moreover, considering the clinical heterogeneity in different types of patients could have affected the results, we performed subgroup analyses stratified by population and provided the evidence of potential benefit with haloperidol in patients with delirium. Such findings provide important practical recommendations for clinical management for patients with delirium.

However, the current study had certain limitations as well. First, four of the included trials (22, 24–26) are typically defined as small studies (<100 patients per arm), which may lead to small study effect bias (44). The pooled results of studies with small sample size might underestimate the beneficial effect of haloperidol in reducing mortality (Supplementary material 4). Secondly, the doses, timing and route of administration of haloperidol varied among including trials, as well as the types of patients and severity of illness. Moreover, the studies included in our analysis had varying criteria for intervention discontinuation or resumption, which may have introduced heterogeneity in the results.

Another limitation of our study is the lack of patient-level data, which prevented us from assessing the impact of sedative use on clinical outcomes. Notably, the use of certain sedatives, such as dexmedetomidine and light sedation, may have contributed to delirium prevention, whereas benzodiazepines may have lowered the delirium threshold. It should be noted that several trials included in our analysis utilized open-label antipsychotics and non-pharmacological interventions, which may have confounded our outcomes and should be controlled in future research. Moreover, some studies reported continuous variables using median and interquartile range, which were converted to mean and standard deviation, potentially introducing bias into our results. Finally, since most of the included studies used the CAM-ICU and ICDSC for detecting delirium, which was more sensitive in detecting active or hyperactive delirium (45). The hypoactive delirium has a high potential to be under-recognized and undiagnosed. The results of our metaanalysis are more applicable to the critically ill patients with active or hyperactive delirium, instead of hypoactive delirium.

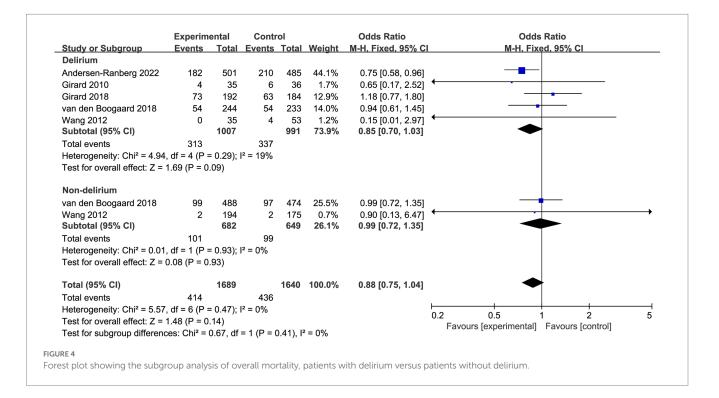
Conclusion

In conclusion, the use of haloperidol compared to placebo did not significantly increase the delirium-free days, reduce the overall mortality, shorten length of ICU stay and length of hospital stay in

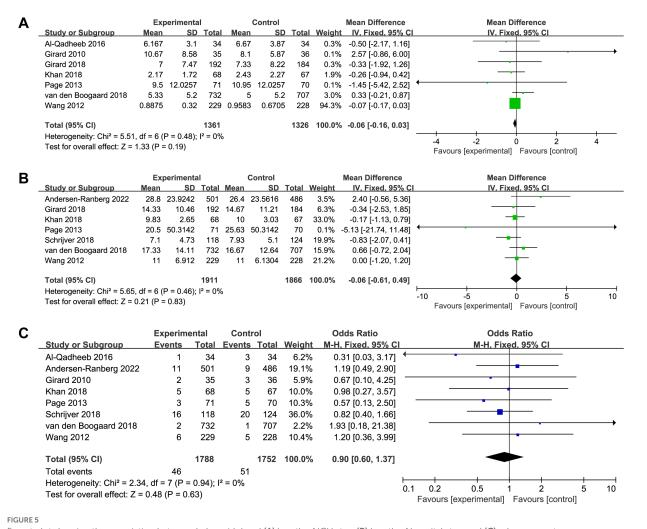
	Exper	rimental		Control			Mean Difference	e Mean Difference
Study or Subgroup	Mean	SD Tot	al Mean	SD	Total	Weight	IV, Random, 95	5% CI IV, Random, 95% CI
Andersen-Ranberg 2022	57.7 48	8.9877 50	1 52.6	50.4891	486	0.3%	5.10 [-1.11, 11	1.31]
Girard 2010	12.67	9.28 3	5 10.3	12.35	36	0.5%	2.37 [-2.70, 7	7.44]
Girard 2018	6.33	8.22 19		8.22	184	4.2%	0.33 [-1.33, 1	1.99]
Page 2013	14.33 10	0.4809 7	1 14.59		70	1.0%	-0.26 [-3.72, 3	
van den Boogaard 2018	26	4.45 73		3.71	707	33.5%	-0.33 [-0.75, 0	· ·
Wang 2012	6.8	0.5 22	9 6.7	0.8	228	60.6%	0.10 [-0.02, 0	0.22]
Total (95% CI)		176	0		1711	100.0%	-0.01 [-0.36, 0.	.34]
Heterogeneity: Tau ² = 0.05;	Chi² = 7.1	l1, df = 5 (P	= 0.21); l ²	= 30%				-10 -5 0 5
Test for overall effect: Z = 0	.06 (P = 0.	.95)						Favours [experimental] Favours [control]
	Experimental Co			Control Od		dds Ratio	Odds Ratio	
Study or Subgroup	Even	nts Tota	Event	s Total	Weigl	ht M-H	, Fixed, 95% CI	M-H, Fixed, 95% Cl
Al-Qadheeb 2016		9 34	. 7	7 34	1.5	% 1	.39 [0.45, 4.29]	· · · · · · · · · · · · · · · · · · ·
Andersen-Ranberg 2022	! 18	82 501	210) 485	39.99	% 0	.75 [0.58, 0.96]	
Girard 2010		4 35		6 36	1.5	% 0	.65 [0.17, 2.52]	• • •
Girard 2018	-	73 192	63	3 184	11.79		.18 [0.77, 1.80]	
Khan 2018		0 68					Not estimable	
Page 2013	:	20 71	19	9 70	4.0	% 1	.05 [0.50, 2.20]	
Schrijver 2018		11 118			3.9		.75 [0.33, 1.70]	
van den Boogaard 2018		53 732			35.7		.97 [0.76, 1.25]	_
Wang 2012		2 229			1.7		.33 [0.07, 1.63]	· · · · · · · · · · · · · · · · · · ·
Wally 2012		2 223		220	1.7	70 0	.00 [0.07, 1.00]	
Total (95% CI)		1980		1935	100.0	% 0.	89 [0.76, 1.04]	•
Total events	4	54	477	7				
Heterogeneity: Chi ² = 6.6	65, df = 7	(P = 0.47)	l² = 0%					0.2 0.5 1 2
		= 0.14)						0.2 0.3 2

FIGURE 3

Forest plot showing the association between haloperidol and (A) delirium-free days and (B) overall mortality.



critically ill patients. Additionally, there was no increased risk of adverse events. Individualized clinical decision-making is critical in the administration of haloperidol for delirium treatment, considering the patient's condition, delirium subtype, and potential adverse effects. In our opinion, further large-scale, well-designed RCTs are warranted to provide a more comprehensive understanding of the efficacy and safety of haloperidol for the prevention and treatment of different subtype of delirium in critically ill patients.



Forest plot showing the association between haloperidol and (A) length of ICU stay, (B) length of hospital stay, and (C) adverse events.

Data availability statement

The original contributions presented in the study are included in the article/Supplementary material, further inquiries can be directed to the corresponding author.

Author contributions

JH conceived the idea, performed the analysis, and drafted the initial draft writing of this paper. HZ and XZ contributed to the collection and interpretation of data. KZ provided technical support and helped to draft the work. XP contributed to the revision of this paper and the final approval of the version to be published. All authors contributed to the article and approved the submitted version.

Funding

This work was supported in part by grants from the Hangzhou bio-medicine and health industry development support science and technology project (2022WJC076).

Conflict of interest

The authors declare that the research was conducted in the absence of any commercial or financial relationships that could be construed as a potential conflict of interest.

Publisher's note

All claims expressed in this article are solely those of the authors and do not necessarily represent those of their affiliated organizations, or those of the publisher, the editors and the reviewers. Any product that may be evaluated in this article, or claim that may be made by its manufacturer, is not guaranteed or endorsed by the publisher.

Supplementary material

The Supplementary material for this article can be found online at: https://www.frontiersin.org/articles/10.3389/fmed.2023.1200314/ full#supplementary-material

References

1. Devlin JW, Skrobik Y, Gélinas C, Needham DM, Slooter AJC, Pandharipande PP, et al. Clinical practice guidelines for the prevention and management of pain, agitation/ sedation, delirium, immobility, and sleep disruption in adult patients in the ICU. *Crit Care Med.* (2018) 46:e825–73. doi: 10.1097/CCM.00000000003299

2. Salluh JI, Wang H, Schneider EB, Nagaraja N, Yenokyan G, Damluji A, et al. Outcome of delirium in critically ill patients: systematic review and meta-analysis. *BMJ*. (2015) 350:h2538. doi: 10.1136/bmj.h2538

3. Pandharipande PP, Ely EW, Arora RC, Balas MC, Boustani MA, La Calle GH, et al. The intensive care delirium research agenda: a multinational, interprofessional perspective. *Intensive Care Med.* (2017) 43:1329–39. doi: 10.1007/s00134-017-4860-7

4. Wilcox ME, Girard TD, Hough CL. Delirium and long term cognition in critically ill patients. *BMJ*. (2021) 373:n1007. doi: 10.1136/bmj.n1007

5. Sanchez D, Brennan K, Al Sayfe M, Shunker SA, Bogdanoski T, Hedges S, et al. Frailty, delirium and hospital mortality of older adults admitted to intensive care: the delirium (deli) in ICU study. *Crit Care*. (2020) 24:609. doi: 10.1186/s13054-020-03318-2

6. Zaal IJ, Devlin JW, Peelen LM, Slooter AJ. A systematic review of risk factors for delirium in the ICU. *Crit Care Med.* (2015) 43:40–7. doi: 10.1097/CCM.0000000000625

7. Sakusic A, O'Horo JC, Dziadzko M, Volha D, Ali R, Singh TD, et al. Potentially modifiable risk factors for long-term cognitive impairment after critical illness: a systematic review. *Mayo Clin Proc.* (2018) 93:68–82. doi: 10.1016/j.mayocp.2017.11.005

8. Erbay Dalli Ö, Kelebek Girgin N, Kahveci F. Incidence, characteristics and risk factors of delirium in the intensive care unit: an observational study. *J Clin Nurs*. (2023) 32:96–105. doi: 10.1111/jocn.16197

9. Chen TJ, Traynor V, Wang AY, Shih CY, Tu MC, Chuang CH, et al. Comparative effectiveness of non-pharmacological interventions for preventing delirium in critically ill adults: a systematic review and network meta-analysis. *Int J Nurs Stud.* (2022) 131:104239. doi: 10.1016/j.ijnurstu.2022.104239

10. Ludolph P, Stoffers-Winterling J, Kunzler AM, Rösch R, Geschke K, Vahl CF, et al. Non-pharmacologic multicomponent interventions preventing delirium in hospitalized people. J Am Geriatr Soc. (2020) 68:1864–71. doi: 10.1111/jgs.16565

11. Matsuura Y, Ohno Y, Toyoshima M, Ueno T. Effects of non-pharmacologic prevention on delirium in critically ill patients: a network meta-analysis. *Nurs Crit Care.* (2022) 11:12780. doi: 10.1111/nicc.12780

12. Sadlonova M, Duque L, Smith D, Madva EN, Amonoo HL, Vogelsang J, et al. Pharmacologic treatment of delirium symptoms: a systematic review. *Gen Hosp Psychiatr.* (2022) 79:60–75. doi: 10.1016/j.genhosppsych.2022.10.010

13. Palakshappa JA, Hough CL. How we prevent and treat delirium in the ICU. *Chest.* (2021) 160:1326–34. doi: 10.1016/j.chest.2021.06.002

14. Wu YC, Tseng PT, Tu YK, Hsu CY, Liang CS, Yeh TC, et al. Association of delirium response and safety of pharmacological interventions for the management and prevention of delirium: a network meta-analysis. *JAMA Psychiat*. (2019) 76:526–35. doi: 10.1001/jamapsychiatry.2018.4365

15. Collet MO, Caballero J, Sonneville R, Bozza FA, Nydahl P, Schandl A, et al. Prevalence and risk factors related to haloperidol use for delirium in adult intensive care patients: the multinational AID-ICU inception cohort study. *Intensive Care Med.* (2018) 44:1081–9. doi: 10.1007/s00134-018-5204-y

16. Barr J, Fraser GL, Puntillo K, Ely EW, Gélinas C, Dasta JF, et al. Clinical practice guidelines for the management of pain, agitation, and delirium in adult patients in the intensive care unit. *Crit Care Med.* (2013) 41:263–306. doi: 10.1097/CCM.0b013e3182783b72

17. Andersen-Ranberg NC, Poulsen LM, Perner A, Wetterslev J, Estrup S, Hästbacka J, et al. Haloperidol for the treatment of delirium in ICU patients. *N Engl J Med.* (2022) 387:2425–35. doi: 10.1056/NEJMoa2211868

18. Page MJ, McKenzie JE, Bossuyt PM, Boutron I, Hoffmann TC, Mulrow CD, et al. The PRISMA 2020 statement: an updated guideline for reporting systematic reviews. *BMJ*. (2021) 372:n71. doi: 10.1136/bmj.n71

19. Higgins JP, Altman DG, Gøtzsche PC, Jüni P, Moher D, Oxman AD, et al. The Cochrane Collaboration's tool for assessing risk of bias in randomised trials. *BMJ*. (2011) 343:d5928. doi: 10.1136/bmj.d5928

20. Higgins JP, Thompson SG, Deeks JJ, Altman DG. Measuring inconsistency in meta-analyses. *BMJ*. (2003) 327:557–60. doi: 10.1136/bmj.327.7414.557

21. Egger M, Davey Smith G, Schneider M, Minder C. Bias in meta-analysis detected by a simple, graphical test. *BMJ*. (1997) 315:629–34. doi: 10.1136/bmj.315.7109.629

22. Al-Qadheeb NS, Skrobik Y, Schumaker G, Pacheco MN, Roberts RJ, Ruthazer RR, et al. Preventing ICU subsyndromal delirium conversion to delirium with low-dose IV haloperidol: a double-blind, placebo-controlled pilot study. *Crit Care Med.* (2016) 44:583–91. doi: 10.1097/CCM.00000000001411

23. Girard TD, Exline MC, Carson SS, Hough CL, Rock P, Gong MN, et al. Haloperidol and ziprasidone for treatment of delirium in critical illness. *N Engl J Med.* (2018) 379:2506–16. doi: 10.1056/NEJMoa1808217

24. Girard TD, Pandharipande PP, Carson SS, Schmidt GA, Wright PE, Canonico AE, et al. Feasibility, efficacy, and safety of antipsychotics for intensive care unit delirium: the

MIND randomized, placebo-controlled trial. Crit Care Med. (2010) 38:428–37. doi: 10.1097/CCM.0b013e3181c58715

25. Khan BA, Perkins AJ, Campbell NL, Gao S, Khan SH, Wang S, et al. Preventing postoperative delirium after major noncardiac thoracic surgery-a randomized clinical trial. *J Am Geriatr Soc.* (2018) 66:2289–97. doi: 10.1111/jgs.15640

26. Page VJ, Ely EW, Gates S, Zhao XB, Alce T, Shintani A, et al. Effect of intravenous haloperidol on the duration of delirium and coma in critically ill patients (Hope-ICU): a randomised, double-blind, placebo-controlled trial. *Lancet Respir Med.* (2013) 1:515–23. doi: 10.1016/S2213-2600(13)70166-8

27. Schrijver EJM, de Vries OJ, van de Ven PM, Bet PM, Kamper AM, Diepeveen SHA, et al. Haloperidol versus placebo for delirium prevention in acutely hospitalised older at risk patients: a multi-centre double-blind randomised controlled clinical trial. *Age Ageing*. (2018) 47:48–55. doi: 10.1093/ageing/afx124

28. van den Boogaard M, Slooter AJC, Brüggemann RJM, Schoonhoven L, Beishuizen A, Vermeijden JW, et al. Effect of haloperidol on survival among critically ill adults with a high risk of delirium: the REDUCE randomized clinical trial. *JAMA*. (2018) 319:680–90. doi: 10.1001/jama.2018.0160

29. Wang W, Li HL, Wang DX, Zhu X, Li SL, Yao GQ, et al. Haloperidol prophylaxis decreases delirium incidence in elderly patients after noncardiac surgery: a randomized controlled trial. *Crit Care Med.* (2012) 40:731–9. doi: 10.1097/CCM.0b013e3182376e4f

30. Ely EW, Margolin R, Francis J, May L, Truman B, Dittus R, et al. Evaluation of delirium in critically ill patients: validation of the confusion assessment method for the intensive care unit (CAM-ICU). *Crit Care Med.* (2001) 29:1370–9. doi: 10.1097/00003246-200107000-00012

31. Bergeron N, Dubois MJ, Dumont M, Dial S, Skrobik Y. Intensive care delirium screening checklist: evaluation of a new screening tool. *Intensive Care Med.* (2001) 27:859–64. doi: 10.1007/s001340100909

32. Schrijver EJ, de Graaf K, de Vries OJ, Maier AB, Nanayakkara PW. Efficacy and safety of haloperidol for in-hospital delirium prevention and treatment: a systematic review of current evidence. *Eur J Intern Med.* (2016) 27:14–23. doi: 10.1016/j.ejim.2015.10.012

33. Zayed Y, Barbarawi M, Kheiri B, Banifadel M, Haykal T, Chahine A, et al. Haloperidol for the management of delirium in adult intensive care unit patients: a systematic review and meta-analysis of randomized controlled trials. *J Crit Care*. (2019) 50:280–6. doi: 10.1016/j.jcrc.2019.01.009

34. Chen Z, Chen R, Zheng D, Su Y, Wen S, Guo H, et al. Efficacy and safety of haloperidol for delirium prevention in adult patients: an updated meta-analysis with trial sequential analysis of randomized controlled trials. *J Clin Anesth.* (2020) 61:109623. doi: 10.1016/j.jclinane.2019.09.017

35. Barbateskovic M, Krauss SR, Collet MO, Andersen-Ranberg NC, Mathiesen O, Jakobsen JC, et al. Haloperidol for the treatment of delirium in critically ill patients: a systematic review with meta-analysis and trial sequential analysis. *Acta Anaesthesiol Scand.* (2020) 64:254–66. doi: 10.1111/aas.13501

36. Marra A, Vargas M, Buonanno P, Iacovazzo C, Kotfis K, Servillo G. Haloperidol for preventing delirium in ICU patients: a systematic review and meta-analysis. *Eur Rev Med Pharmacol Sci.* (2021) 25:1582–91. doi: 10.26355/eurrev_202102_24868

37. Siddiqi N, Harrison JK, Clegg A, Teale EA, Young J, Taylor J, et al. Interventions for preventing delirium in hospitalized non-ICU patients. *Cochrane Database Syst Rev.* (2016) 3:CD005563. doi: 10.1002/14651858.CD005563.pub3

38. Maldonado JR. Delirium pathophysiology: an updated hypothesis of the etiology of acute brain failure. *Int J Geriatr Psychiatry*. (2018) 33:1428–57. doi: 10.1002/gps.4823

39. Hall RJ, Watne LO, Cunningham E, Zetterberg H, Shenkin SD, Wyller TB, et al. CSF biomarkers in delirium: a systematic review. *Int J Geriatr Psychiatr.* (2018) 33:1479–500. doi: 10.1002/gps.4720

40. Kubickova J, Lencesova L, Csaderova L, Stracina T, Hudecova S, Babula P, et al. Haloperidol affects plasticity of differentiated NG-108 cells through $\sigma 1R/IP(3)R1$ complex. Cell Mol Neurobiol. (2018) 38:181–94. doi: 10.1007/s10571-017-0524-y

41. Etezadi F, Najafi A, Yarandi KK, Moharari RS, Khajavi MR. ICU sedation with haloperidol-propofol infusion versus midazolam-propofol infusion after coronary artery bypass graft surgery: a prospective, double-blind randomized study. *Ann Card Anaesth.* (2012) 15:185–9. doi: 10.4103/0971-9784.97974

42. Ceppi MG, Rauch MS, Spöndlin J, Gantenbein AR, Meier CR, Sándor PS. Potential risk factors for, and clinical implications of, delirium during inpatient rehabilitation: a matched case-control study. *J Am Med Dir Assoc.* (2023) 24:519–525.e6. doi: 10.1016/j. jamda.2023.01.012

43. Friedrich ME, Perera G, Leutgeb L, Haardt D, Frey R, Stewart R, et al. Predictors of hospital readmission for patients diagnosed with delirium: an electronic health record data analysis. *Acta Psychiatr Scand.* (2022) 147:506–15. doi: 10.1111/acps.13523

44. Zhang Z, Xu X, Ni H. Small studies may overestimate the effect sizes in critical care meta-analyses: a meta-epidemiological study. *Crit Care.* (2013) 17:R2. doi: 10.1186/cc11919

45. Chen TJ, Chung YW, Chang HR, Chen PY, Wu CR, Hsieh SH, et al. Diagnostic accuracy of the CAM-ICU and ICDSC in detecting intensive care unit delirium: a bivariate meta-analysis. *Int J Nurs Stud.* (2021) 113:103782. doi: 10.1016/j. ijnurstu.2020.103782