



Fishery Stock Assessments in the Min River Estuary and Its Adjacent Waters in Southern China Using the Length-Based Bayesian Estimation (LBB) Method

Lan-lan Zhang^{1†}, Qing-qiang Ren^{1†}, Min Liu^{1*}, Qing Xu¹, Bin Kang² and Xiao-bin Jiang³

¹ State Key Laboratory of Marine Environmental Science and College of Ocean and Earth Sciences, Xiamen University, Xiamen, China, ² Fisheries College, Ocean University of China, Qingdao, China, ³ Fuzhou Marine and Fisheries Technology Center, Fuzhou, China

OPEN ACCESS

Edited by:

Maria Lourdes D. Palomares, The University of British Columbia, Canada

Reviewed by:

Hui Zhang, Institute of Oceanology (CAS), China Siquan Tian, Shanghai Ocean University, China

*Correspondence:

Min Liu minliuxm@xmu.edu.cn †These authors have contributed equally to this work

Specialty section:

This article was submitted to Marine Fisheries, Aquaculture and Living Resources, a section of the journal Frontiers in Marine Science

Received: 31 December 2019 Accepted: 03 June 2020 Published: 24 July 2020

Citation:

Zhang L, Ren Q, Liu M, Xu Q, Kang B and Jiang X (2020) Fishery Stock Assessments in the Min River Estuary and Its Adjacent Waters in Southern China Using the Length-Based Bayesian Estimation (LBB) Method. Front. Mar. Sci. 7:507. doi: 10.3389/fmars.2020.00507

The Min River Estuary and its adjacent waters, connecting to the East China Sea, is one of the most important fishing grounds in Fujian Province, southern China; however, stock assessments have not yet been conducted. In the present study, the length-based Bayesian estimation method was applied for the first time to assess 20 single-species fishery stocks in the region. Catches of eight fish species from the Class Actinopterygii and 12 shrimp species from the Class Malacostraca were obtained from two commercial demersal trawlers, operated in the Min River Estuary and its adjacent waters, in February, May, August, and November of 2017 and 2018, covering all four seasons. The results showed that eight species were overexploited with an estimated B/B_{MSY} (i.e., the current exploited biomass relative to the biomass producing the maximum sustainable yield) < 0.8 (range from 0.26 to 0.71). Three overexploited fish species (Gray's grenadier anchovy Coilia gravii, the big head croaker Collichthys lucidus, and the Trevavas croaker Johnius trewavasae) are commercially important food species in the region. All four overexploited shrimp species (the shrimp Parapenaeopsis cultrirostris, the Japanese snapping shrimp Alpehus japonicus, and the Caridean shrimps Palaemon annandalei and Palaemon carinicouda) are small-sized and have low commercial value. The threelined tongue sole Cynoglossus abbreviates, a commercially important species, was classified as fully exploited ($0.8 < B/B_{MSY} < 1.2$). Osbeck's grenadier anchovy Coilia mystus and the Japanese mantis shrimp Oratosquilla oratoria, both commercially important food species in the region, had non-fully exploited statuses ($B/B_{MSY} > 1.2$). The results revealed that some commercially important food fishes are overexploited in the region and that small-sized, non-commercial food species can also be overexploited. There is an urgent need for local and national fisheries authorities to focus on coastal fishery management.

Keywords: commercial trawl fishery, estuarine waters, fishes, shrimps, length-based Bayesian estimation

INTRODUCTION

Stock assessments are essential for managing the fishery resources exploited. The age composition of fisheries catches provide, for many fisheries in, e.g., Europe and North America, the key parameters for stock assessments and evaluations (Fournier et al., 1998; Sparre and Venema, 1998; Mesnil, 2003; Benjamin and Kurup, 2012; Mäntyniemi et al., 2013; Francis et al., 2016; Zhu et al., 2016). However, age studies are time-consuming in fishes and are not feasible in crustaceans such as crabs and shrimps. Thus, length-frequency data, which can be collected easily from catches, have been widely used in stock assessments in both fishes (e.g., Munro, 1983; Fournier et al., 1990; Dennis, 1991; Pauly, 1998; Al-Qishawe et al., 2014; Nadon et al., 2015; Rudd and Thorson, 2018) and crustaceans (e.g., Pauly et al., 1984; Dineshbabu et al., 2007; Haist et al., 2009; Afzaal et al., 2016).

Notably, length-frequency data can be used to estimate L_{∞} and K, the parameters of the von Bertalanffy growth function (VBGF), which has the form:

$$L_t = L_{\inf} \left(1 - e^{-K(t-t_0)} \right)$$

where L_t is the mean size (here in diameter) at age t of the animals in question, L_{inf} their asymptotic length, i.e., the mean length attained after an infinitely long time, and K a growth coefficient (here in year⁻¹). Finally, t_0 , which cannot be estimated from length-frequency data alone, is the (usually negative) age they would have had at a size of zero if they had always grown in the manner predicted by the equation (which they have not; see, e.g., Pauly, 1998). However, the parameter t_0 , which allows the computation of mean length at *absolute* ages, is not required in most stock assessment models (Pauly, 1998). Other important parameters are mean length at the first capture (L_c , i.e., the length at which 50% of the fish are retained by the gear), the instantaneous rates of natural (M) and fishing (F) mortalities, which can be combined into a rate of total mortality (Z = M + F) and an exploitation rate (E = F/Z), as well as catch and effort time series for some methods.

Recently, a length-based Bayesian estimation (LBB) method was proposed to estimate stock status from length-frequency data, representative of commercial catches (Froese et al., 2018). To minimize the data requirements, the LBB method is not based on the absolute rates of growth and mortality but rather on the ratios of the rates of natural mortality to somatic growth (M/K) and of fishing mortality to somatic growth (F/K). Given representative length-frequency data, the LBB method, after estimating the above ratios, uses them to estimate the ratio of the current exploited biomass relative to unexploited biomass (B/B_0) and relative to the biomass producing maximum sustainable yield (B/B_{MSY}). The relative biomass estimated using the LBB method has been shown to have good validity for species that grow throughout their life span, such as most fish species (Froese et al., 2019)¹.

¹www.fishbase.org

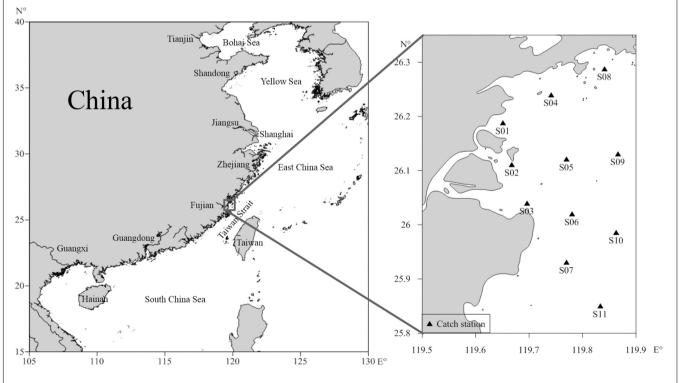


FIGURE 1 | Location of the Min River Estuary and its adjacent waters (left: small square), Fujian Province, China, with the commercial trawl catches from 11 stations (right: S01–S11).

Fishery Stock Assessments in China

China is the largest contributor to the global catch of marine fisheries (FAO, 2018). However, China's marine fisheries resources have tended to be over-exploited since the 1970s, and dramatic declines in catches have occurred in some traditionally important commercial species and stocks (Jin et al., 2015; Kang et al., 2018a). As some of these declines or collapses may be attributed to the absence of strict management measures, fishery stock assessment is required.

Size measurement is the most fundamental and essential requirement in marine fishery resource surveys in China (Jin et al., 2012). This provides a great opportunity to assess commercial fishery stocks in Chinese waters using the LBB method when other parameters are little known. The Min River is the largest river in Fujian Province, and the estuary and its adjacent waters, connecting to the East China Sea, is one of the most important fishing grounds in Fujian Province (Fujian Province Atlas, 2001; Figure 1). Fisheries resources in the region have been shown to be declining; however, stock assessment has not yet been conducted, and the biology of most species has not yet been studied (Huang et al., 2010; Kang et al., 2018b). The objectives of the present study are to assess 20 fishery single-species stocks (henceforth, "species") exploited by commercial demersal trawlers in the Min River Estuary and its adjacent waters using the LBB method. The samplings were conducted in all four seasons in 2017 and 2018, and a rapid understanding of the current status of the commercial fisheries was developed based thereon.

MATERIALS AND METHODS

In the Min River Estuary and its adjacent waters $(25.80^{\circ}-26.30^{\circ}N, 119.60^{\circ}-119.90^{\circ}E)$, two commercial demersal trawlers operated in 11 stations, covering all four seasons (February for Winter, May for Spring, August for Summer, and November for Autumn) in 2017 and 2018 (**Figure 1**). The power and size are 16.2 kW and 4 t for the small trawler, and 202 kW and 122 t for the large one. Both trawlers had mesh sizes of 4.5 cm at the net opening and 2.5 cm at the cod-end. The operating time of each station was around 30 min, and the speed was 3.7-7.8 km/h. The fishing areas have a depth range of 8-13 m and salinity range of 10-13 at Stations 01-03 (near the mouth of the river) and a depth range of 10-26 m and salinity range of 25-31 at Stations 04-11 (off the mouth of the river).

Catches of 20 species, including 8 fishes from the Class Actinopterygii and 1 mantis shrimp and 11 shrimps from the Class Malacostraca (henceforth all called "shrimps"), were collected. Standard length (SL, to 1 mm) and total length (TL, to 1 mm) were subsequently measured for fish species and carapace length (CL, to 1 mm) and standard length (SL, to 1 mm) for shrimp species. For each species, all individuals were measured if there were < 50 at a given station and season; 50 individuals were randomly selected if the sample size > 50 individuals. Eventually, the number of individuals measured ranged from 244 to 2508 for fish species, and from 129 to 1995 for shrimp species; all 20 species included small-sized juveniles and large adults, i.e., there was a wide size range (**Table 1**).

 TABLE 1 | Summary of the size range and the number of individuals measured of

 the 20 fish and shrimp species collected in 2017 and 2018 for stock assessment

 in the Min River Estuary and its adjacent waters, Fujian Province, southern China.

| Osbeck's grenadier anchovy Coilia $4.0-21.0$ 2508 mystusGray's grenadier anchovy Coilia grayii $4.7-30.4$ 290 Big head croaker Collichthys lucidus $1.9-15.6$ 928 Trewavas croaker Johnius trewavasae $2.4-18.5$ 405 Goby Chaeturichthys hexanema $2.0-12.4$ 765 Goby Odontamblyopus lacepedii $2.8-22.8$ 275 Three-lined tongue sole Cynoglossus $7.2-32.0$ 256 abbreviatus $2.6-12.4$ 765 Tongue sole Cynoglossus sibogae $7.7-22.0$ 244 Class MalacostracaJapanese mantis shrimp Oratosquilla $0.5-4.4$ 1995 OratoriaCoastal mud shrimp Solenocera $0.6-3.4$ 386 carssicornisShiba shrimp Metapenaeus joyneri $0.9-4.8$ 628 Periscope shrimp Atypopenaeus $0.4-2.1$ 317 stenodactylus $0.5-5.3$ 332 Spear shrimp Parapenaeopsis cultrirostris $0.5-5.3$ 332 Spear shrimp Parapenaeopsis $0.4-3.3$ 320 tenella $0.4-3.3$ 320 Whiskered velvet shrimp $0.6-3.8$ 299 Metapenaeopsis barbata $0.4-2.0$ 129 Japanese snapping shrimp Alpehus $0.4-2.0$ 129 Japanese snapping shrimp Palaemon annandalei $0.3-2.0$ 167 | Species (common and scientific names) | Length (SL or CL) range (cm) | Number of individuals measured | |
|---|---|---------------------------------|--------------------------------------|--|
| mystusGray's grenadier anchovy Collia grayii4.7–30.4290Big head croaker Collichthys lucidus1.9–15.6928Trewavas croaker Johnius trewavasae2.4–18.5405Goby Chaeturichthys hexanema2.0–12.4765Goby Odontamblyopus lacepedii2.8–22.8275Three-lined tongue sole Cynoglossus7.2–32.0256abbreviatus2256Tongue sole Cynoglossus sibogae7.7–22.0244Class MalacostracaJapanese mantis shrimp Oratosquilla0.5–4.41995oratoria0.6–3.4386Coastal mud shrimp Solenocera0.6–3.4386carssicornisShiba shrimp Metapenaeus joyneri0.9–4.8628Periscope shrimp Atypopenaeus0.4–2.1317stenodactylus0.5–5.3332Spear shrimp Parapenaeopsis cultrirostris0.5–5.3332Spear shrimp Parapenaeopsis0.4–3.3320tenella0.4–3.3320Whiskered velvet shrimp0.6–3.8299Metapenaeopsis barbata0.4–2.0129Japanese snapping shrimp Alpehus0.4–2.0129japonicus0.4–2.0129Garidean shrimp Palaemon annandalei0.3–2.0167 | Class Actinopterygii | | | |
| Big head croaker Collichthys lucidus1.9–15.6928Trewavas croaker Johnius trewavasae2.4–18.5405Goby Chaeturichthys hexanema2.0–12.4765Goby Odontamblyopus lacepedii2.8–22.8275Three-lined tongue sole Cynoglossus7.2–32.0256abbreviatus2.6–12.4765Tongue sole Cynoglossus sibogae7.7–22.0244Class MalacostracaJapanese mantis shrimp Oratosquilla0.5–4.41995Oratoria0.6–3.4386Coastal mud shrimp Solenocera0.6–3.4386carssicornisShiba shrimp Metapenaeus joyneri0.9–4.8628Periscope shrimp Atypopenaeus0.4–2.1317stenodactylus332322332Spear shrimp Parapenaeopsis cultrirostris0.5–5.3332Spear shrimp Parapenaeopsis0.4–3.3320tenella0.4–3.3320Whiskered velvet shrimp0.6–3.8299Metapenaeopsis barbata0.4–2.0129Japanese snapping shrimp Alpehus0.4–2.0129japonicus0.3–2.0167 | Osbeck's grenadier anchovy <i>Coilia</i> mystus | 4.0-21.0 | 2508 | |
| Trewavas croaker Johnius trewavasae2.4–18.5405Goby Chaeturichthys hexanema2.0–12.4765Goby Odontamblyopus lacepedii2.8–22.8275Three-lined tongue sole Cynoglossus7.2–32.0256abbreviatus2.6–12.4765Tongue sole Cynoglossus sibogae7.7–22.0244Class MalacostracaJapanese mantis shrimp Oratosquilla0.5–4.41995oratoria0.6–3.4386Coastal mud shrimp Solenocera0.6–3.4386CarssicornisShiba shrimp Metapenaeus joyneri0.9–4.8628Periscope shrimp Atypopenaeus0.4–2.1317stenodactylusSouthern rough shrimp Trachypenaeus0.5–5.3332Spear shrimp Parapenaeopsis cultrirostris0.5–5.3322Smoothshell shrimp Parapenaeopsis0.4–3.3320tenella0.6–3.8299Metapenaeopsis barbata24–2.0129Japanese snapping shrimp Alpehus0.4–2.0129japonicus0.3–2.0167 | Gray's grenadier anchovy Coilia grayii | 4.7-30.4 | 290 | |
| Constrained and a branchingConstrained and a branchingGoby Chaeturichthys hexanema2.0–12.4765Goby Odontamblyopus lacepedii2.8–22.8275Three-lined tongue sole Cynoglossus7.2–32.0256abbreviatus2.62.4200Class Malacostraca2.7–22.0244Uass Malacostraca2.6–3.41995Japanese mantis shrimp Oratosquilla0.5–4.41995oratoria0.6–3.4386Coastal mud shrimp Solenocera0.6–3.4386carssicornis0.4–2.1317Shiba shrimp Metapenaeus joyneri0.9–4.8628Periscope shrimp Atypopenaeus0.4–2.1317Stenodactylus332322Spear shrimp Parapenaeopsis cultrirostris0.5–5.3332Spear shrimp Parapenaeopsis0.4–3.3320tenella0.4–3.3320Whiskered velvet shrimp0.6–3.8299Metapenaeopsis barbata0.4–2.0129Japanese snapping shrimp Alpehus0.4–2.0129japonicus0.3–2.0167 | Big head croaker Collichthys lucidus | 1.9–15.6 | 928 | |
| Goby Odontamblyopus lacepedii2.8–22.8275Three-lined tongue sole Cynoglossus7.2–32.0256abbreviatus7.7–22.0244Class Malacostraca1995Japanese mantis shrimp Oratosquilla0.5–4.41995oratoria0.6–3.4386carssicornis0.9–4.8628Periscope shrimp Atypopenaeus0.4–2.1317stenodactylus0.5–5.3332Southern rough shrimp Parapenaeopsis0.6–6.4803hardwickii820Smoothshell shrimp Parapenaeopsis0.4–3.3320Whiskered velvet shrimp0.6–3.8299Metapenaeopsis barbata0.4–2.0129Japanese snapping shrimp Alpehus0.4–2.0129japonicus0.4–2.0167 | Trewavas croaker Johnius trewavasae | 2.4-18.5 | 405 | |
| Three-lined tongue sole Cynoglossus7.2–32.0256abbreviatusTongue sole Cynoglossus sibogae7.7–22.0244Class Malacostraca1995Japanese mantis shrimp Oratosquilla0.5–4.41995Oratoria0.6–3.4386Coastal mud shrimp Solenocera0.6–3.4386carssicornis0.9–4.8628Periscope shrimp Atypopenaeus0.4–2.1317stenodactylus0.5–5.3332Southern rough shrimp Trachypenaeus0.5–5.3332Spear shrimp Parapenaeopsis cultrirostris0.6–6.4803hardwickii320tenellaWhiskered velvet shrimp0.6–3.8299Metapenaeopsis barbata0.4–2.0129Japanese snapping shrimp Alpehus0.4–2.0129japonicus0.4–2.0167 | Goby Chaeturichthys hexanema | 2.0-12.4 | 765 | |
| abbreviatus7.7–22.0244Class Malacostraca995Japanese mantis shrimp Oratosquilla0.5–4.41995Oratoria0.6–3.4386Coastal mud shrimp Solenocera0.6–3.4386carssicornis0.9–4.8628Periscope shrimp Atypopenaeus0.4–2.1317stenodactylus0.5–5.3332Southern rough shrimp Trachypenaeus0.6–6.4803hardwickii312Smoothshell shrimp Parapenaeopsis0.4–3.3320tenella312Whiskered velvet shrimp0.6–3.8299Metapenaeopsis barbata129japonicus0.4–2.0129129Caridean shrimp Palaemon annandalei0.3–2.0167 | Goby Odontamblyopus lacepedii | 2.8-22.8 | 275 | |
| Class MalacostracaJapanese mantis shrimp Oratosquilla0.5–4.41995oratoria0.6–3.4386Coastal mud shrimp Solenocera0.6–3.4386carssicornis0.9–4.8628Periscope shrimp Atypopenaeus0.4–2.1317stenodactylus0.2–3.6452curvirostris0.5–5.3332Spear shrimp Parapenaeopsis cultrirostris0.6–6.4803hardwickii | Three-lined tongue sole <i>Cynoglossus</i> abbreviatus | 7.2–32.0 | 256 | |
| Japanese mantis shrimp Oratosquilla0.5–4.41995Japanese mantis shrimp Oratosquilla0.5–4.41995Oratoria0.6–3.4386Coastal mud shrimp Solenocera0.6–3.4386carssicornis0.9–4.8628Periscope shrimp Atypopenaeus0.4–2.1317stenodactylus0.2–3.6452curvirostris0.5–5.3332Spear shrimp Parapenaeopsis cultrirostris0.6–6.4803hardwickii320tenella320Whiskered velvet shrimp0.6–3.8299Metapenaeopsis barbata129Japanese snapping shrimp Alpehus0.4–2.0129japonicus167 | Tongue sole Cynoglossus sibogae | 7.7-22.0 | 244 | |
| OratoriaCoastal mud shrimp Solenocera0.6–3.4386carssicornis386Shiba shrimp Metapenaeus joyneri0.9–4.8628Periscope shrimp Atypopenaeus0.4–2.1317stenodactylus0.2–3.6452Southern rough shrimp Trachypenaeus0.2–3.6452curvirostris0.5–5.3332Spear shrimp Parapenaeopsis cultrirostris0.6–6.4803hardwickii0.4–3.3320tenella0.6–3.8299Whiskered velvet shrimp0.6–3.8299Metapenaeopsis barbata0.4–2.0129Japanese snapping shrimp Alpehus0.4–2.0129caridean shrimp Palaemon annandalei0.3–2.0167 | Class Malacostraca | | | |
| carssicornisShiba shrimp Metapenaeus joyneri0.9–4.8628Periscope shrimp Atypopenaeus0.4–2.1317stenodactylus3317Southern rough shrimp Trachypenaeus0.2–3.6452curvirostris0.5–5.3332Shrimp Parapenaeopsis cultrirostris0.6–6.4803hardwickii3320Smoothshell shrimp Parapenaeopsis0.4–3.3320tenella3320Whiskered velvet shrimp0.6–3.8299Metapenaeopsis barbata3320Japanese snapping shrimp Alpehus0.4–2.0129japonicus0.3–2.0167 | Japanese mantis shrimp Oratosquilla oratoria | 0.5–4.4 | 1995 | |
| Periscope shrimp Atypopenaeus0.4–2.1317stenodactylus0.2–3.6452Southern rough shrimp Trachypenaeus0.2–3.6452curvirostris0.5–5.3332Shrimp Parapenaeopsis cultrirostris0.6–6.4803hardwickii0.6–6.4803Smoothshell shrimp Parapenaeopsis0.4–3.3320tenella0.6–3.8299Whiskered velvet shrimp0.6–3.8299Metapenaeopsis barbata0.4–2.0129japonicus0.4–2.0167 | Coastal mud shrimp Solenocera carssicornis | 0.6–3.4 | 386 | |
| stenodactylusSouthern rough shrimp Trachypenaeus0.2–3.6452curvirostris5332Shrimp Parapenaeopsis cultrirostris0.5–5.3332Spear shrimp Parapenaeopsis0.6–6.4803hardwickii8320Smoothshell shrimp Parapenaeopsis0.4–3.3320tenella99Whiskered velvet shrimp0.6–3.8299Metapenaeopsis barbata99Japanese snapping shrimp Alpehus0.4–2.0129japonicus2167 | Shiba shrimp Metapenaeus joyneri | 0.9-4.8 | 628 | |
| curvirostrisShrimp Parapenaeopsis cultrirostris0.5–5.3332Spear shrimp Parapenaeopsis0.6–6.4803hardwickiiSmoothshell shrimp Parapenaeopsis0.4–3.3320tenella0.6–6.4803Whiskered velvet shrimp0.6–3.8299Metapenaeopsis barbataJapanese snapping shrimp Alpehus0.4–2.0129japonicusCaridean shrimp Palaemon annandalei0.3–2.0167 | Periscope shrimp Atypopenaeus stenodactylus | 0.4–2.1 | 317 | |
| Spear shrimp Parapenaeopsis0.6–6.4803hardwickiiSmoothshell shrimp Parapenaeopsis0.4–3.3320tenellaWhiskered velvet shrimp0.6–3.8299Metapenaeopsis barbataJapanese snapping shrimp Alpehus0.4–2.0129japonicusCaridean shrimp Palaemon annandalei0.3–2.0167 | Southern rough shrimp <i>Trachypenaeus</i> curvirostris | 0.2–3.6 | 452 | |
| hardwickii Smoothshell shrimp Parapenaeopsis 0.4–3.3 320 tenella Whiskered velvet shrimp 0.6–3.8 299 Metapenaeopsis barbata Japanese snapping shrimp Alpehus 0.4–2.0 129 japonicus Caridean shrimp Palaemon annandalei 0.3–2.0 167 | Shrimp Parapenaeopsis cultrirostris | 0.5-5.3 | 332 | |
| tenella Whiskered velvet shrimp 0.6–3.8 299 Metapenaeopsis barbata Japanese snapping shrimp Alpehus 0.4–2.0 129 japonicus Caridean shrimp Palaemon annandalei 0.3–2.0 167 | Spear shrimp <i>Parapenaeopsis</i> hardwickii | 0.6-6.4 | 803 | |
| Metapenaeopsis barbata Japanese snapping shrimp Alpehus 0.4–2.0 129 japonicus Caridean shrimp Palaemon annandalei 0.3–2.0 167 | Smoothshell shrimp Parapenaeopsis tenella | 0.4–3.3 | 320 | |
| japonicus Caridean shrimp Palaemon annandalei 0.3–2.0 167 | Whiskered velvet shrimp <i>Metapenaeopsis barbata</i> | 0.6–3.8 | 299 | |
| | Japanese snapping shrimp <i>Alpehus</i> <i>japonicus</i> | 0.4–2.0 | 129 | |
| Caridean shrimp Palaemon carinicouda 0.5–4.0 248 | Caridean shrimp Palaemon annandalei | 0.3-2.0 | 167 | |
| | Caridean shrimp Palaemon carinicouda | 0.5-4.0 | 248 | |

SL, standard length for Class Actinopterygii; CL, carapace length for Class Malacostraca.

Length-frequency data (SL for fish species, CL for shrimp species) of each species accumulating from four seasons of two years were input into LBB version 28.0 in R version 3.5.0 software. The *M*/*K* prior was generated as 1.5 and the L_{inf} as the maximum length obtained from the present study if the maximum length is unknown (for shrimp species) or the recorded maximum length (fish species from www.fishbase.org) is smaller than that of the present study. The *Z*/*K* prior was generated based on the equation (Beverton and Holt, 1957; Quinn and Deriso, 1999):

$$Z = K \frac{L_{\inf} - \bar{L}}{\bar{L} - L_c}$$

where \overline{L} is the average length of all individuals of the species measured above. The *F/K* prior is determined by (*Z/K* - *M/K*).

According to the obtained parameters (i.e., L_c , L_{inf} , M/K, and F/K), the estimated B/B_0 and B/B_{MSY} values were generated (Froese et al., 2018). Stocks were classified to different categories

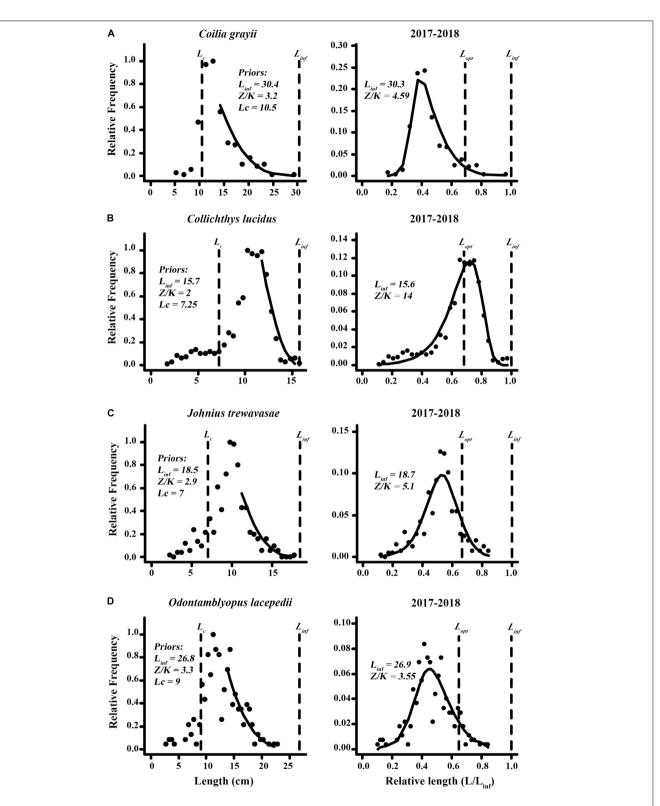


FIGURE 2 [Results of assessment of four fish species with an overexploited stock status in the Min River Estuary and its adjacent waters, Fujian Province, southern China, with length data in 2017 and 2018. (A) *Coilia grayii*, (B) *Coilichthys lucidus*, (C) *Johnius trewavasae*, and (D) *Odontamblyopus lacepedii*. The left panels estimate the length at 50% first capture (L_c), the asymptotic length (L_{inf}), and the total mortality relative to somatic growth (Z/K) based on the catches of 2017 and 2018 as prior. The curves are fitted to fully selected length classes and provide the estimates of L_{inf} and Z/K. The right panels show the length-frequency data from 2017 and 2018. The curves show the fitness of the LBB master equation and provide the estimates of L_{inf} and Z/K. The L_{opt} is calculated from L_{inf} and M/K, where the biomass of the unexploited stock is maximum.

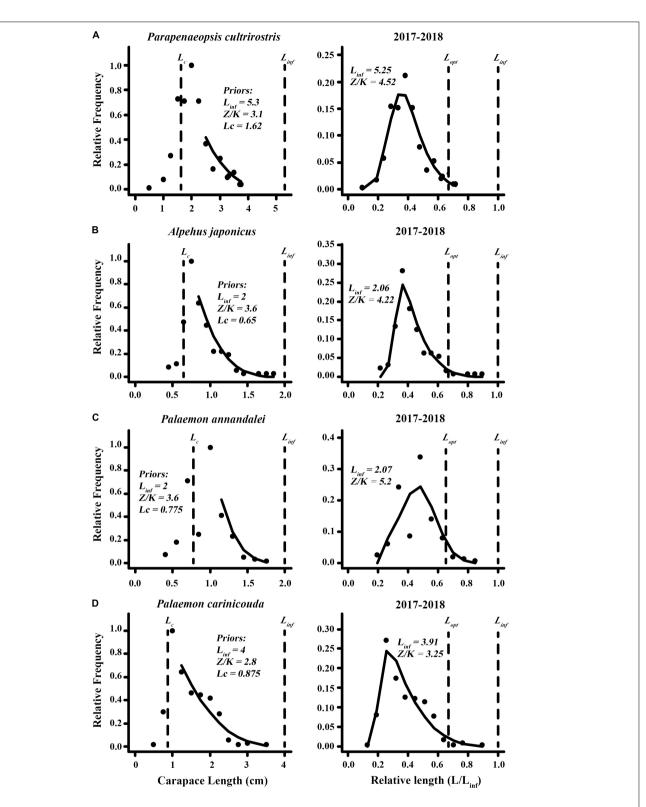


FIGURE 3 Assessment results of four shrimp species with an overexploited stock status in the Min River Estuary and its adjacent waters, Fujian Province, southern China, with length data in 2017 and 2018. (A) Parapenaeopsis cultrirostris, (B) Alpehus japonicus, (C) Palaemon annandalei, and (D) Palaemon carinicouda. The left panels estimate the length at 50% first capture (L_c), the asymptotic length (L_{inf}), and the total mortality relative to somatic growth (Z/K) based on the catches of 2017 and 2018 as prior. The curves are fitted to fully selected length classes and provide the estimates of L_{inf} and Z/K. The right panels show the length frequency data from 2017 and 2018. The curves show the fitness of the LBB master equation and provide the estimates of L_{inf} and Z/K. L_{opt} is calculated from L_{inf} and M/K, where the biomass of the unexploited stock is maximum.

| . , | | | | | | | |
|---|-----------------------|-----------------------|---------|--------------------|---------------------|---------------------|--|
| Species | L _{max} (cm) | L _{inf} (cm) | B/B_0 | B/B _{MSY} | Status | Interval scale (cm) | |
| Class Actinopterygii | | | | | | | |
| Coilia mystus* ^{,θ} | 21.0 | 20.9 | 0.70 | 1.90 | Non-fully exploited | 1.00 | |
| Coilia grayii* | 30.4 | 30.3 | 0.10 | 0.28 | Overexploited | 1.50 | |
| Collichthys lucidus ^{*, θ} | 15.6 | 15.6 | 0.13 | 0.34 | Overexploited | 0.50 | |
| Johnius trewavasae* | 18.5 | 18.7 | 0.15 | 0.42 | Overexploited | 0.50 | |
| Chaeturichthys hexanema $^{\theta}$ | 12.4 | 12.3 | 0.49 | 1.30 | Non-fully exploited | 0.50 | |
| Odontamblyopus lacepedii ⁰ | 22.8 | 26.9 | 0.26 | 0.71 | Overexploited | 0.50 | |
| Cynoglossus abbreviatus* | 32.0 | 33.3 | 0.30 | 0.83 | Fully exploited | 0.50 | |
| Cynoglossus sibogae | 22.0 | 22.2 | 0.60 | 1.70 | Non-fully exploited | 1.50 | |
| Class Malacostraca | | | | | | | |
| Oratosquilla oratoria*,θ | 4.4 | 4.4 | 0.76 | 2.10 | Non-fully exploited | 0.20 | |
| Solenocera carssicornis | 3.4 | 3.45 | 0.83 | 2.20 | Non-fully exploited | 0.25 | |
| Metapenaeus joyneri* | 4.8 | 5.01 | 0.43 | 1.20 | Fully exploited | 0.40 | |
| Atypopenaeus stenodactylus | 2.1 | 2.13 | 0.80 | 2.10 | Non-fully exploited | 0.10 | |
| Trachypenaeus curvirostris | 3.6 | 3.63 | 0.87 | 2.30 | Non-fully exploited | 0.20 | |
| Parapenaeopsis cultrirostris | 5.3 | 5.25 | 0.10 | 0.26 | Overexploited | 0.20 | |
| Parapenaeopsis hardwickii* ^{, θ} | 6.4 | 6.67 | 0.39 | 1.10 | Fully exploited | 0.25 | |
| Parapenaeopsis tenella | 3.3 | 3.43 | 0.34 | 0.91 | Fully exploited | 0.10 | |
| Metapenaeopsis barbata | 3.8 | 3.86 | 0.38 | 1.00 | Fully exploited | 0.25 | |
| Alpehus japonicus | 2.0 | 2.06 | 0.13 | 0.37 | Overexploited | 0.10 | |
| Palaemon annandalei | 2.0 | 2.07 | 0.11 | 0.31 | Overexploited | 0.10 | |
| Palaemon carinicouda* | 4.0 | 3.91 | 0.18 | 0.50 | Overexploited | 0.25 | |
| | | | | | | | |

TABLE 2 | Fishery statuses of the 20 species assessed in the Min River Estuary and its adjacent waters, Fujian Province, southern China.

*Commercial food species; $^{\theta}$ Species with an index of relative importance (IRI) > 500 in catches of the present study (data not shown here). L_{max} , the maximum length, either standard length or carapace length, from the present study (also see **Table 1**).

based on the value of $B/B_{\rm MSY}$; non-fully exploited status was assigned where $B/B_{\rm MSY} > 1.2$, fully exploited status where $0.8 \le B/B_{\rm MSY} \le 1.2$, and overexploited status where $B/B_{\rm MSY} < 0.8$ (Amorim et al., 2019).

Length-frequency data were adjusted slightly at 0.5, 1.0, and 1.5 cm SL intervals for fish species, and at 0.1, 0.2, 0.3, and 0.4 cm CL intervals for shrimp species. Through such debugging, the interval that made the analysis fit best (i.e., the length-frequency points fall on the trend curve as much as possible) was selected, and the corresponding length-frequency data were saved in EXCEL in ".csv" format. Information such as species name, sampling method, and L_{inf} were saved in another ".csv" format file. More details and *R*-code² are available (Froese et al., 2018).

RESULTS

The dominant length groups of all but one species (the big head croaker *Collichthys lucidus*) were smaller than the length (L_{opt}) that maximizes the biomass of an unexploited cohort (e.g., **Figures 2, 3**). The estimated L_{inf} values were larger than or equal to the maximum size in the present study (L_{max}) in 15 species, while they were smaller than the L_{max} in only five species (**Table 2**).

The 20 species assessed belonged to one of the three statuses: overexploited, fully exploited, or non-fully exploited (**Table 2**). Eight species (40%), i.e., four fishes and four shrimps, had

estimated B/B_0 ratios ranging from 0.10 to 0.26 and B/B_{MSY} ratios ranging from 0.26 to 0.71, suggesting overexploited status. Five species (25%), i.e., one fish and four shrimps, were fully exploited, with estimated B/B_0 ratios ranging from 0.30 to 0.43 and B/B_{MSY} ratios ranging from 0.83 to 1.20. Seven species (35%), i.e., three fishes and four shrimps, were non-fully exploited, with estimated B/B_0 ratios ranging from 0.49 to 0.87 and B/B_{MSY} ratios ranging from 1.30 to 2.30.

DISCUSSION

This study is the first time that the LBB method has been used to assess commercial fishery stock status in the Min River Estuary and its adjacent waters, southern China. The results provided valuable information for understanding the current degree of fishery exploitation in the region. Among the four fish species that were overexploited, Gray's grenadier anchovy Coilia gravii in Engraulidae and the big head croaker C. lucidus in Sciaenidae require more attention (Table 2). C. grayii was listed as Least Concern in 2012 (Vidthayanon, 2012). It inhabits the waters near the mouths of the rivers and is a commercially important species in Fujian waters. C. grayii spawns in the mouth of the Min River every March-June and grows in the estuary year-round or offshore (Qiu, 1984). This is the first report on overexploitation of C. grayii stock in China. C. lucidus, an important food fish in China, inhabits estuaries and coastal waters down to a depth of 90 m over sandy and muddy

²See http://oceanrep.geomar.de/43182/

bottoms (Chu and Wu, 1985; see footnote 1). It dominates in the Min River Estuary and its adjacent waters based on the index of relative importance (*IRI*; Zhang, 2020). A decline in the lengths in commercial catches of *C. lucidus* has been noted; SL ranged from 3.5 to 20.5 cm in 2006/2007, from 3.0 to 16.0 cm in 2015, and from 1.9 to 15.6 cm in 2017/2018 (Wang et al., 2011; Kang et al., 2018b; the present study). The smaller individuals in both *C. lucidus* and *C. grayii* samples indicate the existence of nursery grounds in the Min River Estuary and its adjacent waters. All four overexploited shrimp species are small-sized, benthic or demersal, and of low commercial value.

Among the fully exploited species, the three-lined tongue sole *Cynoglossus abbreviates* in Cynoglossidae and the spear shrimp *Parapenaeopsis hardwickii* in Penaeidae are of local commercial importance. The B/B_{MSY} of *C. abbreviates* was 0.83, close to overexploited status. The abundance of *P. hardwickii* has increased over the past decade; the species was a general species in 2008 (*IRI* < 100) (Xu and Sun, 2013) and became a dominant species (*IRI* > 500) in 2017/2018 (Zhang, 2020).

Among the non-fully exploited species, Osbeck's grenadier anchovy *Coilia mystus* in Engraulidae is an important food fish in China and inhabits estuaries and coastal waters (Ni et al., 1999). It was listed as Endangered in 2018 (Hata, 2018). The stock of *C. mystus* in the Yangtze River Estuary, the most abundant region in China, almost collapsed (Liu et al., 2013). In the Min River Estuary and its adjacent waters, less than 600 km distance from the Yangtze River Estuary, *C. mystus* is a dominant species (*IRI* > 500) (Zhang, 2020); however, the sizes of *C. mystus* in commercial catches has shown a decline over the years from 5.0–26.4 cm SL in 2006/2007 to 7.0–21.0 cm SL in 2015 and to 4.0–21.0 cm SL in 2017/2018 (Wang et al., 2011; Kang et al., 2018b; the present study).

The current stock statuses of the 20 species revealed that some commercially important food fishes are overexploited in the Min River Estuary and its adjacent waters and that small-sized, noncommercial food species can also be overexploited. This is likely due to the non-selective fishery method using small mesh-sized nets employed in commercial demersal bottom fisheries along the coastal waters of China. About 200 species of fishes, crustaceans, and cephalopods have been reported from the Min River Estuary and its adjacent waters (Kang et al., 2018b; Zhang, 2020). It will be a challenge to find a way to continue exploiting the Min River Estuary for its fisheries resources without impacting the

REFERENCES

- Afzaal, Z., Kalhoro, M. A., Buzdar, M. A., Nadeem, A., Saeed, F., Haroon, A., et al. (2016). Stock assessment of blue swimming crab *Portunus pelagicus* (Linnaeus, 1758) from Pakistani waters (Northern, Arabian Sea). *Pak. J. Zool.* 48, 1531–1541.
- Al-Qishawe, M. M. S., Ali, T. S., and Abahussain, A. A. (2014). Stock assessment of white spotted rabbitfish (*Siganus canaliculatus* Park, 1797) in Jubail marine wildlife sanctuary, Saudi Arabia. *Int. J. Fish. Aquat. Stud.* 1, 48–54.
- Amorim, P., Sousa, P., Jardim, E., and Menezes, G. M. (2019). Sustainability status of data-limited fisheries: global challenges for snapper and grouper. *Front. Mar. Sci.* 6:654. doi: 10.3389/fmars.2019.00654
- Benjamin, D., and Kurup, B. M. (2012). Stock assessment of dolphinfish, Coryphaena hippurus (Linnaeus, 1758) off the southwest coast of India.

biodiversity that makes the estuary so productive. There is an urgent need for local and national fisheries authorities to focus on coastal fishery management.

DATA AVAILABILITY STATEMENT

The datasets analyzed in this article are not publicly available. Requests to access the datasets should be directed to LZ.

ETHICS STATEMENT

The animal study was reviewed and approved by Fuzhou Ocean and Fisheries Bureau of China.

AUTHOR CONTRIBUTIONS

LZ and QR wrote the first draft. ML, QX, BK, and XJ revised the manuscript. LZ, QR, XJ, and ML performed the data analyses. All authors conducted commercial catch sampling and measurement.

FUNDING

This work was supported by the National Natural Science Foundation of China (grant no. 41976091) and the Fuzhou Ocean and Fisheries Bureau of China (contract no. XDHT2017074A). The funders had no role in study design, data collection and analysis, decision to publish, or preparation of the manuscript.

ACKNOWLEDGMENTS

We thank Rui Guo, Zhi-jian Huang, Bai-an Lin, and Jian-jie Lin for sample collection and measurement.

SUPPLEMENTARY MATERIAL

The Supplementary Material for this article can be found online at: https://www.frontiersin.org/articles/10.3389/fmars. 2020.00507/full#supplementary-material

- J Mar. Biol. Assoc. India 54, 95–99. doi: 10.6024/jmbai.2012.54.1.01675-1671
- Beverton, R. J. H., and Holt, S. J. (1957). On the Dynamics of Exploited Fish Populations. London: Ministry of Agriculture, Fisheries and Food. Fishery Investigations.
- Chu, Y., and Wu, H. (1985). "Sciaenidae," in Fishes of Fujian Province Editorial Subcommittee, The Fishes of Fujian Province (Part II), Ed. X. L. Chu, (China: Fujian Science and Technology Press), 135–136.
- Dennis, G. D. (1991). The validity of length-frequency derived growth parameters from commercial catch data and their application to stock assessment of the yellowtail snapper (*Ocyurus chrysurus*). *Proc. Gulf Caribbean Fish. Inst.* 40, 126–138.
- Dineshbabu, A. P., Sreedhara, B., and Muniyappa, Y. (2007). Fishery and stock assessment of *Portunus sanguinolentus* (Herbst) from

south Karnataka coast. India. J. Mar. Biol. Assoc. India 49, 134–140.

- FAO, (2018). The State of World Fisheries and Aquaculture-Meeting the Sustainable Development Goals. Food and Agriculture Organization of the United Nations. Rome: FAO.
- Fournier, D. A., Hampton, J., and Sibert, J. R. (1998). MULTIFAN-CL: a lengthbased, age-structured model for fisheries stock assessment, with application to South Pacific albacore. *Thunnus alalunga. Can. J. Fish. Aquat. Sci.* 55, 2105–2116. doi: 10.1139/cjfas-55-9-2105
- Fournier, D. A., Sibert, J. R., Majkowski, J., and Hampton, J. (1990). MULTIFAN a likelihood-based method for estimating growth parameters and age composition from multiple length frequency data sets illustrated using data for southern bluefin tuna (*Thunnus maccoyii*). Can. J. Fish. Aquatic Sci. 47, 301–317. doi: 10.1139/f90-032
- Francis, R. C., Aires-da-Silva, A. M., Maunder, M. N., Schaefer, K. M., and Fuller, D. W. (2016). Estimating fish growth for stock assessments using both agelength and tagging-increment data. *Fish. Res.* 180, 113–118. doi: 10.1016/j. fishres.2015.06.011
- Froese, R., Winker, H., Coro, G., Demirel, N., Tsikliras, A. C., Dimarchopoulou, D., et al. (2018). A new approach for estimating stock status from length frequency data. *ICES J. Mar. Sci.* 75, 2004–2015. doi: 10.1093/icesjms/ fsy078
- Froese, R., Winker, H., Coro, G., Demirel, N., Tsikliras, A. C., Dimarchopoulou, D., et al. (2019). On the pile-up effect and priors for L_{inf} and M/K: response to a comment by Hordyk et al. on "A new approach for estimating stock status from length frequency data". *ICES J. Mar. Sci.* 76, 461–465. doi: 10.1093/icesjms/ fsy199
- Fujian Province Atlas, (2001). Geology Atlas. Fuzhou: Fangzhi Press, 448.
- Haist, V., Breen, P. A., and Starr, P. J. (2009). A multi-stock, lengthbased assessment model for New Zealand rock lobster (*Jasus edwardsii*). *N. Zeal. J. Mar. Freshw. Res.* 43, 355–371. doi: 10.1080/002883309095 10006
- Hata, H. (2018). Coilia mystus. The IUCN Red List of Threatened Species 2018: e.T98894402A143840543. doi: 10.2305/IUCN.UK.2018-2.RLTS. T98894402A143840543.en
- Huang, L., Li, J., Zhang, Y., Xie, Y., Liu, Q., and Jin, X. (2010). Current fishery resource assessment in the Minjiang River Estuary and its neighboring waters. *J. Trop. Oceanogr.* 29, 142–148.
- Jin, X., Dou, S., Shan, X., Wang, Z., Wan, R., and Bian, X. (2015). Hot spots of frontiers in the research of sustainable yield of Chinese inshore fishery. *Progr. Fish. Sci.* 36, 124–131. doi: 10.11758/yykxjz.20150119
- Jin, X., Li, X., Zhao, X., Cheng, J., Li, S., and Zhang, H. (2012). Technical Specification for Marine Fishery Resource Survey. Beijing: Ministry of Agriculture of the People's Republic of China.
- Kang, B., Liu, M., Huang, X.-X., Li, J., Yan, Y.-R., Han, C.-C., et al. (2018a). Fisheries in Chinese seas: What can we learn from controversial official fisheries statistics? *Rev. Fish Biol. Fish.* 28, 503–519. doi: 10.207/s11160-018-9518-1
- Kang, B., Li, J., Zhao, C., He, X., Wang, J., and Zhang, Y. (2018b). Ecological Environment and Fishery Resources in the Min River Estuary. Beijing: China Agriculture Press, 189.
- Liu, K., Xu, D., Duan, J., Zhang, M., Fang, D., Zhou, Y., et al. (2013). Fluctuation of biological characteristics and yield of *Coilia mystus* in fishing season after impoundment of the three gorges dam in Yangze River Estuary. *Resour. Environ. Yangze Basin* 22, 1282–1288.
- Mäntyniemi, S., Uusitalo, L., Peltonen, H., Haapasaari, P., and Kuikka, S. (2013). Integrated, age-structured, length-based stock assessment model with uncertain process variances, structural uncertainty, and environmental covariates: case of Central Baltic herring. *Can. J. Fish. Aquat. Sci.* 70, 1317–1326. doi: 10.1139/ cjfas-2012-0315

- Mesnil, B. (2003). The catch-survey analysis (CSA) method of fish stock assessment: an evaluation using simulated data. *Fish. Res.* 63, 193–212. doi: 10.1016/S0165-7836-03-00072-9
- Munro, J. L. (1983). A cost-effective data acquisition system for assessment and management of tropical multispecies, multi-gear fisheries. *Fishbyte* 1, 7–12.
- Nadon, M. O., Ault, J. S., Williams, I. D., Smith, S. G., and DiNardo, G. T. (2015). Length-based assessment of coral reef fish populations in the main and northwestern Hawaiian Islands. *PLoS One* 10:e0133960. doi: 10.1371/journal. pone.0133960
- Ni, Y., Wang, Y., Jiang, M., and Chen, Y. (1999). Biological characteristics of *Coilia mystus* in the Changjiang estuary. J. Fish. Sci. China 6, 69–71.
- Pauly, D. (1998). Beyond our original horizons: the tropicalization of Beverton and Holt. *Rev. Fish Biol. Fish.* 8, 307–334.
- Pauly, D., Ingles, J., and Neal, R. (1984). "Application to shrimp stocks of objective methods for the estimation of growth, mortality and recruitmentrelated parameters from length-frequency data (ELEFAN I and II)," in *Penaeid Shrimp, Their Biology and Management*, eds J. Gulland, and B. Rothschild, (Great Britain: New Books), 220–234.
- Qiu, S. (1984). "Engraulidae," in Fishes of Fujian Province Editorial Subcommittee, The fishes of Fujian Province (Part I), Ed. X. L. Chu, (China: Fujian Science and Technology Press), 140–157.
- Quinn, T. J., and Deriso, R. B. (1999). *Quantitative Fish Dynamics*. New York, NY: Oxford University Press.
- Rudd, M. B., and Thorson, J. T. (2018). Accounting for variable recruitment and fishing mortality in length-based stock assessments for data-limited fisheries. *Can. J. Fish. Aquat. Sci.* 75, 1019–1035. doi: 10.1139/cjfas-2017-0143
- Sparre, P., and Venema, S. C. (1998). Introduction to Tropical Fish Stock Assessment. Part 1: Manual. FAO Fisheries Technical Paper No. 306.1, Rev. 2. Rome: FAO.
- Vidthayanon, C. (2012). Coilia grayii. The IUCN Red List of Threatened Species 2012: e.T166216A1120822. doi: 10.2305/IUCN.UK.2012-1.RLTS. T166216A1120822.en
- Wang, J., Zhang, Y., Huang, L., Li, J., and Xie, Y. (2011). Fishery biology of main economic fishes in Fujian coastal waters. J. Jimei Univ. 16, 161–166. doi: 10.19715/j.jmuzr.2011.03.001
- Xu, Z., and Sun, Y. (2013). Comparison of shrimp density between the Minjiang estuary and Xinhua bay during spring and summer. *Acta Ecol. Sin.* 33, 7157– 7165. doi: 10.5846/stxb201207261060
- Zhang, L. (2020). Fishery Nekton Resource and Community Diversity in Min River Estuary and its Adjacent Waters, Fujian Province, China. MSc Dissertation, Xiamen University, Xiamen, China.
- Zhu, J., Maunder, M. N., Aires-da-Silva, A. M., and Chen, Y. (2016). Estimation of growth within stock synthesis models: management implications when using length-composition data. *Fish. Res.* 180, 87–91. doi: 10.1016/j.fishres.2015.09. 019

Conflict of Interest: The authors declare that the research was conducted in the absence of any commercial or financial relationships that could be construed as a potential conflict of interest.

Frontiers Media SA remains neutral with regard to jurisdictional claims in published maps and institutional affiliations.

Copyright © 2020 Zhang, Ren, Liu, Xu, Kang and Jiang. This is an open-access article distributed under the terms of the Creative Commons Attribution License (CC BY). The use, distribution or reproduction in other forums is permitted, provided the original author(s) and the copyright owner(s) are credited and that the original publication in this journal is cited, in accordance with accepted academic practice. No use, distribution or reproduction is permitted which does not comply with these terms.