Check for updates

OPEN ACCESS

EDITED BY Ezio Portis, University of Turin, Italy

REVIEWED BY

Guillaume Chomicki, Durham University, United Kingdom Xavier Aubriot, UMR8079 Ecologie, Systématique et Evolution (ESE), France

*CORRESPONDENCE

Edeline Gagnon, ⊠ edeline.gagnon@uoguelph.ca

RECEIVED 31 May 2023 ACCEPTED 18 September 2023 PUBLISHED 10 October 2023

CITATION

Gagnon E, Baldaszti L, Moonlight P, Knapp S, Lehmann CER and Särkinen T (2023), Functional and ecological diversification of underground organs in *Solanum*. *Front. Genet.* 14:1231413. doi: 10.3389/fgene.2023.1231413

COPYRIGHT

© 2023 Gagnon, Baldaszti, Moonlight, Knapp, Lehmann and Särkinen. This is an open-access article distributed under the terms of the Creative Commons Attribution License (CC BY). The use, distribution or reproduction in other forums is permitted, provided the original author(s) and the copyright owner(s) are credited and that the original publication in this journal is cited, in accordance with accepted academic practice. No use, distribution or reproduction is permitted which does not comply with these terms.

Functional and ecological diversification of underground organs in *Solanum*

Edeline Gagnon^{1.2,3}*, Ludwig Baldaszti^{2,4}, Peter Moonlight⁵, Sandra Knapp⁶, Caroline E. R. Lehmann^{2,4} and Tiina Särkinen²

¹Department of Integrative Biology, University of Guelph, Guelph, ON, Canada, ²Tropical Diversity Section, Royal Botanic Garden Edinburgh, Edinburgh, United Kingdom, ³Chair of Phytopathology, TUM School of Life Sciences, Technical University of Munich, Freising, Germany, ⁴School of GeoSciences, University of Edinburgh, Edinburgh, United Kingdom, ⁵Botany, School of Natural Sciences, Trinity College Dublin, Dublin, Ireland, ⁶Natural History Museum, London, United Kingdom

The evolution of geophytes in response to different environmental stressors is poorly understood largely due to the great morphological variation in underground plant organs, which includes species with rhizomatous structures or underground storage organs (USOs). Here we compare the evolution and ecological niche patterns of different geophytic organs in Solanum L., classified based on a functional definition and using a clade-based approach with an expertverified specimen occurrence dataset. Results from PERMANOVA and Phylogenetic ANOVAs indicate that geophytic species occupy drier areas, with rhizomatous species found in the hottest areas whereas species with USOs are restricted to cooler areas in the montane tropics. In addition, rhizomatous species appear to be adapted to fire-driven disturbance, in contrast to species with USOs that appear to be adapted to prolonged climatic disturbance such as unfavorable growing conditions due to drought and cold. We also show that the evolution of rhizome-like structures leads to changes in the relationship between range size and niche breadth. Ancestral state reconstruction shows that in Solanum rhizomatous species are evolutionarily more labile compared to species with USOs. Our results suggest that underground organs enable plants to shift their niches towards distinct extreme environmental conditions and have different evolutionary constraints.

KEYWORDS

rhizomes, tubers, root sprouters, geophytes, range size, niche breadth, niche shifts

1 Introduction

Roots and underground storage organs are central to the ability of a plant to tolerate stress and disturbance and persist and compete across a diversity of environments (Bond and Midgley, 2001; Linder et al., 2018; Archibald et al., 2019; Ottaviani et al., 2020). Evolution of plant lineages to different environments have thus far shown the importance of aboveground traits such as growth form, leaf traits, photosynthetic pathway, and hydraulics (Edwards and Smith, 2010; Pittermann et al., 2012; Schmerler et al., 2012; Ogburn and Edwards, 2015; Zanne et al., 2015; 2018; Gagnon et al., 2019), but we still have a poor understanding of belowground traits, and how they relate to aboveground plant traits and ecosystem function (Weigelt et al., 2021). While assessing belowground organs is daunting (Klimešová et al., 2019; Tribble et al., 2021b; Freschet et al., 2021), it is needed for a holistic understanding of plant evolution and adaptation to diverse environments.

The placement of re-sprouting organs (i.e., buds) belowground in plants known as geophytes (Raunkiaer, 1934) is a major plant architectural trait related to the development of underground organs. The placement of buds belowground enables geophytic plants to survive and prosper in harsh environments (Ott et al., 2019), resprouting post-dormancy enabling avoidance of temperature and rainfall seasonality extremes (e.g., drought and heat stress, frost), as well as disturbances related to fire and grazing (e.g., geoxyles in African savannas; Maurin et al., 2014; Meller et al., 2022). Previous studies have noted belowground bud banks in environments with frequent disturbance (Fidelis et al., 2014; Pausas et al., 2018) and also in arid climates (Rundel, 1996; Parsons and Hopper, 2003; Proches et al., 2006; Sosa and Loera, 2017). Geophytic plants are also common in temperate climates in both woodlands (Whigham, 2004) and grasslands (Herben and Klimešová, 2020), as well as in montane environments and arctic

regions (Klimešová et al., 2011; Klimešová et al., 2012). Beyond belowground bud placement there is wide variation in the morphology of underground organs in geophytic plants. Some geophyte species produce underground lateral stems termed rhizomes, that enable clonal reproduction and lateral spread enabling underground dominance in competitive environments, such as tropical grasslands (Klimešová et al., 2018; Ottaviani et al., 2020). This ability can also enable them to escape from repeated fire and herbivory (Klimešová et al., 2021; Meller et al., 2022). Species with adventitious buds on roots are functionally similar to rhizomatous species as they enable rapid resprouting from underground stems (Ott et al., 2019). The competitive advantage of rhizomes is apparent in the list of world's most invasive plant species of which many are rhizomatous (e.g., see Japanese knotweed (Reynoutria japonica Houtt.), Kahili ginger (Hedychium gardnerianum Sheph. ex Ker Gawl.), and cogongrass (Imperata cylindrica (L.) Raeusch.); https://web.archive.org/web/ 20160304230622/http://www.iucngisd.org:80/gisd/100_worst.php). In addition, the ability to disperse laterally underground can allow plants to compensate for lower nutrient availability by increasing their spatial extent (February et al., 2019). Soil properties could also play a considerable influence on the capacity of plants for lateral dispersal, with the expectation that less compact soils, with higher contents of sand and low clay content likely facilitate spread of underground stems and roots (Herben and Klimešová, 2020; Meller et al., 2022). This increased competitiveness and ability to spread and increased competitiveness could potentially result in rhizomatous species having wider geographic ranges than nonrhizomatous species. On the other hand, investing in belowground organs could also come at a cost of fecundity and sexual reproduction (Eckert, 2002; Vallejo-Marín et al., 2010); while it could help species to persist in the environment, would not necessarily lead to substantial increases in range size.

A second functional group within geophytes are species with underground storage organs (USOs) storing resources such as water and/or non-structural carbohydrates in specialized organs such as tubers (derived from stems or roots), corms (derived from stems), bulbs (derived from leaves), or swollen hypocotyls (derived from the stem region below the first cotyledon but above the radicle or root; Tribble et al., 2021b.) USOs have been suggested to be more common in environments where plant growth is limited by nutrient and moisture availability such as areas with dry and poor soils in the tropics (Jónsdóttir and Watson, 1997; van Groenendael et al., 1997; Prescott et al., 2020). Other examples of environments requiring survival and persistence through drought and cold stress can also be found in temperate environments with marked climatic seasonality and reduced growing seasons, resulting in strategies maximizing photosynthetic and reproductive opportunities (Howard and Cellinese, 2020; Prescott et al., 2020). Seasonal resource storage is a demanding of plant resources, and hence is expected to be more common in environments with strong seasonality but little disturbance, providing sufficient time to build and maintain USOs (Bellingham and Sparrow, 2000).

Only a handful of studies have tested the links between geophytes, seasonality and disturbance in an evolutionary context (e.g., Parsons and Hopper, 2003; Proches et al., 2006; Cuéllar-Martínez and Sosa, 2016; Sosa and Loera, 2017). One study has found clear evidence for the repeated independent evolution of geophytic growth forms as an adaptation to fire in tree relatives across the savanna biome in Africa (Maurin et al., 2014). However, another study testing for niche shifts in Liliales found no differences in the climatic optima of geophytic versus non-geophytic species (Tribble et al., 2022). Using a phylogenetic comparative approach, Howard et al. (2019) examined whether abiotic climatic stressors, such as temperature and precipitation, were correlated to the evolution of different underground organs, including rhizomes, bulbs, corms, and tubers across all monocots, and found that geophytes tended to occur in environments with stronger temperature seasonality than non-geophytes. They study however did not detect ecological differences among different groups of underground storage organs, potentially due to functionally diverse underground organs coded across tens of families clustering non-homologous structures into single categories (Howard et al., 2019; Howard et al., 2020). Lineage-specific studies have avoided problems with homology as it is easier to classify organs into functionally homologous groups, allowing characterization of climatic drivers related to the evolution of geophytic species in a more realistic way (Evans et al., 2014; Sosa et al., 2016).

Here, we test whether the evolution of underground organs has enabled plants to adapt to specific environments in the large, globally distributed genus Solanum L. Specifically, we ask whether geophytic plants occupy similar ecological niches to non-geophytes, and whether species with distinct functional types of underground organs (rhizomatous species and USOs) show significant differences in their environmental niches, following the hypothesis that rhizomatous plants would be expected to show higher diversity in highly productive tropical environments with frequent disturbance. In contrast, species with USO are expected to be more common in environments with prolonged climatic disturbance relating to drought and temperature stresses which force plants to dormancy. In addition, we test whether geophytic organs alter the relationship between geographic range and environmental niche breadth as would be expected if these organs have distinct ecological functions related to dispersal, competition, and vegetative reproduction. Our results demonstrate environmental divergence of the two underground organ types in Solanum, with rhizomes and USOs each found to occupy distinct disturbance and temperature regimes. This shows that that geophytic organs that represent different strategies for



FIGURE 1

Examples of underground organs observed across different clades of *Solanum*. (A) *S. echegarayi* Hieron. (Morelloid clade; photo by S. Knapp); (B) *S. reductum* C. V. Morton (Geminata clade; photo by S. Knapp) (C) *S. cowiei* Martine (Eastern Hemisphere Spiny clade; photo by C. Martine); (D) *S. boliviense* Dunal (Petota clade; photo by S. Knapp); (E) *S. hieronymi* Kuntze (Carolinense clade; photo by S. Knapp); (F) *S. montanum* L. (Regmandra clade; photo taken at the Lomas de Amancaes, Peru, by S. Knapp).

persistence and competitiveness are successful in different environments. and these differences can be detected at macroecological scale using lineage-specific studies.

2 Materials and methods

2.1 Study system and underground organ definitions

Solanum is an economically important plant genus that includes the cultivated potato (*S. tuberosum* L.). It has served as the modelsystem for understanding the genetic basis of tuberization in plants, but the genus includes distinct types of underground organs that can be broadly classified into two functional groups: rhizomatous species that focus on lateral spread, and species with USOs focused on starch/water storage. In *Solanum*, USOs are organs that are conspicuously specialized for storing complex carbohydrates and/ or water, and include stem tubers in the wild potatoes in *Solanum* section *Petota* (Spooner et al., 2016; Spooner et al., 2019; Figure 1D), root tubers in the Asterophorum (Gouvêa and Stehmann, 2019) and Carolinense clades (Wahlert et al., 2015; Figure 1E), and swollen hypocotyls in the Regmandra clade (Bennett, 2008; Figure 1F). The principal function of these USOs is the storage of different sugars, nutrients and water needed by the plant to undergo dormancy and/ or to allow the plant to recover from disturbance.

Rhizomatous species in Solanum, in contrast, have belowground stems that enable lateral spread, from which both above ground stems and roots arise (Serebrjakov and Serebrjakova 1965; CLO-PLA database trait definition (Klimešová et al., 2017); Figures 1A, B). Our definition of "rhizomatous" also includes species known as "root sprouters" or "root suckers"; the latter have horizontal roots with adventitious buds from which a whole plant is able to resprout (Miyazaki and Ito, 2004; Pattison et al., 2019), and which are sometimes also referred to as species with "gemmiferous roots" or with "endogenous buds" (Wahlert et al., 2015; Figure 1C). Distinguishing between species that have true rhizomes and those that are root sprouters is particularly difficult from the literature as these structures are generally not clearly or adequately described (plants are sometimes merely referred to as "clonal"), and difficult to observe on herbarium specimens. In both cases, however, these underground horizontal structures in Solanum facilitate lateral and clonal dispersal, as well as enabling plants to resprout from disturbance events.

A list of all 1,232 currently accepted species for the genus *Solanum* was obtained from the expertly curated database Solanaceae Source (SolanaceaeSource.org, November 2020). Trait data were derived from species descriptions in taxonomic monographs and from herbarium specimens. All species were categorized as either non-geophytic (931 species, 75% of the total), rhizomatous (180 species, 15% total), or with USOs (121 species, 10% of the total; Supplementary Table S1; Supplementary Datasheet S1). A total of 301 *Solanum* species (24% of the total) were found to be geophytic.

In Solanum some species possess both underground storage organs and rhizomatous structures. This includes some species of the Carolinense clade, root sprouters that sometimes also possess root tubers (Wahlert et al., 2015). Nearly all members of the Petota clade have underground rhizomes, which are frequently referred to as "stolons," a term which in the functional root trait literature usually refers to above-ground lateral stems (Klimešová et al., 2019) but which has been applied to underground rhizomes connecting tubers in the past (Bell and Tomlinson, 1980). Rhizomes in tuberous Solanum species show considerable variation in length, varying from moniliform with tubers formed in a string along a short rhizome to species with >1 m long rhizomes with few large tubers at the end (Spooner et al., 2004). Here, we treat all these tuberous Solanum species with rhizomes under the category of USOs and consider them distinct from rhizomatous species because the latter do not store large amounts of carbohydrates or water. Some species considered rhizomatous have been shown to have carbohydrate reserves, such as the "tuberized" rhizomes with thickened cortical walls found in S. elaeagnifolium and its relatives (Knapp et al., 2017), but they represent a very different system of carbohydrate storage compared to the localized and concentrated starch storage found in USOs such as the stem tubers of potatoes. The categories we use here for USOs and rhizomes may differ from how these terms may be applied in other groups (e.g., Chomicki, 2013) but allow us to explore our questions in Solanum.

To account for the phylogenetic relatedness between the study species, we used a recently published species-level phylogeny that included 742 *Solanum* species (60% of those currently accepted; (Gagnon et al., 2022). Cultivated species (n = 19) where wild populations are not known or clearly labelled as cultivated were excluded because their distributions

reflect anthropogenic commensalism rather than evolutionary patterns related to environment (*S. tuberosum*, *S. lycopersicum*, *S. melongena*, *S. muricatum*, *S. aethiopicum*, *S. macrocarpon*, *S. lasiocarpum*, *S. betaceum*, *S. sessiliflorum*, *S. quitoense*, *S. scabrum*, *S. aviculare*, *S. crispum*, *S. laciniatum*, *S. laxum*, *S. pseudocapsicum*, *S. seaforthianum*, *S. wendlandii*, *S. mammosum*). Species used by humans, but which are also known to occur in the wild and where wild populations can clearly be distinguished were included (e.g., *S. torvum*), but we took care to exclude all cultivated records.

2.2 Occurrence data

We downloaded taxonomically verified occurrence data for all input species from specimen records in SolanaceaeSource (accessed 21st of April 2021; 115,496 occurrence records) and the Australian Virtual Herbarium (29,305 occurrence points; 5th June 2019, https://doi.org/10.26197/5cf786115b9ef). Occurrence data were cleaned using several steps implemented in R (v. 4.1.0 (R Core Team, 2021), to remove specimens 1) unidentified to species, or that were considered as ornamental or crop species (see section Phylogeny below); 2) indicated as cultivated in their label data; 3) lacking latitude/longitude data; 4) with erroneous coordinates (seconds greater than 59 in value); 5) in the sea or large bodies of water; 6) with imprecise coordinates (seconds missing for both latitude and longitude); 7) where coordinates did not match with the country given in label data. In addition, the R package "CoordinateCleaner" (Zizka et al., 2019) was used to remove duplicate specimens, specimens with equal lat/long coordinates, specimens with coordinates corresponding to zero latitude or longitude, as well as specimens that fall within 1 km of a list of c. 10,000 biodiversity institutions. Maps were also generated and visualized to ensure that distributions corresponded to known distributions described in the taxonomic literature, removing aberrant points. This resulted in a dataset with 80,525 occurrence records for 1,169 species (94.8% of all Solanum species); 217 out of 224 geophytes were kept in this dataset (98%, see Supplementary Table S1). Average and median number of occurrence records for each geophytic category is summarized in Supplementary Table S1, and 77% of all the retained species in Solanum had >5 occurrence records. Spatial filtering was done for all species with >5 records to reduce collection bias and outlier effects in the dataset, where we ensured that there was at least 10 km distance in between occurrence records within the same species.

2.3 Environmental data

We selected eight environmental variables with a strong impact on the global distribution of geophytic plants with focus on heat, frost, temperature seasonality, precipitation seasonality, drought, fire, soil sand content, and topography (Prentice et al., 1992). Heat was represented by maximum temperatures of warmest month (bio5), minimum temperatures of coldest month as a proxy for cold stress (bio6), temperature seasonality by temperature annual range (bio7), precipitation seasonality by coefficient of variation (bio15), and drought by the annual Moisture Index (MI; the ratio of annual precipitation to annual potential evapotranspiration). All temperature and precipitation variables were derived from CHELSA climate data at a 30 arcsec spatial resolution (c. 1 km). MI was calculated using the Priestly-Taylor formulation provided by the SPLASH algorithm of (Davis et al., 2017), because it has been shown to perform substantially better in reproducing eddy-flux measurements of actual evapotranspiration under unstressed conditions compared to Penman-Monteith formula (Maes et al., 2018). MI values lower than one indicate there is less precipitation than evapotranspiration, resulting in drought stress for plants thereby providing more information than values solely based on precipitation.

Fire was included as an environmental variable by using the 95th quantile of fire size (q95size), based on a global map calculated by Archibald et al. (2013), at a 0.5° spatial resolution (~55 km). Fire size is one of the five key characteristics of fire regimes. Inherent challenges of calculating environmental variables related to fires that occurred more than 50 years ago resulted in a large amount of missing data in the q95size layer, so we used custom R scripts to attribute the value of the closest cell if the occurrence point was less than 55 km away from a neighboring cell. Variation in soil density was included by including the proportion of sand particles (>0.05 mm) in the fine earth fraction at a depth of between 0-5 cm from SoilGrids 2.0, at 30 arcsec resolution (Poggio et al., 2021). Soils with higher sand content are hypothesized to allow easier growth and expansion underground for rhizomes (Herben and Klimešová, 2020). Finally, topographic complexity was measured using the vector ruggedness metric (VRM) at 30 arcsec resolution (Amatulli et al., 2018), to test whether USOs and rhizomatous species show differential responses to complex mountainous terrain, where rhizomes would be expected to dominate in flatter terrains with looser soils where underground lateral expansion might be easier. VRM varies from 0 for flat surfaces, to 1 for the most rugged regions (Amatulli et al., 2018).

For the ecological analyses, we only retained occurrence records for which values of all environmental layers were available, resulting in a final dataset with 47,083 records, representing 1,151 species of *Solanum* (Supplementary Table S1). This dataset was used in the PCA, PERMANOVA, Phylogenetic ANOVAs, and for the calculation of niche breadth.

2.4 Environmental analyses

2.4.1 PCA with kernel density estimates

We carried out principal component analysis (PCA) using the "factoextra" package using the cleaned occurrence records of *Solanum* (Kassambara and Mundt, 2020). A circle of contribution was used to examine correlation amongst variables, and arrows were colored according to their contributions (in percentage) to all the principal components of the environmental space. All environmental variables had relatively low levels of correlation (0.05–0.70; Supplementary Table S2). We also used the "corrplot" package (Wei and Simko, 2021) to visualize the quality of representation values of all variables for the principal components. Occurrence records of each underground organ category were visualized as kernel density estimates in this PCA space using the methods and scripts as described in (Díaz et al.,

2016). Three variables were log-transformed prior to analysis (Supplementary Figure S1).

2.4.2 PERMANOVA

Permutation multivariate analyses of variance (PERMANOVA) were run to test for significant differences in the environmental space between the two geophyte categories and non-geophytes, with a null hypothesis that the centroids and dispersion of the groups were equivalent. We conducted *post hoc* pairwise comparison tests to identify which categories differed significantly from each other. The mean value of each environmental variable was calculated for all 1,151 species, followed by a calculation of a Bray-Curtis distance matrix. We used the function "Adonis2" in the package "vegan" (Oksanen et al., 2022), with 1,000 permutations for the PERMANOVA test. The R^2 value was used to determine the proportion of the variation that could be explained by the independent variable.

2.4.3 Phylogenetic ANOVA

Phylogenetic ANOVA tests were carried out to identify significant differences between non-geophytes and geophytes along each of the environmental variables. We corrected for non-independence of species using a matrix of expected variance and covariance of residuals based on our phylogenetic tree and the Brownian motion model of evolution, using the function vcv.phylo of the package "ape" (Paradis and Schliep, 2019). Because results from the ancestral state reconstruction analysis suggested a significant clade aggregation of underground organs, we performed the phylogenetic ANOVA by randomizing residuals in a permutation procedure (RRPP) (Adams and Collyer, 2018), using the function lm.rrpp, in the R packages "geomorph" and "RRPP" (Collyer and Adams, 2018; Baken et al., 2021). No difference in the means of environmental variables between groups when accounting for phylogenetic relationships is our null hypothesis. A pairwise comparison test was performed to determine which categories differ significantly from each other. We calculated the mean of each environmental variable for each of the 702 species present in both the environmental dataset and phylogeny (Supplementary Table S1). The test was also carried out on all the eight environmental variables together. We used the same dataset to carry out a PCA and phylogenetic ANOVA test on the first three PCA axes.

2.5 Range size and niche breadth

We calculated range sizes using the package "ConR" (Dauby et al., 2017) with alpha hull values ($\alpha = 2$) for spatially non-filtered occurrence data based on Baldaszti (2021). Range sizes could not be calculated for 116 species that had fewer than 2 occurrence records; these were removed from all analyses. Our final dataset for range size and niche breadth included 1,062 species of *Solanum* with 782 non-geophytic and 280 geophytic species (Supplementary Table S1). Niche breadth was calculated using spatially filtered dataset as the sum of the scaled difference of the maximum and minimum value of all eight environmental variables. For species with >10 occurrence records, a subsampling process was introduced to reduce the impact of climatic outliers following Baldaszti (2021).

Prior to analyses, both range size and niche breadth were logtransformed to meet assumptions of normality required for *post hoc* analyses. To determine whether mean range sizes and niche breadth were significantly different among the three groups (e.g., nongeophytes, species with USOs, and rhizomatous species), we carried out a non-parametric Kruskal–Wallis test using the package "rstatix" (Kassambara, 2021). In addition, *post hoc* pairwise comparisons between the three groups were carried out to determine which pairs were significantly different from one another, using the Dunn test with Bonferroni adjustment.

We examined the correlation between climatic niche breadth (within the individual climatic variables and overall) and range size using a linear model with log-transformed values for both range size and niche breadth. The "smart" package (Warton et al., 2012) was used to determine whether the relationship between range size and niche breadth across the three growth form groups (USOs, rhizomes and non-geophytes) were similar. Statistical tests from the "Standardized Major Axis Tests and Routines" (SMATR) allowed us to determine whether there were any significant differences in the slope, as well as shifts in elevation or along the *x*-axis in the linear models calculated for each growth form separately. We also used robust T and adjusted *p*-values for multiple comparison tests. We calculated 95% confidence intervals for each slope by carrying out 1,000 bootstrap replicates using a custom R script.

2.6 Evolutionary analysis

Ancestral trait reconstruction analysis was run using stochastic character mapping (SIMMAP) to examine the evolutionary lability of the underground organs across the phylogeny of *Solanum* using the "phytools" package (Revell, 2012). We treated underground organ trait data as unordered and equally weighted for all three categories. A likelihood ratio test with the Akaike Information Criterion was used to identify the best fitting transition rate model: equal transition rate among characters states (ER), all rates different model (ARD), and symmetrical rate model (SYM). Based on the likelihood ratio test and the AICc criterion, we found the ARD model had the best fit. A total of 200 simulations were run to obtain a posterior probability distribution of ancestral states across the phylogeny with 702 tips kept for which environmental data were available.

3 Results

3.1 Environmental niche of geophytes

3.1.1 Geographical and ecological patterns of geophyte diversity

Mapping the species richness of geophytes in *Solanum* reveals distinct geographic distribution patterns between geophytes and non-geophytes as well as between two geophytic groups (Figures 2A–C). Rhizomatous species display an amphitropical distribution with greatest diversity in Australia (Figure 2B). In contrast, species with USOs are restricted to South and Central America, with species richness concentrated in high-elevation habitats (Figure 2C). Differences between the geophytes are also clearly visible in environmental

space, where the first three axes of the PCA explained 70% of the variation in the data (Figure 2; Supplementary Figure S2). The first PC axis (33.9%) was most strongly correlated with seasonality of temperature (bio7), as well as drought (log(MI)) and sand, and the second PC axis (20.3%) was most strongly correlated with maximum temperature (bio5), minimum temperature (bio6), and topographic heterogeneity (log(VRM); Figure 2D). The third axis, which explained 15.8% of the variation of the data, was strongly correlated with precipitation seasonality (bio15) and fire size (log(q95size); Figure 2D; Supplementary Figure S2).

We observed differences in the occupancy of the 50% kernel density estimate of non-geophytic, rhizomatous, and USO species in ecological space, with non-geophytic growth forms occurring predominantly in environments with less precipitation and temperature seasonality, as well as less drought and with higher minimum temperatures (Figures 2E–H). In contrast, the 50% kernel density estimate of rhizomatous species was in environments with higher values of temperature and precipitation seasonality (bio7 and bio15), low values of MI (more drought) and high values of absolute maximum temperature (bio5) (Figures 2E–H). Rhizomatous species also occurred in environments with larger fire sizes and in soils with higher sand content (Figures 2E–H). The 50% kernel density estimate of USO species was in environments that have lower absolute minimum temperatures (bio6) (Figures 2E–H).

3.1.2 PERMANOVA

The PERMANOVA analysis on all three groups led to a rejection of the null hypothesis (R^2 : 0.11, Table 1), as did the three *post hoc* pairwise comparisons (Table 1), indicating significant differences in the environmental space between the two geophyte categories and non-geophytes, where the centroids and dispersion of the groups were not equivalent. The differences were most significant between rhizomatous and USO species, as evidenced by the highest R^2 value (R^2 0.28, Table 1).

3.1.3 Phylogenetic ANOVA

Phylogenetic ANOVAS revealed significant differences in mean averages between the groups when testing on the first three PCA axes, with rhizomes being significantly different from non-geophytic and USO species (Table 2). In addition, phylogenetic ANOVAS conducted along each of the eight environmental variables were significant (Table 2). Subsequent pairwise comparison tests showed significant differences between all three groups for bio5 and bio7, related to maximum annual temperature and temperature seasonality, whereas geophytes where significantly different from non-geophytes for variables related to drought (log(MI)) and minimum temperature (bio6; Table 2). Rhizomatous species differed significantly from USO and non-geophytic species for the variables related to fire (log(q95size)), soil (sand) and topographic heterogeneity (log(VRM); Table 2). Finally, USOs differed significantly from rhizomatous and non-geophytic species for precipitation seasonality (bio15) and topographic heterogeneity (log(VRM); Table 2).

3.2 Range size and niche breadth

Significant differences between the means of range sizes were detected with the Kruskal-Wallis test, with rhizomatous species

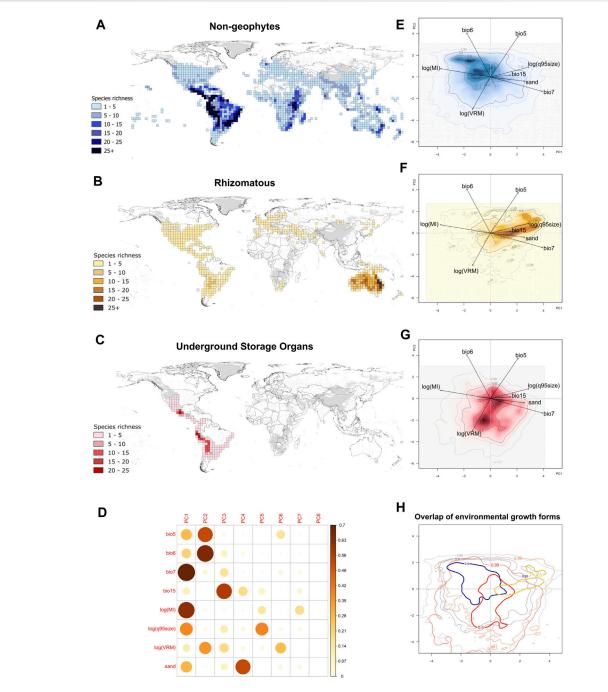


FIGURE 2

Distribution of geophytic and non-geophytic *Solanum* species in geographical and ecological space. (A) Map of species richness of non-geophytic species; (B) Map of species richness of rhizomatous species; (C) Map of species richness of species with USOs; (D) correlation matrix of cos² variables to each environmental axis; (E) PCA kernel density estimate of non-geophytic species; (F) PCA kernel density estimate of rhizomatous species; (G) PCA kernel density of species with USOs; (H) overlap of the kernel density estimates from all three growth forms in PCA space, with the 50th quantile line illustrated in bold. Species richness maps were generated using the occurrence record dataset used to generate the PCA kernel densities (47,083 occurrence records). Kernel density estimates have color gradients highlighting the regions of highest and lowest growth form occurrence probability. In addition, contour lines correspond to the 0.5, 0.95, and 0.99 quantiles of the respective probability distribution were added. Definition of environmental variables: bio5, maximum temperature of the warmest month; bio6, minimum temperature of the coldest month; bio7, temperature seasonality; io15, precipitation seasonality; log of moisture index, representing drought; log(q95size), log of 95th quantile for fire size; log(VRM), log of vector ruggedness metric, for topographic heterogeneity; sand, proportion of sand particles (>0.05 mm) in the fine earth fraction at a depth of between 0–5 cm.

having larger range sizes than all other species (Table 1; Supplementary Figure S3). While the SMATr analysis was not significant for the shift test, it did identify significant differences in the slope and in the elevation of the linear models of the three groups, with rhizomatous species having a slightly stronger correlation between range size and niche breadth than non-

PERMANOVA comparison		
Comparison	<i>p</i> -value	R ²
All growth forms	0.001*	0.19
NG vs. RH	0.001*	0.16
NG vs. USO	0.001*	0.07
RH vs. USO	0.001*	0.28

TABLE 1 Results from the PERMANOVA tests, the SMATR tests in slope, elevation and shift, and results from Kruskal–Wallis tests comparing range size and niche breadth across the three different growth forms. *p*-values below 0.05 are highlighted in bold; *p*-values equal or below 0.01 are accompanied by an asterisk.

SMATR tests

			Pairwise comparisons						
			NG vs	. RH	NG vs. USO		RH vs. USO		
Niche breadth ~ log (range sizes)	<i>p</i> -value	Test Stat	<i>p</i> -value	Test Stat	<i>p</i> -value	Test Stat	<i>p</i> -value	Test Stat	
SMATR—slope	0.002*	11.65	0.002*	11.23	0.97	0.09	0.06	5.42	
SMATR—elevation	<0.001*	61.19	<0.001*	52.57	0.18	3.37	<0.001*	50.08	
SMATR—shift	0.66	0.83							

Kruskal–Wallis tests

				Pairwise comparisons: Dunn test						
				NG vs	. RH	NG vs. USO		RH vs. USO		
	<i>p</i> -value	Test stat	Eta ²	P.adj-value	Test stat	P.adj-value	Test stat	P.adj -value	Test stat	
Range size	0.003*	11.4	0.009	0.007*	3.05	1	-0.965	0.011	-2.91	
Log Niche breadth	0.11	4.34	0.002							

NG, non-geophytic species; RH, rhizomatous species; USO, species with underground storage organs.

geophytic and USO species (Figure 4; Table 1). Finally, no significant differences in niche breadth were found between the three groups (Table 1; Supplementary Figure S3).

3.3 Evolutionary lability of growth forms

Ancestral trait reconstruction analyses indicated distinct patterns of underground organ evolution across *Solanum*, with frequent origins of rhizomatous species and only occasional origins of USOs (Figure 5). Rhizomatous species evolved on average 28 times, and reversals back to non-geophytic growth forms were observed on average 26 times (Figure 5). In contrast, USOs evolved on average 5 times across the entire phylogeny of *Solanum*, with no reversals back to a non-geophytic growth form (Figure 5). No transitions between rhizomatous and USO species were observed (Figure 5).

4 Discussion

Our analysis of geophyte evolution within a single, morphologically diverse, species-rich, and globally distributed

genus found different patterns of species richness for nongeophytes and geophytic species (Figure 2). It also showed a strong correlation of different underground organs with climatic, edaphic, and topographic factors in *Solanum*, when accounting for the phylogenetic relationships between species (Figures 2, 3; Table 2). While there are differences in the range size of species with different growth forms, there are not differences in niche breadth (Figure 4; Table 1; Supplementary Figure S3). Finally, we show differences in the evolutionary lability of these traits (Figure 5), which has implications about how easy it is to evolve and adapt to habitats characterized by different types of environmental disturbances.

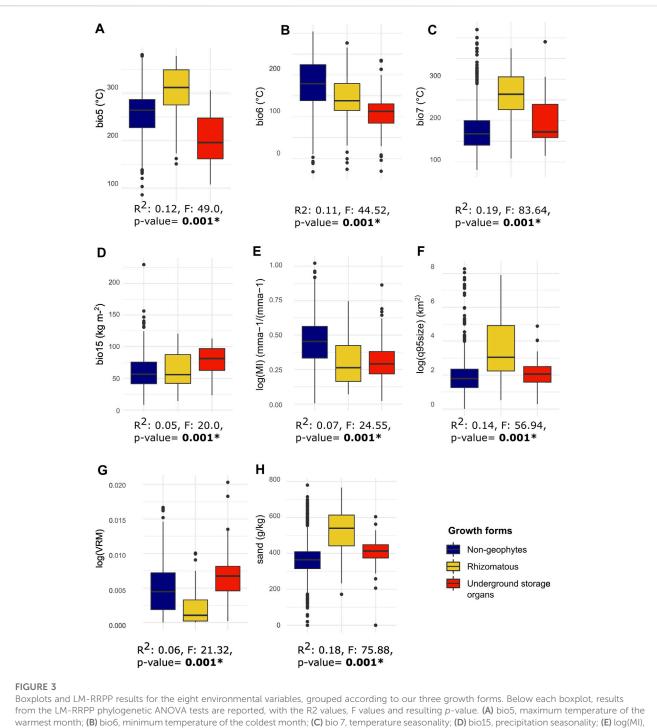
4.1 Divergence of geophytes and non-geophytes

Our results confirm previous findings (Howard et al., 2019) that the evolution of geophytic growth forms is strongly associated with temperature seasonality, but we also find association with drought (Figure 2; Supplementary Figure S2) with significant differences seen between geophytic and non-geophytic species (Tables 1, 2; Figure 2). Geophytic *Solanum* species generally occur in environments that are

Environmental variable	LM-RRPP			Pairwise comparisons										
				NG-RH			NG-USO			RH-USO				
	<i>p</i> -value		R ²	<i>p</i> -value	Z	d	<i>p</i> -value	Z	d	<i>p</i> -value	<i>p</i> -value Z d		Conclusion	
All 8 variables	0.001*	78.80	0.18	0.001*	5.95	211.00	0.509	0.01	13.02	0.001*	5.34	224.02	RH different	
bio5	0.001*	49.01	0.12	0.001*	4.93	40.41	0.001*	3.83	30.98	0.001*	5.81	71.39	All three different	
bio6	0.001*	44.52	0.11	0.001*	3.90	33.26	0.001*	4.79	53.50	0.02	1.93	20.23	RH + USO are different from NG	
bio7	0.001*	83.64	0.19	0.001*	6.13	73.65	0.002*	2.61	22.51	0.001*	3.97	51.14	All three different	
bio15	0.001*	20.03	0.05	0.397	0.35	2.53	0.001*	4.03	18.26	0.001*	3.61	20.79	USO different	
log(MI)	0.001*	24.55	0.07	0.001*	4.16	0.12	0.001*	3.04	0.09	0.297	0.62	0.03	RH + USO are different from NG	
log(q95size)	0.001*	56.94	0.14	0.001*	5.59	1.26	0.618	-0.29	0.07	0.001*	4.39	1.19	RH different	
log(VRM)	0.001*	21.32	0.06	0.001*	4.28	0.002	0.20	0.90	0.0005	0.001*	3.78	0.003	RH different	
sand	0.001*	75.88	0.18	0.001*	5.83	131.58	0.018	1.95	30.70	0.001*	4.39	100.88	RH different	
PC1+PC2+PC3	0.002*	7.86	0.02	0.001*	2.91	1.13	0.892	-1.29	0.14	0.342	0.43	0.99	RH different from NG	
(70.0%)	_													
PC1 (33.9%)	0.001*	9.76	0.03	0.001*	3124	0.81	0.735	-0.66	0.22	0.40	0.38	0.59	RH different from NG	
PC2 (20.3%)	0.844	0.17	0.0005										No differences	
PC3 (15.8%)	0.174	1.67	0.005										No differences	

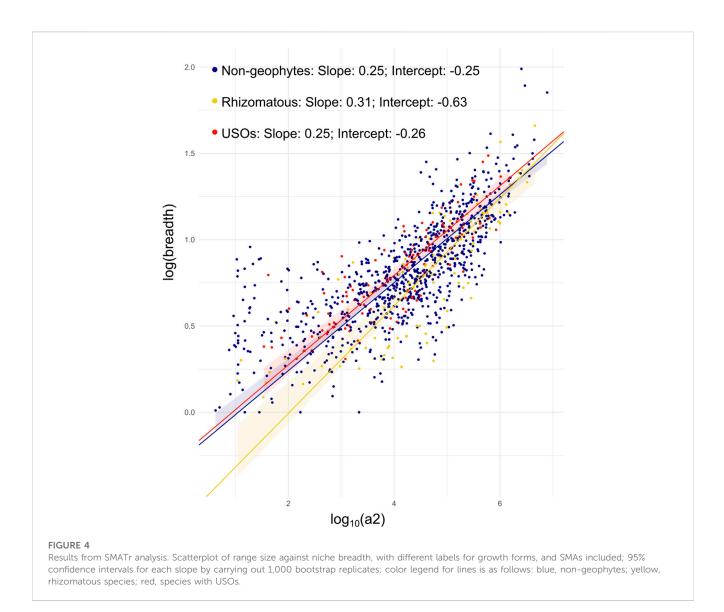
TABLE 2 Results from the phylogenetic ANOVA tests conducted with LM-RRPP, with subsequent pairwise comparisons. p-values below 0.05 are indicated in bold; p-values equal or below 0.01 are indicated with asterisks.

NG, non-geophytic species; RH, rhizomatous species; USO, species with underground storage organs. Definition of environmental variables: bio5, maximum temperature of the warmest month; bio6, minimum temperature of the coldest month; bio7, temperature seasonality; bio15, precipitation seasonality; log(MI), log of moisture index, representing drought; log(q95size), log of 95th quantile for fire size; log(VRM), log of vector ruggedness metric, for topographic heterogeneity; sand, proportion of sand particles (>0.05 mm) in the fine earth fraction at a depth of between 0–5 cm.



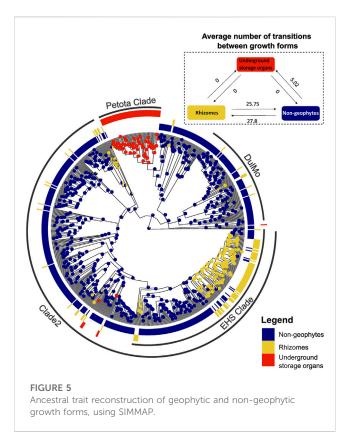
drought, or log of moisture index; (F) log(q95size), log of 95th quantile of fire size; (G) log(VRM), topographic heterogeneity or log of vector ruggedness metric; (H) sand, proportion of sand particles (>0.05 mm) in the fine earth fraction at a depth of between 0–5 cm. Chelsa climate variables are scaled by 0.1.

more prone to drought and seasonal disturbance, as well as with more extreme minimum and maximum annual temperature (Figure 2), in comparison with their non-geophytic congeners (Figures 2E–H). This indicates that geophytic growth forms may act as potential eco-evolutionary enablers for lineages to enter environments dominated by harsh conditions, such as drought and temperature seasonality. One of the most novel and interesting results in our study is the apparently clear environmental differences between the two distinct types of geophytic organs in *Solanum*. Rhizomatous species are strongly associated with environments that experience severe but less seasonal drought and larger fires. Fires are hugely influential in shaping ecosystem assembly and functional diversity (Pausas et al., 2018), with plants adopting various strategies to overcome, survive



and persist different fire regimes, including the ability to resprout from underground bud banks (Pausas et al., 2016). The interplay between drought and fire strongly influences the frequency of resprouting species in the Cape Floristic region, where prolonged drought periods combined with fire favor resprouters (Ojeda, 1998). The presence of both drought and fire may also explain the number of rhizomatous *Solanum* species in Australia (Figure 2). In addition to fire, sandy soils and low topographic complexity are associated with rhizomatous species in *Solanum* (Table 2; Figure 4), likely due to poorly consolidated soils aiding lateral expansion.

In contrast, our results indicate that the evolution of USOs is associated with environments with less severe but more prolonged drought and cold stress (but not frost) and in which fire are not as large or severe. USOs in *Solanum* are mostly found in the large Petota clade and the environmental signal of USOs is hence driven mostly by the strong phylogenetic aggregation in our data. This can be seen in the distribution of species with USOs in American montane regions (Table 2; Figures 2, 4) reflecting species diversity patterns of the Petota clade whose species are concentrated in South America in regions like the Andes, or the Sierra Madre Mountain range in Mexico (Spooner et al., 2004; Spooner et al., 2016; Spooner et al., 2019). The link between USOs and tropical montane regions follows our expectations that USO species have evolved to persist in environments with intermediate levels of disturbance and/or limitations in growth and biomass production. Plant growth in tropical montane regions is not limited by strong seasonal changes in light availability and temperature as it is in high latitude temperate areas, but rather by water availability (including precipitation seasonality, bio15 in Table 2), that can occur due to shifts in elevation or strong rainshadow effects. Further exploration of functional and morphological diversity of USOs in Solanum, especially in smaller clades presenting root tubers and swollen caudices may reveal additional patterns. The swollen caudices found in the Regmandra clade (here defined as USOs) occur in species occurring in dry seasonal environments in the coastal fog-deserts of western coasts of South America (Bennett, 2008), and root tubers are found in members of the Carolinense clade from the Chaco dry woodlands that experience frost (Wahlert et al., 2015). Root tubers in the Asterophorum clade, however, are found in species occurring in damper soil conditions in the Brazilian



Atlantic forests (Gouvêa and Stehmann, 2019) in forest edges prone to disturbance.

Another seldom-explored aspect that might influence the distribution of geophytes is the pressure of herbivory (but see Meller et al., 2022). Placements of buds belowground protects meristems and allows plants to resprout after a herbivory event (Ott et al., 2019) involving, for example, mammalian grazing or insect attack on new shoots. In Solanum, defences against herbivory can be both mechanical (prickles and stellate hairs) and chemical (alkaloids and terpenoids). These may prove deterrents, but mammals are known to graze on prickly solanums (e.g., Pringle et al., 2014) and specialist herbivores are known to overcome chemical defences (e.g., Brown, 1987). Rhizomatous species of Solanum are especially common in the Eastern Hemisphere Spiny (EHS) clade, a group with abundant prickles on leaves and stems (Symon, 1981; Bean, 2004), and studies with the rhizomatous S. carolinense of the Carolinense clade (Nihranz et al., 2019) have demonstrated the importance of belowground organs in storing information about environmental stressors such as herbivory. Induced defenses transmitted through rhizomes affect offshoot growth and herbivore resistance, but are compromised by inbreeding (Nihranz et al., 2019), suggesting complex inter-seasonal patterns of plantanimal interaction in at least this rhizomatous Solanum species. Leaves in many members of the Petota clade that all have USOs contain high levels of steroidal alkaloids that are likely to play a role in plant defence (Spooner et al., 2004; Spooner et al., 2016; Spooner et al., 2019), perhaps through activation of chemical cascades as has been shown in Nicotiana (e.g., Kessler et al., 2010).

4.2 Relationship between range sizes, niche shift and niche expansion

The question remains whether underground organs enable niche shifts or whether they expand niches by enabling species to persist and reproduce across a wider range of environmental conditions. Our results show that rhizomatous species have significantly larger mean range sizes (Table 1) than do either non-geophytes or species possessing USOs as defined here, a pattern similar to monocots (Howard et al., 2019). There is also a stronger relationship between range size and niche breadth in rhizomatous species (Figure 4). The increase in range size is not, however, related to increase in overall niche breadth when compared to species with USOs and non-geophytes (Table 1). This pattern could be explained by the fact that rhizomatous species are better able to disperse laterally by vegetative means leading to larger range sizes, but their ecological niche breath is no wider than that of non-rhizomatous species, suggesting that range size is strongly constrained by ecological niche but less so by dispersal.

Niche shifts in geophytes could be facilitated by expansion of niche breadth through exaptation (Gould and Vrba, 1982; Donoghue, 1989). Escape from recurrent episodes of aboveground disturbances such as fire and herbivory through development of underground buds could allow such species to expand into a different set of environments, with different stressors. Fire resistance is thought to have led to the evolution of geoxyle trees in African savannas and thus allowed them to later persist in and invade more frost-prone environments (Davies et al., 2017; Lamont et al., 2017).

4.3 Does trait lability reflect differences in evolvability?

We show striking differences in evolutionary lability of underground growth forms in *Solanum*. For example, the rhizomatous habit evolved independently more than 27 times across *Solanum* with the 25 of these occurring in the EHS clade where plants are predominantly root-sprouters. The lability is most apparent when seen in contrast to the conserved nature of USOs, which have evolved in only five independent lineages, with no reversals to a non-geophytic growth form (Figure 5). The lability in the rhizomatous habit has been observed before in other studies across monocots (Howard et al., 2019) and in temperate herbs in eastern Europe (Herben and Klimešová, 2020), whereas USOs are often confined to particular lineages (Howard et al., 2019).

The conserved nature of species with USOs suggests that these organs are difficult to evolve, possibly due to complex set of genomic and molecular processes required for the development of storage tissues in underground environments. Anatomical and molecular mechanisms regulating storage root formation in plants have been particularly well-studied in crop species, including in potatoes [reviewed by Chen and Tang (2017)], and have shown that tuber formation is complex. In potatoes, the key genes involved in tuber initiation have been shown to have evolved as a result of expansion and neo-functionalisation of FLOWERING LOCUS T (FT) proteins, also involved in the initiation of flowering (Abelenda et al., 2011; Navarro et al., 2015). The involvement of FT genes in initiation and formation of USOs have also been found in other distantly related geophytes, including in the Nymphaeales, monocot, and eudicot lineages (reviewed by Tribble et al., 2021a).

Comparative transcriptomic studies have also identified other genes that enable USO formation, by allowing the plant to increase storage of water and carbohydrates (e.g., starch biosynthesis, lignin biosynthesis, cell wall modifications; Hearn et al., 2018; Tribble et al., 2021a). In comparison, much less is known about the genetic control of underground rhizomes or the development of adventitious buds on rhizomes. QTL studies in *Sorghum* have shown that rhizomatous phenotypes seem to be controlled by a few genes (Paterson et al., 1995; Yim and Bayer, 1997; Washburn et al., 2013; Hu et al., 2011). There is an increasing interest in the genetic control of rhizomes due to their role in the establishment of perenniality and contributions to weediness in crops (Hu et al., 2011). These factors are also of considerable interest in development of perennial crops from annual progenitors (Kantar et al., 2016; Ciotir et al., 2019; Kong et al., 2022).

Underground structures in *Solanum* are still poorly described relative to aboveground morphology. Plant collectors tend to focus on parts pressable on herbarium sheets, and excavation of tubers or rhizomes is often time-consuming [for an example, see discussion of *S. echegarayi* in Knapp et al. (2023)]. Documentation of underground structures in *Solanum* is expanding with increased field collection and the collaboration between ecologists and botanists in examining plant organs and their functions in the environment. Root tubers in the Asterophorum clade, for example, were only described less than 5 years ago (Gouvêa and Stehmann, 2019), and occur in species that are neither rare nor uncommon. We expect that knowledge of underground structures will evolve as botanists and ecologists better document their occurrence. Our dataset used here is likely to improve with time and collaborative effort.

4.4 Conclusion

We demonstrate that in *Solanum*, geophytes not only occupy environments with strong temperature seasonality and drought but show clear functional and ecological diversification between USO and rhizomatous growth forms. Such studies outside monocots are still surprisingly rare and our work provides a unique insight into how underground growth forms can evolve within a globally distributed clade that inhabits a wide range of habitat types.

More in-depth approaches for characterizing the functional ecology of underground organs in Solanum is a priority, but current available databases on functional root traits contain little data for this genus, despite its global distribution and agronomic importance. For example, only 12 of 1,232 species of Solanum (about 1%) have data available in the Global Root Trait database (GRootT), which seeks to build a largescale, standardized and curated database of key root traits for plants (Guerrero-Ramírez et al., 2021). The available data is principally limited to traits related to resource acquisition, longevity, and root depth, and provide limited information on how these underground organs allow species to spread, compete and persist in the environment. Ultimately, developing a dataset of underground traits combined with aboveground traits will allow integration of datasets across different plant groups (Howard et al., 2019), and achieve better evolutionary explanatory power. Our dataset for Solanum, spanning a wide variety of habitats worldwide, is a significant first step in enabling further phylogenetically relevant macro-ecological and evolutionary studies.

Data availability statement

The original contributions presented in the study are included in the article/Supplementary Material, further inquiries can be directed to the corresponding author.

Author contributions

EG, CL, SK, and TS planned the research, and EG and TS led the research; EG led analyses with contribution from LB and PM; TS and SK contributed data; EG led the writing with significant contributions from all authors. All authors contributed to the article and approved the submitted version.

Funding

This work was supported by a postdoctoral fellowship to EG, from the "Fonds de recherche du Québec en Nature et Technologies" (FQRNT). Herbarium and field visits for collection of occurrence data were in part funded by the US National Science Foundation Planetary Biodiversity Inventory Program ("PBI Solanum: a worldwide treatment", DEB-0316614).

Acknowledgments

We would like to thank Ivan Jiménez for sharing an R script, as well as Jess Rickenback for advice and scripts relating to the PERMANOVA analysis. We also thank Jitka Klimešová for answering a question about classification of different underground organs in *Solanum*, as well as Chris Martine for sending and sharing photos of underground structure of Australian *Solanum* species.

Conflict of interest

The authors declare that the research was conducted in the absence of any commercial or financial relationships that could be construed as a potential conflict of interest.

Publisher's note

All claims expressed in this article are solely those of the authors and do not necessarily represent those of their affiliated organizations, or those of the publisher, the editors and the reviewers. Any product that may be evaluated in this article, or claim that may be made by its manufacturer, is not guaranteed or endorsed by the publisher.

Supplementary material

The Supplementary Material for this article can be found online at: https://www.frontiersin.org/articles/10.3389/fgene.2023.1231413/ full#supplementary-material

References

Abelenda, J. A., Navarro, C., and Prat, S. (2011). From the model to the crop: genes controlling tuber formation in potato. *Curr. Opin. Biotechnol.* 22, 287–292. doi:10.1016/j.copbio.2010.11.013

Adams, D. C., and Collyer, M. L. (2018). Phylogenetic ANOVA: group-clade aggregation, biological challenges, and a refined permutation procedure. *Evolution* 72, 1204–1215. doi:10.1111/evo.13492

Amatulli, G., Domisch, S., Tuanmu, M.-N., Parmentier, B., Ranipeta, A., Malczyk, J., et al. (2018). A suite of global, cross-scale topographic variables for environmental and biodiversity modeling. *Sci. Data* 5, 180040. doi:10.1038/sdata.2018.40

Archibald, S., Hempson, G. P., and Lehmann, C. (2019). A unified framework for plant life-history strategies shaped by fire and herbivory. *New Phytol.* 224, 1490–1503. doi:10.1111/nph.15986

Archibald, S., Lehmann, C. E. R., Gómez-Dans, J. L., and Bradstock, R. A. (2013). Defining pyromes and global syndromes of fire regimes. *Proc. Natl. Acad. Sci. U. S. A.* 110, 6442–6447. doi:10.1073/pnas.1211466110

Baken, E. K., Collyer, M. L., Kaliontzopoulou, A., and Adams, D. C. (2021). Geomorph v4.0 and gmShiny: enhanced analytics and a new graphical interface for a comprehensive morphometric experience. *Methods Ecol. Evol.* 12, 2355–2363. doi:10. 1111/2041-210x.13723

Baldaszti, L. (2021). Where the rare plants are: exploring range size rarity in *Solanum* and *Begonia*. Available at: https://hdl.handle.net/20.500.12594/19884.

Bean, A. R. (2004). The taxonomy and ecology of *Solanum* subg. *Leptostemonum* (Dunal) Bitter (Solanaceae) in Queensland and far north-eastern New South Wales, Australia. *Austrobaileya* 6, 639–816. doi:10.5962/p.299696

Bell, A. D., and Tomlinson, P. B. (1980). Adaptive architecture in rhizomatous plants. Bot. J. Linn. Soc. 80, 125–160. doi:10.1111/j.1095-8339.1980.tb01662.x

Bellingham, P. J., and Sparrow, A. D. (2000). Resprouting as a life history strategy in woody plant communities. *Oikos* 89, 409–416. doi:10.1034/j.1600-0706.2000.890224.x

Bennett, J. R. (2008). Revision of Solanum section Regmandra (Solanaceae). Edinb. J. Bot. 65, 69–112. doi:10.1017/s0960428608004903

Bond, W. J., and Midgley, J. J. (2001). Ecology of sprouting in woody plants: the persistence niche. *Trends Ecol. Evol.* 16, 45–51. doi:10.1016/s0169-5347(00)02033-4

Brown, K. S. (1987). Chemistry at the Solanaceae/Ithomiinae interface. Ann. Mo. Bot. Gard. 74, 359–397. doi:10.2307/2399406

Chen, Z., and Tang, W. (2017). Molecular mechanisms regulating storage root formation in plants. Int. J. Environ. Agr. Res. 3, 93-103.

Ciotir, C., Applequist, W., Crews, T. E., Cristea, N., DeHaan, L. R., Frawley, E., et al. (2019). Building a botanical foundation for perennial agriculture: global inventory of wild, perennial herbaceous fabaceae species. *Plants People Planet* 1, 375–386. doi:10. 1002/ppp3.37

Collyer, M. L., and Adams, D. C. (2018). Rrpp: an r package for fitting linear models to high-dimensional data using residual randomization. *Methods Ecol. Evol.* 9, 1772–1779. doi:10.1111/2041-210x.13029

Cuéllar-Martínez, M., and Sosa, V. (2016). Diversity patterns of monocotiledonous geophytes in Mexico. *Bot. Sci.* 94, 699. doi:10.17129/botsci.763

Dauby, G., Stévart, T., Droissart, V., Cosiaux, A., Deblauwe, V., Simo-Droissart, M., et al. (2017). ConR: an r package to assist large-scale multispecies preliminary conservation assessments using distribution data. *Ecol. Evol.* 7, 11292–11303. doi:10. 1002/ece3.3704

Davis, T. W., Prentice, I. C., Stocker, B. D., Thomas, R. T., Whitley, R. J., Wang, H., et al. (2017). Simple process-led algorithms for simulating habitats (SPLASH v.1.0): robust indices of radiation, evapotranspiration and plant-available moisture. *Geosci. Model. Dev.* 10, 689–708. doi:10.5194/gmd-10-689-2017

Díaz, S., Kattge, J., Cornelissen, J. H. C., Wright, I. J., Lavorel, S., Dray, S., et al. (2016). The global spectrum of plant form and function. *Nature* 529, 167–171. doi:10.1038/ nature16489

Donoghue, M. J. (1989). Phylogenies and the analysis of evolutionary sequences, with examples from seed plants. *Evolution* 43, 1137–1156.

Eckert, C. G. (2002). The loss of sex in clonal plants. Evol. Ecol. 15, 501-520.

Edwards, E. J., and Smith, S. A. (2010). Phylogenetic analyses reveal the shady history of C4 grasses. *Proc. Natl. Acad. Sci. U. S. A.* 107, 2532–2537. doi:10.1073/pnas. 0909672107

Evans, M., Aubriot, X., Hearn, D., Lanciaux, M., Lavergne, S., Cruaud, C., et al. (2014). Insights on the evolution of plant succulence from a remarkable radiation in Madagascar (Euphorbia). *Syst. Biol.* 63, 697–711. doi:10.1093/sysbio/syu035

February, E. C., Coetsee, C., Cook, G. D., Ratnam, J., and Wigley, B. (2019). "Physiological traits of woody species: adaptations to resource availability," in *Savanna woody plants and large herbivores*. Editor P. F. Scogings and M. Sankaran (New York, NY, United States: Wiley), 309–329.

Fidelis, A., Appezzato-da-Glória, B., Pillar, V. D., and Pfadenhauer, J. (2014). Does disturbance affect bud bank size and belowground structures diversity in Brazilian

subtropical grasslands? Flora - Morphol. Distribution, Funct. Ecol. Plants 209, 110–116. doi:10.1016/j.flora.2013.12.003

Freschet, G. T., Pagès, L., Iversen, C. M., Comas, L. H., Rewald, B., Roumet, C., et al. (2021). A starting guide to root ecology: strengthening ecological concepts and standardising root classification, sampling, processing and trait measurements. *New Phytol.* 232, 973–1122. doi:10.1111/nph.17572

Gagnon, E., Hilgenhof, R., Orejuela, A., McDonnell, A., Sablok, G., Aubriot, X., et al. (2022). Phylogenomic discordance suggests polytomies along the backbone of the large genus *Solanum* (Solanaceae). *Amer. J. Bot.* 109 (4), 580–601. doi:10.1002/ajb2.1827

Gagnon, E., Ringelberg, J. J., Bruneau, A., Lewis, G. P., and Hughes, C. E. (2019). Global succulent biome phylogenetic conservatism across the pantropical Caesalpinia group (Leguminosae). *New Phytol.* 222, 1994–2008. doi:10.1111/nph.15633

Gould, S. J., and Vrba, E. S. (1982). Exaptation—a missing term in the science of form. *Paleobiology* 8, 4–15.

Gouvêa, Y., and Stehmann, J. (2019). A revision of the solanum asterophorum species group (subg. Leptostemonum). *Syst. Bot.* 44, 210–232. doi:10.1600/036364419x698047

Guerrero-Ramírez, N. R., Mommer, L., Freschet, G. T., Iversen, C. M., McCormack, M. L., Kattge, J., et al. (2021). Global root traits (GRooT) database. *Glob. Ecol. Biogeogr.* 30, 25–37. doi:10.1111/geb.13179

Hearn, D. J., O'Brien, P., and Poulsen, T. M. (2018). Comparative transcriptomics reveals shared gene expression changes during independent evolutionary origins of stem and hypocotyl/root tubers in *Brassica* (Brassicaceae). *PLoS One* 13, e0197166. doi:10.1371/journal.pone.0197166

Herben, T., and Klimešová, J. (2020). Evolution of clonal growth forms in angiosperms. *New Phytol.* 225, 999–1010. doi:10.1111/nph.16188

Howard, C. C., and Cellinese, N. (2020). Tunicate bulb size variation in monocots explained by temperature and phenology. *Ecol. Evol.* 10, 2299–2309. doi:10.1002/ece3. 5996

Howard, C. C., Folk, R. A., Beaulieu, J. M., and Cellinese, N. (2019). The monocotyledonous underground: global climatic and phylogenetic patterns of geophyte diversity. *Am. J. Bot.* 106, 850–863. doi:10.1002/ajb2.1289

Howard, C. C., Landis, J. B., Beaulieu, J. M., and Cellinese, N. (2020). Geophytism in monocots leads to higher rates of diversification. *New Phytol.* 225, 1023–1032. doi:10. 1111/nph.16155

Hu, F., Wang, D., Zhao, X., Zhang, T., Sun, H., Zhu, L., et al. (2011). Identification of rhizome-specific genes by genome-wide differential expression analysis in *Oryza longistaminata*. *BMC Plant Biol*. 11, 18. doi:10.1186/1471-2229-11-18

Jónsdóttir, I. S., and Watson, M. A. (1997). "Extensive physiological integration: an adaptative trait in resource-poor environments?" in *The ecology and evolution of clonal plants*. Editors H. de Kroon, and J. M. van Groenendael (Leiden, The Netherlands: Backhuys Publishers), 109–136.

Kantar, M. B., Tyl, C. E., Dorn, K. M., Zhang, X., Jungers, J. M., Kaser, J. M., et al. (2016). Perennial grain and oilseed crops. *Annu. Rev. Plant Biol.* 67, 703–729. doi:10. 1146/annurev-arplant-043015-112311

Kassambara, A., and Mundt, F. (2020). Factoextra: extract and visualize the results of multivariate data analyses. Available at: https://CRAN.R-project.org/package=factoextra.

Kassambara, A. (2021). rstatix: pipe-friendly framework for basic statistical tests. Available at: https://CRAN.R-project.org/package=rstatix.

Kessler, D., Diezel, C., and Baldwin, I. T. (2010). Changing pollinators as a means of escaping herbivores. *Curr. Biol.* 20, 237–242. doi:10.1016/j.cub.2009.11.071

Klimešová, J., Danihelka, J., Chrtek, J., de Bello, F., and Herben, T. (2017). CLO-PLA: A database of clonal and bud-bank traits of the central European flora. *Ecology* 98, 1179. doi:10.1002/ecy.1745

Klimešová, J., Doležal, J., Dvorský, M., de Bello, F., and Klimeš, L. (2011). Clonal growth forms in eastern ladakh, western himalayas: classification and habitat preferences. *Folia Geobot*. 46, 191–217. doi:10.1007/s12224-010-9076-3

Klimešová, J., Doležal, J., Prach, K., and Košnar, J. (2012). Clonal growth forms in arctic plants and their habitat preferences: A study from Petuniabukta, Spitsbergen. *Plan. Perspect.* 33 (4), 421–442. doi:10.2478/v10183-012-0019-y

Klimešová, J., Martínková, J., and Herben, T. (2018). Horizontal growth: an overlooked dimension in plant trait space. *Perspect. Plant Ecol. Evol. Syst.* 32, 18–21. doi:10.1016/j.ppees.2018.02.002

Klimešová, J., Martínková, J., Pausas, J. G., de Moraes, M. G., Herben, T., Yu, F.-H., et al. (2019). Handbook of standardized protocols for collecting plant modularity traits. *Perspect. Plant Ecol. Evol. Syst.* 40, 125485. doi:10.1016/j.ppees.2019.125485

Klimešová, J., Ottaviani, G., Charles-Dominique, T., Campetella, G., Canullo, R., Chelli, S., et al. (2021). Incorporating clonality into the plant ecology research agenda. *Trends Plant Sci.* 26, 1236–1247. doi:10.1016/j.tplants.2021.07.019

Knapp, S., Sagona, E., Carbonell, A. K. Z., and Chiarini, F. (2017). A revision of the *Solanum elaeagnifolium* clade (Elaeagnifolium clade; subgenus *Leptostemonum*, Solanaceae). *PhytoKeys* 1–104. doi:10.3897/phytokeys.84.12695

Knapp, S., Särkinen, T. E., and Barboza, G. E. (2023). A revision of the South American species of the Morelloid clade (*Solanum* L.; Solanaceae). *PhytoKeys* 231, 1–342. in press. Phytokeys. doi:10.3897/phytokeys.231.100894

Kong, W. Q., Nabukalu, P., Cox, S., Johnston, R., Scanlon, M. J., Robertson, J. S., et al. (2022). Unraveling the genetic components of perenniality: toward breeding for perennial grains. *Plants, People, Planet* 4, 367–381. doi:10.1002/ppp3.10253

Lamont, B. B., He, T., and Pausas, J. G. (2017). African geoxyles evolved in response to fire; frost came later. *Evol. Ecol.* 31, 603-617.

Linder, H. P., Lehmann, C. E. R., Archibald, S., Osborne, C. P., and Richardson, D. M. (2018). Global grass (Poaceae) success underpinned by traits facilitating colonization, persistence and habitat transformation. *Biol. Rev. Camb. Philos. Soc.* 93, 1125–1144. doi:10.1111/brv.12388

Maes, W. H., Gentine, P., Verhoest, N. E. C., and Miralles, D. G. (2019). Potential evaporation at eddy-covariance sites across the globe. *Hydrol. Earth Syst. Sci.* 23, 925–948.

Maurin, O., Davies, T. J., Burrows, J. E., Daru, B. H., Yessoufou, K., Muasya, A. M., et al. (2014). Savanna fire and the origins of the "underground forests" of Africa. *New Phytol.* 204, 201–214. doi:10.1111/nph.12936

Meller, P., Stellmes, M., Fidelis, A., and Finckh, M. (2022). Correlates of geoxyle diversity in Afrotropical grasslands. *J. Biogeogr.* 49, 339–352. doi:10.1111/jbi. 14305

Miyazaki, K., and Ito, M. (2004). Root system structure and shoot arrangement of 1year-old *Solanum carolinense* L. *Weed Biol. Manag.* 4, 122–125. doi:10.1111/j.1445-6664.2004.00128.x

Navarro, C., Cruz-Oró, E., and Prat, S. (2015). Conserved function of FLOWERING LOCUS T (FT) homologues as signals for storage organ differentiation. *Curr. Opin. Plant Biol.* 23, 45–53. doi:10.1016/j.pbi.2014.10.008

Nihranz, C. T., Kolstrom, R. L., Kariyat, R. R., Mescher, M. C., De Moraes, C. M., and Stephenson, A. G. (2019). Herbivory and inbreeding affect growth, reproduction, and resistance in the rhizomatous offshoots of *Solanum carolinense* (Solanaceae). *Evol. Ecol.* 33, 499–520. doi:10.1007/s10682-019-09997-w

Ogburn, R. M., and Edwards, E. J. (2015). Life history lability underlies rapid climate niche evolution in the angiosperm clade Montiaceae. *Mol. Phylogenet. Evol.* 92, 181–192. doi:10.1016/j.ympev.2015.06.006

Ojeda, F. (1998). Biogeography of seeder and resprouter erica species in the Cape floristic region—where are the resprouters? *Biol. J. Linn. Soc. Lond.* 63, 331–347. doi:10. 1111/j.1095-8312.1998.tb01521.x

Oksanen, J., Simpson, G., Blanchet, F., Kindt, R., Legendre, P., Minchin, P., et al. (2022). Vegan: community ecology package. Available at: https://CRAN.R-project.org/package=vegan.

Ott, J. P., Klimešová, J., and Hartnett, D. C. (2019). The ecology and significance of below-ground bud banks in plants. *Ann. Bot.* 123, 1099–1118. doi:10.1093/aob/mcz051

Ottaviani, G., Molina-Venegas, R., Charles-Dominique, T., Chelli, S., Campetella, G., Canullo, R., et al. (2020). The neglected belowground dimension of plant dominance. *Trends Ecol. Evol.* 35, 763–766. doi:10.1016/j.tree.2020.06.006

Paradis, E., and Schliep, K. (2019). Ape 5.0: an environment for modern phylogenetics and evolutionary analyses in R. *Bioinformatics* 35, 526–528. doi:10.1093/bioinformatics/bty633

Parsons, R. F., and Hopper, S. D. (2003). Monocotyledonous geophytes: comparison of south-western Australia with other areas of mediterranean climate. *Aust. J. Bot.* 51, 129–133. doi:10.1071/bt02067

Paterson, A. H., Schertz, K. F., Lin, Y. R., Liu, S. C., and Chang, Y. L. (1995). The weediness of wild plants: molecular analysis of genes influencing dispersal and persistence of johnsongrass, *Sorghum halepense* (L.) Pers. *Proc. Natl. Acad. Sci. U. S.* A. 92, 6127–6131.

Pattison, A. L., Burgess, L. W., Bell, T. L., and Ryder, M. H. (2019). Vegetative reproduction and root anatomy of *Solanum centrale* J.M.Black (Australian bush tomato). *Rangel. J.* 41, 345–354. doi:10.1071/rj19011

Pausas, J. G., Lamont, B. B., Paula, S., Appezzato-da-Glória, B., and Fidelis, A. (2018). Unearthing belowground bud banks in fire-prone ecosystems. *New Phytol.* 217, 1435–1448. doi:10.1111/nph.14982

Pausas, J. G., Pratt, R. B., Keeley, J. E., Jacobsen, A. L., Ramirez, A. R., Vilagrosa, A., et al. (2016). Towards understanding resprouting at the global scale. *New Phytol.* 209, 945–954. doi:10.1111/nph.13644

Pittermann, J., Stuart, S. A., Dawson, T. E., and Moreau, A. (2012). Cenozoic climate change shaped the evolutionary ecophysiology of the Cupressaceae conifers. *Proc. Natl. Acad. Sci. U. S. A.* 109, 9647–9652. doi:10.1073/pnas.1114378109

Poggio, L., de Sousa, L. M., Batjes, N. H., Heuvelink, G. B. M., Kempen, B., Ribeiro, E., et al. (2021). SoilGrids 2.0: producing soil information for the globe with quantified spatial uncertainty. *The Soil* 7, 217–240. doi:10.5194/soil-7-217-2021

Prentice, I. C., Cramer, W., Harrison, S. P., Leemans, R., Monserud, R. A., and Solomon, A. M. (1992). Special paper: A global biome model based on plant

physiology and dominance, soil properties and climate. *J. Biogeogr.* 19, 117. doi:10. 2307/2845499

Prescott, C. E., Grayston, S. J., Helmisaari, H.-S., Kaštovská, E., Körner, C., Lambers, H., et al. (2020). Surplus carbon drives allocation and plant-soil interactions. *Trends Ecol. Evol.* 35, 1110–1118. doi:10.1016/j.tree.2020.08.007

Pringle, R. M., Goheen, J. R., Palmer, T. M., Charles, G. K., DeFranco, E., Hohbein, R., et al. (2014). Low functional redundancy among mammalian browsers in regulating an encroaching shrub (*Solanum campylacanthum*) in African savannah. *Proc. Biol. Sci.* 281, 20140390. doi:10.1098/rspb.2014.0390

Procheş, Ş., Cowling, R. M., Goldblatt, P., Manning, J. C., and Snijman, D. A. (2006). An overview of the Cape geophytes. *Biol. J. Linn. Soc. Lond.* 87, 27–43. doi:10.1111/j. 1095-8312.2006.00557.x

R Core Team (2021). R: A language and environment for statistical computing. Vienna, Austria: R Foundation for Statistical Computing. Available at: https:// www.R-project.org/.

Raunkiaer, C. (1934). The life forms of plants and statistical plant geography; being the collected papers of C. Raunkiaer. Oxford, United Kingdom: Clarendon Press, 632.

Revell, L. J. (2012). phytools: an R package for phylogenetic comparative biology (and other things). *Methods Ecol. Evol.* 3, 217–223. doi:10.1111/j.2041-210x.2011.00169.x

Rundel, P. W. (1996). Monocotyledonous geophytes in the California flora. *Madrono* 43, 355–368.

Schmerler, S. B., Clement, W. L., Beaulieu, J. M., Chatelet, D. S., Sack, L., Donoghue, M. J., et al. (2012). Evolution of leaf form correlates with tropical-temperate transitions in *Viburnum* (Adoxaceae). *Proc. R. Soc. B Biol. Sci.* 279, 3905–3913. doi:10.1098/rspb. 2012.1110

Sosa, V., Cameron, K. M., Angulo, D. F., and Hernández-Hernández, T. (2016). Life form evolution in epidendroid orchids: ecological consequences of the shift from epiphytism to terrestrial habit in hexalectris. *Taxon* 65, 235–248. doi:10. 12705/652.2

Sosa, V., and Loera, I. (2017). Influence of current climate, historical climate stability and topography on species richness and endemism in Mesoamerican geophyte plants. *PeerJ* 5, e3932. doi:10.7717/peerj.3932

Spooner, D. M., Alvarez, N., Peralta, I. E., and Clausen, A. M. (2016). Taxonomy of wild potatoes and their relatives in Southern South America (*Solanum* sect. *Petota* and *Etuberosum*). *Syst. Bot. Monogr.* 100, 1–234.

Spooner, D. M., Jansky, S., Rodríguez, F., Simon, R., Ames, M., Fajardo, D., et al. (2019). Taxonomy of wild potatoes in northern South America (Solanum section Petota). *Syst. Bot. Monogr.* 108, 1–305.

Spooner, D. M., van den Berg, R. G., Rodríguez, A., Bamberg, J. B., Hijmans, R. J., and Lara-Cabrera, S. (2004). Wild potatoes (*Solanum* section *Petota*; Solanaceae) of North and Central America. *Syst. Bot. Monogr.* 68, 1–209. doi:10.2307/25027915

Symon, D. E. (1981). A revision of the genus Solanum in Australia. J. Adel. Bot. Gard. 4, 1–367.

Tang, D., Jia, Y., Zhang, J., Li, H., Cheng, L., Wang, P., et al. (2022). Genome evolution and diversity of wild and cultivated potatoes. *Nature* 606, 535–541. doi:10.1038/s41586-022-04822-x

Tribble, C. M., Martínez-Gómez, J., Alzate-Guarín, F., Rothfels, C. J., and Specht, C. D. (2021a). Comparative transcriptomics of a monocotyledonous geophyte reveals shared molecular mechanisms of underground storage organ formation. *Evol. Dev.* 23, 155–173. doi:10.1111/ede.12369

Tribble, C. M., Martínez-Gómez, J., Howard, C. C., Males, J., Sosa, V., Sessa, E. B., et al. (2021b). Get the shovel: morphological and evolutionary complexities of belowground organs in geophytes. *Am. J. Bot.* 108, 372–387. doi:10.1002/ajb2. 1623

Tribble, C. M., May, M. R., Jackson-Gain, A., Zenil-Ferguson, R., Specht, C. D., and Rothfels, C. J. (2022). Unearthing modes of climatic adaptation in underground storage organs across Liliales. *Syst. Biol.* 72, 198–212. doi:10.1093/sysbio/syac070

Vallejo-Marín, M., Dorken, M. E., and Barrett, S. C. H. (2010). The ecological and evolutionary consequences of clonality for plant mating. *Annu. Rev. Ecol. Evol. Syst.* 41, 193–213. doi:10.1146/annurev.ecolsys.110308.120258

van Groenendael, J. M., Klimeš, L., Klimešová, J., and Hendriks, R. J. I. (1997). Comparative ecology of clonal plants. *Philos. Trans. R. Soc. Lond. B Biol. Sci.* 351, 1331–1339. doi:10.1098/rstb.1996.0116

Wahlert, G. A., Chiarini, F. E., and Bohs, L. (2015). A revision of *Solanum* section Lathyrocarpum (the Carolinense clade, Solanaceae). *Syst. Bot.* 40, 853–887. doi:10.1600/036364415x689302

Warton, D. I., Duursma, R. A., Falster, D. S., and Taskinen, S. (2012). Smatr 3 - an R package for estimation and inference about allometric lines. *Methods Ecol. Evol.* 3, 257–259. doi:10.1111/j.2041-210x.2011.00153.x

Washburn, J. D., Murray, S. C., Burson, B. L., Klein, R. R., and Jessup, R. W. (2013). Targeted mapping of quantitative trait locus regions for rhizomatousness in chromosome SBI-01 and analysis of overwintering in a *Sorghum bicolor* \times *S. propinquum* population. *Mol. Breed.* 31, 153–162.

Wei, T., and Simko, V. (2021). R package "corrplot": visualization of a correlation matrix. Available at: https://github.com/taiyun/corrplot.

Weigelt, A., Mommer, L., Andraczek, K., Iversen, C. M., Bergmann, J., Bruelheide, H., et al. (2021). An integrated framework of plant form and function: the belowground perspective. *New Phytol.* 232, 42–59. doi:10.1111/nph.17590

Whigham, D. F. (2004). Ecology of woodland herbs in temperate deciduous forests. *Annu. Rev. Ecol. Evol. Syst.* 35, 583–621. doi:10.1146/annurev.ecolsys.35. 021103.105708

Yim, K.-O., and Bayer, D. E. (1997). Rhizome expression in a selected cross in the Sorghum genus. Euphytica 94, 253–256.

Zanne, A. E., Pearse, W. D., Cornwell, W. K., McGlinn, D. J., Wright, I. J., and Uyeda, J. C. (2018). Functional biogeography of angiosperms: life at the extremes. *New Phytol.* 218, 1697–1709. doi:10.1111/nph.15114

Zanne, A. E., Tank, D. C., Cornwell, W. K., Eastman, J. M., Smith, S. A., FitzJohn, R. G., et al. (2015). Corrigendum: three keys to the radiation of angiosperms into freezing environments. *Nature* 521, 380. doi:10.1038/nature14371

Zizka, A., Silvestro, D., Andermann, T., Azevedo, J., Duarte Ritter, C., Edler, D., et al. (2019). CoordinateCleaner: standardized cleaning of occurrence records from biological collection databases. *Methods Ecol. Evol.* 10, 744–751. doi:10.1111/2041-210x.13152