



Life Cycle Assessment of Green Diesel Production by Hydrodeoxygenation of Palm Oil

Antonio Arguelles-Arguelles¹, Myriam Adela Amezcua-Allieri^{2*} and Luis Felipe Ramírez-Verduzco^{2*}

¹Posgraduate Department, Mexican Institute of Petroleum, Mexico City, Mexico, ²Biomass Conversion Divison, Research Direction of Hydrocarbon Conversion, Mexican Institute of Petroleum, Mexico City, Mexico

Transition to a new energy low carbon pool requires the gradual replacing of fossil fuels with other cleaner energies and biofuels. In this work, the environmental impact of renewable diesel production using an attributional life cycle assessment was evaluated by considering five stages: palm plantation-culture-harvest, palm oil extraction, palm oil refining, green (renewable) diesel production, and biofuel use. The functional unit was established as 1.6×10^{-2} m³ (13.13 kg) of renewable diesel. The results show that the production of renewable diesel by Hydro-processed Esters and Fatty Acids is more environmentally friendly than fossil diesel production. In particular, the analysis showed that the CO₂ emission decreases around 110% (i.e. mitigation occurred) compared with conventional diesel production. However, renewable diesel production has a relevant environmental impact in the human toxicity category due to the high consumption of agrochemicals during palm culture.

Keywords: environmental impact, green diesel, palm oil, life cycle (impact) assessment, biofuel

INTRODUCTION

The severe environmental problems related to the greenhouse effect and global warming have instigated a search for new and alternative energy sources to reduce the use of fuels derived from petroleum. One alternative is the use of biofuels, which are environmentally friendly (Guo et al., 2015). However, reliable tools are required to determine how friendly biofuels are for the environment. Life Cycle Assessment (LCA) is a methodology commonly used to evaluate the effect on the environment caused by industrial processes and services, from acquisition, manufacture, use, and maintenance of the raw material, until the final disposal of the product or service. Thus, LCA is one suitable tool for environmental decision-making (Curran, 2006).

Researchers have reported several LCA studies for biofuels in the last decades (Sampattagul et al., 2009; Ashnani et al., 2014; Piemonte et al., 2014; Uctug et al., 2017; Fortes et al., 2018; Parajuli et al., 2018; Tabatabaei et al., 2019; Chiriboga et al., 2020; Fridrihsone et al., 2020), showing environmental benefits because it can help moderate the impact of global warming and reduce dependence on fossil fuels. Parajuli et al., (Parajuli et al., 2018) described LCA within a biorefinery context, identifying that

OPEN ACCESS

Edited by:

Luis Puigjaner, Universitat Politecnica de Catalunya, Spain

Reviewed by:

Murugesan Arthanarisamy, KSR college of Technology, India Mariano Martín, University of Salamanca, Spain

*Correspondence:

Luis Felipe Ramírez-Verduzco Iframir@imp.mx Myriam Adela Amezcua-Allieri mamezcua@imp.mx

Specialty section:

This article was submitted to Process and Energy Systems Engineering, a section of the journal Frontiers in Energy Research

> Received: 04 April 2021 Accepted: 28 May 2021 Published: 23 July 2021

Citation:

Arguelles-Arguelles A, Amezcua-Allieri MA and Ramírez-Verduzco LF (2021) Life Cycle Assessment of Green Diesel Production by Hydrodeoxygenation of Palm Oil. Front. Energy Res. 9:690725. doi: 10.3389/fenrg.2021.690725

1

Abbreviations: DCB, Dichlorobenzene; FFB, Fresh Fruit Bunches; FU, Functional Unit; GHG, Greenhouse Gas; ha, Hectare; HEFA, Hydro-processed Esters and Fatty Acids; LCA, Life Cycle Assessment; R11, Trichloromethane; RD, Renewable Diesel; T, Ton; ULSD, Ultra-Low Sulfur Diesel.

the main effects of the system integration were in the reduction of Greenhouse Gas (GHG) emissions, fossil fuel consumption, eutrophication potential, and freshwater ecotoxicity, compared to a conventional mixed crop-livestock system, without the biogas conversion facility and the green biorefinery. However, it is necessary to move towards the large-scale replacement of conventional energy resources with renewable ones to turn to the circular economy model. Although some studies have claimed carbon neutrality, further studies assessing the environmental impact from cradle-to-grave are required to precisely determine the potential of any renewable fuel to absorb CO_2 .

The increase in "clean fuel" production focuses on mitigating pollutants from vehicle exhaust in response to the problems of petroleum-derived fuels. Biodiesel and renewable diesel (RD) are two biofuels that have been the subject of interest in recent years as potential substitutes for diesel fuel. Both biofuels use the same raw material (vegetable oils or animal fats). However, they have different chemical properties because their production occurs in different ways.

Biodiesel is a mixture of Fatty Acid Alkyl Esters (FAAEs). Biodiesel can be produced through the transesterification reaction between triacylglycerides and some alcohol (Peiró et al., 2010; Nanaki and Koroneos, 2012; Escobar et al., 2014; Carneiro et al., 2017; Fernandez et al., 2017; Alagumalai et al., 2020; Chamkalani et al., 2020; Seela et al., 2020; Jacob et al., 2021; Mukhopadhyay and Chakraborty, 2021). On the other hand, RD is a mixture of oxygen-free hydrocarbons, mainly alkanes, commonly being obtained by hydrotreating (Kalnes et al., 2007; Sotelo-Boyas et al., 2011; Ramírez-Verduzco and Hernández-Sánchez, 2020).

RD offers advantages over biodiesel. RD has a higher energy density and heating value than biodiesel because of the lack of oxygen atoms. RD also has a higher cetane number (~70) than biodiesel (~50). RD has storage stability and is compatible with petroleum diesel at any concentration (Kalnes et al., 2007; Sotelo-Boyas et al., 2011; Ramírez-Verduzco and Hernández-Sánchez, 2020). In addition, GHG emissions from RD are more than 80% lower than petroleum diesel and about 40% less than biodiesel (Kalnes et al., 2007). However, RD has two main disadvantages. First, the RD has poor cold flow properties [v.g. cloud point of 291.15 K (Ramírez-Verduzco and Hernández-Sánchez, 2020)], causing the formation of solids and deposits into the engines, especially in cold weather or winter seasons (Soo-Young, 2014; Kumar et al., 2018; Douvartzides et al., 2019). Secondly, RD reactions consume a significant amount of hydrogen (Sotelo-Boyas et al., 2011; Ramírez-Verduzco and Hernández-Sánchez, 2020).

Biofuels have to meet the regulatory requirements that guarantee quality and performance according to standards. Currently, the RD is still under research and development. RD has the inconvenience of flow cold properties, an aspect that needs to be improved. The best way to use this biofuel is by mixing it with ultra-low sulfur diesel (ULSD), which has a fossil origin.

In recent years hydrotreating has become a more common way to produce RD, known as Hydro-processed Esters and Fatty Acids (HEFA). This process involves decarboxylation, decarbonylation, and deoxygenation reactions (Kalnes et al., 2007; Sotelo-Boyas et al., 2011; Ramírez-Verduzco and Hernández-Sánchez, 2020). Some companies have been producing and commercializing RD. Such as Neste Oil, Petrobras, SK-Innovation, and UOP/Eni, through catalytic processes to carry out the hydrodeoxygenation of triacylglycerides.

Although efforts have been made to study the LCA of biodiesel (Peiró et al., 2010; Nanaki and Koroneos, 2012; Sandoval et al., 2014; Carneiro et al., 2017; Fernandez et al., 2017; Chamkalani et al., 2020; Mukhopadhyay and Chakraborty, 2021), according to the best of our knowledge, there are no LCA studies for RD production through palm oil hydrotreating. Considering that the production of biofuels is accompanied by their LCA is of vital importance to estimate emissions, this research postulates that it is possible to mitigate GHG emissions during the production and use of RD.

This study examines the environmental impact associated with the production and use of RD through LCA, a subject that is of interest to stakeholders from the petroleum industry, and other companies and researchers looking for green alternatives.

MATERIALS AND METHODS

An attributional LCA from cradle-to-grave of RD production and use in Mexico was performed according to ISO 14040 (ISO 14040, 2006) and ISO 14044 (ISO 14044, 2006), collecting the necessary input information from various sources such as companies, the administration of the Mexican government, and research centers (Kalnes et al., 2007; Mendez, 2010; Sandoval, 2011; Sandoval-Esquivez, 2011; Neste Oil Company, 2013; Nucci et al., 2014; Mesa and Piñeros, 2018; Sun et al., 2018). This information was requested and collected for all stages involved during the life cycle of RD (Figure 1).

Functional Unit

A functional unit (FU) of 1.6×10^{-2} m³ (13.13 kg) of RD was established based on the average production of African palm per hectare in Mexico (13.39 T/ha) (Ornelas-Ruiz-, 2021), considering that in each hectare planted, there is an average of 143 palm plants. Therefore, FU derives from the production of one of the 143 plants/ha.

System Boundaries

LCA boundaries were established from cradle-to-grave. The five stages selected were palm plantation-culture-harvest, palm oil extraction, palm oil refining, hydrodeoxygenation of refined palm oil, and RD production and use (**Figure 1**). The geographical area for the RD life cycle process was located at Veracruz state (for palm plantation-cultureharvest to palm oil extraction) and Mexico City (for palm refining and RD production). The environmental impact of infrastructure for every production stage was excluded in this work (Hernández, 2010).

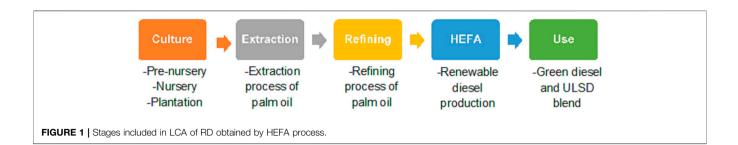


TABLE 1 | Life cycle inventory.

Stage	Inputs	Input value (g)	Outputs	Output value (g)	Energy (KW)	Water use (m ³)
Culture	Fertilizers	9,018.9	FFB	93,630	2.8	378.108
	Pesticides	345	_	_	_	_
Palm oil extraction	FFB	93,630	Palm oil	18,726	Vapor	0.0936
			Sludge	56,178	39.9	
			Empty clusters and husk	27,152	_	
			Palmist oil	1778	Electricity	
			Palm fiber	12,171	2.3	
Palm oil refining	Palm oil	18,726	Refined palm oil	15,916	_	0.0041
-			Free fatty acid	620	Vapor	
	Phosphoric acid	17.9	-		0.16	
			Clay	1740	_	
			Shell trace	291	Electricity	
	Bentonite	883			1.4	
			Gums	589	_	
HEFA	Refined palm oil	15,916	RD	13,130	Vapor	0.0068
			Water	1,133	0.2	
			Propane	818	_	
	Hydrogen	337	CO ₂	849	Electricity	
	, <u>,</u>		CO	276	1.4	

Assumptions

In this work, various assumptions have been established to simplify the LCA. Due to a lack of information, the energy required to distribute water on the culture stage was not considered. For fresh fruit bunches (FFB), we based calculations on the supposition that they were transported by tractors (with up to 8T of capacity) from plantations to the extraction plant. This would involve articulated truck (Euro 0-4 type) transport of crude palm oil with 27 T of capacity. The land-use change for palm plantations was not considered. A complete conversion of the biofuel hydrocarbon content into CO2 during combustion was assumed. Mass allocation methods for the assignment of co-product impacts were used. A scenario with data obtained from companies, Mexican government administration, or research centers was assumed. The location of the palm culture was presumed in Texistepec, Veracruz State. The origin of the palm oil was presumed to come from FFB, performing its extraction in the plant known as Aceites de Palma SA de CV, which has industrial facilities and high capacity in Mexico, located at Acayucan (Veracruz State), 13.3 km away from the Texistepec. The palm refining and RD production was considered to occur in Mexico City. Pollutants from vehicle exhaust were assumed to be equal for RD and

ULSD. The H_2 was presumed to come from the catalytic reforming process of a Mexican refinery, considering those with excess H_2 capacity.

Life Cycle Inventory

Inputs (resources necessary for production) and outputs (products, co-products, emissions, and waste) were identified and quantified (**Table 1**) (Kalnes et al., 2007; Sandoval, 2011; Mendez, 2019; Sandoval-Esquivez, 2011; Neste Oil Company, 2013; Nucci et al., 2014; Mesa and Piñeros, 2018; Sun et al., 2018).

Impact Categories

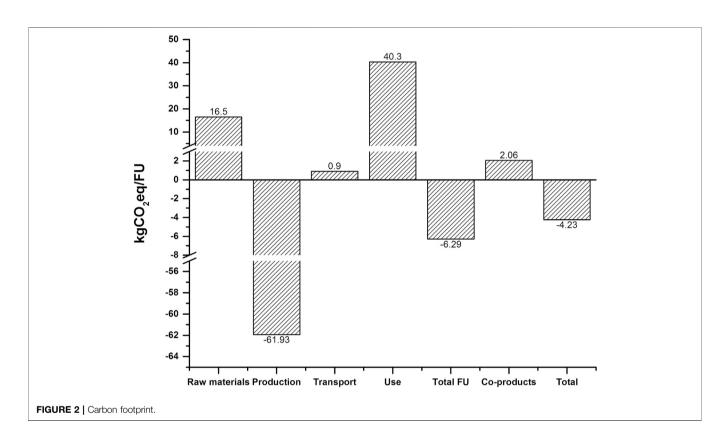
The impact categories selected for the LCA that were simulated in this work are: global warming, acidification, eutrophication, ozone layer depletion, photochemical smog, and human toxicity. Those categories were selected based on their importance in terms of C fingerprint and GHG and previous reports of biofuels, and comparing them with fossil diesel and other biofuels.

Software

The LCA of RD was simulated in the CCalC2 software (V1.1) developed by the University of Manchester, which was selected due to its vast database and its user-friendly accessibility. Two

TABLE 2 | Blue and green water use.

Water use	Stage	Blue water (m ³ /FU)	Green water (m ³ /FU)
Agricultural	Planting and harvesting	108.57	269.43
Agricultural	Nursery	0.102	0
Agricultural	Pre-nursery	0.006	0
Process	Palm oil refining	0.0041	0
Process	Green diesel production	0.0068	0
Process	Palm oil extraction	0.0936	0
Total	LCA for RD	108.78 m ³	269.43 m ³



simulation runs of the LCA with bioethanol as a standard before addressing the RD were used to ensure the consistency and coherence of results with data reported in the literature (Mortimer et al., 2004).

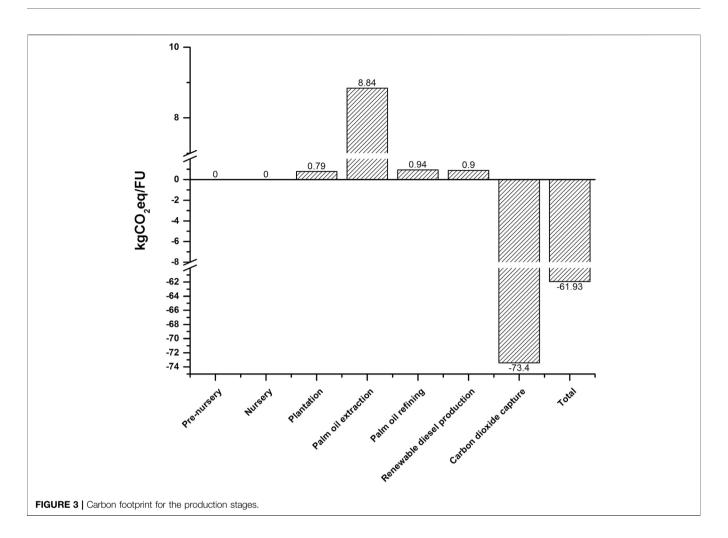
RESULTS AND DISCUSSION

This section contains the main results found in this work for the environmental impact categories, comparing RD and RD-ULSD blend respect fossil diesel and other biofuels. It also describes the sensitivity analysis and alternative scenario proposals to improve the base case.

Before addressing the RD, the LCA of bioethanol was simulated from two different sources, sugar beet and wheat. GHG emissions of 43.9 and 49.1 gCO₂ eq./MJ were obtained with the CCaLC2 software, respectively. Those values were close to the 39 ± 3 and 44 ± 3 gCO₂ eq./MJ reported by Mortimer et al. (2004). In terms of RD, our simulation shows that the water needed to produce 1.6×10^{-2} m³ of RD in Mexico was 378.2 m³ (**Table 2**), using more than 99% of this water for agriculture in the palm plantation and 0.1045 m³ during the processing of the palm fruit until obtaining the RD.

Palm culture has high water requirements for good development, more than 150 mm per month. The water footprint measured with the Pfister method (40) is 82.2 m^3 , derived from the multiplication of the total blue water used in the life cycle by the corresponding water stress index for each country. Palm culture has high water requirements for good development, more than 150 mm per month.

The water footprint for RD production is equivalent to 0.142 m³/MJ, a relevant impact compared with other biofuels. For example, some studies performed in the United States have shown that the water footprint of rapeseed biodiesel and beet bioethanol is 6×10^{-2} and 2×10^{-2} m³/MJ, respectively (Gerbens-Leenes and Hoekstra, 2010).



Environmental Impacts of RD Production

Regarding global warming, **Figure 2** shows the carbon footprint. The highest emissions are mainly due to fuel combustion and palm oil processing. The last category includes everything necessary to obtain each material in the system, such as extraction/production, energy, and emissions, among others.

Within the production process shown in **Figure 3**, the stage with the highest generation of emissions is palm oil extraction, caused by the large amount of energy used in the production of steam required for the palm fruit treatment.

There is a total emission of -4.23 kg of CO₂, which corresponds to $-7.32 \text{ gCO}_2 \text{eq/MJ}$ for RD production. 108.3% of reduction in CO₂/FU was obtained when our results are compared with the average emissions from extraction and use of fossil diesel (87.54 gCO₂eq/MJ) (Eriksson and Ahlgren, 2013).

The acidification potential for RD production is 229 gSO₂eq/ FU (**Figure 4**). Considering that biofuel has zero sulfur content, it does not generate SO₂ emissions during its use. The emissions of this impact (17.4%) occur during the production of the required energy for oil extraction, refining, and RD production. The rest of the emissions are mainly related to palm culture supplies, like the triple superphosphate, which contributes to 128 gSO₂eq/FU).

Regarding eutrophication, Palm culture requires large amounts of fertilizers, mainly phosphorus-, and nitrogen-

based, which are used at least twice a year during plantation, increasing the amounts of fertilizer in the last years of palm life when the production curve decreases. The phosphate equivalent emissions generated in the RD production are mostly (>95%) derived from the use of fertilizers during the culture stage within the production chain (**Figure 4**).

Concerning ozone layer depletion, the amount of trichlorofluoromethane (R11) emitted is 1.75 mg in the production of 1.6×10^{-2} m³ of RD (**Figure 4**). At least 95% of the ozone layer depletion potential is related to the procurement/ production of raw materials, while the remainder is related to energy production and transportation.

Regarding photochemical smog, the RD production causes 12.1 g of ethene eq (**Figure 4**). 27.5% of the emissions come from the generation of energy (electricity and steam) used in the production stages (oil extraction, oil refining, and oil conversion by the HEFA process). 69.4% of emissions occur during raw material production. Triple superphosphate is the principal cause for 42.3% of the emissions in the photochemical smog category.

Human toxicity is the most significant impact evaluated in RD production, reaching 36.8 kg of Dichlorobenzene (DCB) eq (**Figure 4**). Palm production (pre-nursery, nursery, and culture) generates around 54.5% emissions of the total due to

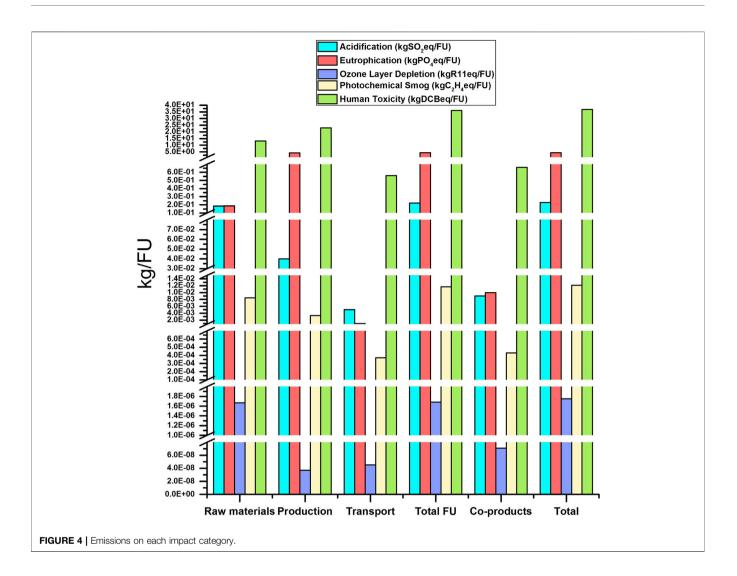


TABLE 3	Emissions in the impact categories.
---------	-------------------------------------

Impact category	Units	Diesel ^a	B100	ME50	RD
Global warming	gCO ₂ eq/MJ	79.93	61.35	68.56	-7.32
Acidification	gSO2eq/MJ	0.547	0.7	0.476	0.396
Eutrophication	gPO₄eq/MJ	0.127	1.78	0.331	7.67
Ozone layer depletion	mgCFC-11eq/MJ	0.012	0.006	0.007	0.003
Photochemical smog	gC ₂ H ₄ eq/MJ	0.033	_	_	0.021
Human toxicity	g1,4-DCBeq/MJ	7.37	64.11	9.63	63.67

^aData from Ecoinvent 2.1.

the use of pesticides, insecticides, and herbicides during the culture stage, such as carbofuran, glyphosate, benomyl, and mainly methyl bromide.

The oil extraction, oil refining, and RD production process contribute 8% of the total emissions. This impact mainly comes from the generation of energy necessary in the above three stages.

Obtaining raw materials is of particular note, accounting for 35.9% of total emissions. The fertilizers generate a relevant

environmental impact in which triple superphosphate is again the pollutant source that contributes the most to human toxicity potential.

Comparison of the Environmental Impact of RD Production and Use With Biodiesel and Fossil Diesel

RD presents a notable decrease to conventional diesel in global warming, ozone layer depletion, photochemical smog, 109.1, 75, and 36.4% (**Table 3**). It also exhibits a competitive environmental advantage regarding the other two biofuels, biodiesel at 100% (B100), and RD by microemulsion at 50% of mixture in volume (ME50) (Arpornpong et al., 2015).

Regarding acidification potential, RD has about a 27.6% reduction in emissions than conventional diesel. RD has a minor impact compared to ME50 (a second-generation biofuel) and B100 in this category.

For the eutrophication and human toxicity potential categories, RD has a significant environmental impact, about 60 and 8.6 times more than conventional diesel, respectively.

TABLE 4 | Effect of use of RD-ULSD blend on emissions.

Impact category	Units	Blend at 25% of RD and 75% of ULSD in volume		
Global warming	gCO2eq/MJ	63.83		
Acidification	gSO ₂ eq/MJ	0.51		
Eutrophication	gPO4eq/MJ	2.01		
Ozone layer depletion	mgR11eq/MJ	0.01		
Photochemical smog	gC ₂ H ₄ /MJ	0.03		
Human toxicity	g1,4-DCBeq/MJ	21.44		

Environmental impact in eutrophication principally occurs in the plantation-culture-harvest stage.

The use of inorganic fertilizers, such as triple superphosphate during palm culture, represents a common practice in Mexico. This practice significantly increases eutrophication. Additionally, the use of herbicides and pesticides in Mexico has generated toxicity problems, such as respiratory diseases in people and contamination of aquifers and soil.

Other substances that are also harmful to health and are highly toxic include methyl bromide and carbofuran, which are commonly used as agrochemicals during palm culture by farmers in Mexico.

Emissions Derived From the RD-ULSD Blend

For this study, the chemical and yield characteristics of an RD synthesized by HEFA were considered, the details of this process are reported in previous work (Ramírez-Verduzco and Hernández-Sánchez, 2020) and described briefly below.

RD was produced in a reactor using a NiMo/ γ -Al₂O₃ catalyst at the following operating conditions, such as temperature, pressure, liquid hourly space velocity (LHSV), and H₂/oil ratio equal to 613 K, 4,903 kPa, 1.0 h⁻¹, and 935 std. m³/m³ respectively. For the LCA, the use of H₂ was assumed to come from the catalytic reforming process of a Mexican refinery, considering those with excess H₂ capacity.

The HEFA process consists of two reaction steps. First, the obtention of diglycerides occurs, including monoglycerides, carboxylic acids, and propane. This happens through the hydrogenation of double bonds and C-O bond cleavage. Second, carboxylic acids convert into final products through three parallel reactions (deoxygenation, decarboxylation, and decarbonylation). The products are alkanes water, CO₂, and CO.

Although RD obtained by HEFA met most of the chemical and physical characteristics required by the Mexican standard for diesel (Official Mexican Standard NOM-016-CRE-2016), the RD did not meet the regulatory requirement for low-temperature flow properties (pour and cloud points). The Mexican standard for the pour point from March to October requires a maximum of 273 K, while from November to February, a maximum of 268 K. The cloud point depends on the temperature conditions for proper diesel distribution. However, Mexico's average lowest temperature is around 272.4 K. Our experimental measurements for the pour and cloud points were 288 and 291 K, respectively. Therefore, we do not recommend the direct use of RD in engines for cold regions. Instead, we

propose mixing RD with ULSD (<10 ppm S). We performed a study on the establishment of the adequate mixing percentage and use this mixture to complement our LCA and ensure proper engine operation. We obtained a mixture that ensures regulatory compliance for the flow properties at low temperature is 25 and 75% by volume of RD and ULSD, respectively. Because this mixture had a pour point of 267.4 K and a cloud point of 269.3 K, those values comply satisfactorily with the Mexican standard. Then we estimated the environmental impact for the blend by simulating the LCA (**Table 4**). According to our study, a mixture of RD with Mexican ULSD would reduce GHG emissions by 27% over single fossil diesel. However, the blend increases the impact in eutrophication (~16 times) and human toxicity (~3 times) more than single fossil diesel.

Sensitivity Analysis

Through sensitivity analysis, we used inputs with uncertainty to verify the variability of the results in stages or specific data and detect ranges for which the simulated information is or not the desired outcome (Curran, 2015).

We performed the sensitivity analysis by considering four parameters, energy use, palm harvest efficiency, oil refining yield, and HEFA yield. Table 5 shows the results of this analysis. The simulations carried out with a 20% variation in energy use show that, except for the eutrophication potential (which remains constant), all categories are affected to a greater or lesser extent as the amount of energy used decreases, the different impacts also decrease. The simulations carried out with a 20% variation in the oil palm harvest efficiency reveal that as efficiency increases, emissions also increase in the global warming category and emissions decrease for the other categories of environmental impact. The simulations carried out with a 10% variation in the oil refining yield reveal that as it increases, the environmental impact on the global warming category also increases, while the rest decrease. The simulations carried out with a 10% variation in the HEFA yield reveal that as it is higher, the environmental impact on the global warming category also increases, while the rest decrease.

From the above, we notice an advantage of renewable energy use in the life cycle through sensitivity analysis. In contrast, generating power by burning fossil fuels is not a recommended option since it increases emissions in five impact categories. Only emissions in the eutrophication category remain constant.

The sensitivity analysis also indicates that the plantation efficiency and production yields (mainly in palm oil refining and the HEFA process) could modify the impact depending on

TABLE 5 | Effect of production parameters on emissions.

Impact category	Energy use (-/+ 20%)	Palm efficiency (-/+ 20%)	Oil refining vield (-/+ 10%)	HEFA yield (-/+ 10%)
Impact category	Ellergy use (-/+ 20%)	Paint enciency (-/+ 20%)		HEFA yield (-/+ 10%)
Global warming (gCO2eq/MJ)	-12.11.8	-1.3-9.8	-16.8-0.1	-160.37
Acidification (gSO2eq/MJ)	0.38-0.42	0.35-0.47	0.36-0.44	0.36-0.44
Eutrophication (gPO4eq/MJ)	7.7	6.4–9.6	6.9-8.5	6.9–8.5
Ozone layer depletion (mgR11eq/MJ)	$2.9 \times 10^{-3} - 3.2 \times 10^{-3}$	$2.6 \times 10^{-3} - 3.6 \times 10^{-3}$	$2.7 \times 10^{-3} - 3.3 \times 10^{-3}$	$2.7 \times 10^{-3} - 3.3 \times 10^{-3}$
Photochemical smog (gC ₂ H ₄ eq/MJ)	1.9×10^{-2} - 2.2×10^{-2}	$1.9 \times 10^{-2} - 2.4 \times 10^{-2}$	$1.9 \times 10^{-2} - 2.3 \times 10^{-2}$	$1.9 \times 10^{-2} - 2.3 \times 10^{-2}$
Human toxicity (g1,4-DCBeq/MJ)	62.7-65.5	54.3-77.9	58.1–70.6	57.9–70.8

the situation. As an illustration, if we could get better efficiency and production yields, the environmental impact will decrease in five out of the six categories (excluding global warming having an inverse behavior). Taking this into account, changes in cultivation practices are relevant, to achieve more palm fruit per hectare and improve the refining palm oil and HEFA process, enabling a higher yield during both stages.

Alternative Scenarios as Better Practices

The goal for the alternative scenarios is to identify opportunity areas in the value chain of RD production. This indicates how to achieve a reduction in environmental impact in the life cycle by modifying the base scenario and the results of the improvement proposals are described here.

The substitution of conventional pesticides by biopesticides contributes to having a notorious reduction of the emissions concerning the baseline scenario. The emissions decreased 60 and 10% in the categories of human toxicity and ozone layer depletion. While for global warming, photochemical smog and acidification decreased 5%. In terms of the change of location, we propose an alternate scenario where the palm plantation and oil extraction were in Acapetahua, Chiapas. This location has ideal weather for palm production. It also has an oil extraction plant of the company OLEO SUR located in the state of Chiapas as the principal palm producer in Mexico. Oil refining occurs in the same company as the extraction in Coatzacoalcos-Veracruz. The RD production is now in Minatitlán, Veracruz. The results show that the change of location between the stages of the process generates a slight increase in global warming, acidification, human toxicity, and the rest of the categories remain constant. This is because the transport of inputs and by-products is higher. For the mature plantation, the LCA of RD has an environmental impact generated from palm culture until RD production.

The palm begins to produce fruit about two years after sowing. This simulation represents the emissions generated for a mature plantation, not considering the environmental impact of prenursery and nursery. It is worth mentioning that the plantation palm is mature about six years after transplanting palm. Mature crops reduce the potential for emissions in all the categories evaluated, highlighting 66.6% in water footprint and 21.5% in human toxicity. In the case of the CO_2 capture, we assume that the carbon emitted by RD combustion comes from biomass, which captures CO_2 for the biomass itself, therefore, global warming is the only modified category. Although it increases considerably in the baseline scenario, it presents a reduction of 42.7% compared to fossil diesel.

CONCLUSION

Considering that the production of biofuels accompanied by their LCA is of vital importance to reduce emissions, this research demonstrated that it is possible to mitigate the amount of GHG emissions during the production and use of RD.

The LCA of RD demonstrated that biofuel significantly reduces GHG emissions than its fossil counterpart by about 110%.

RD production has lower emissions than conventional diesel. There is a low environmental impact in terms of acidification, ozone layer depletion, and photochemical smog. In both cases, there was a high impact on human toxicity and eutrophication.

Palm culture has high water requirements for good development, more than 150 mm per month, causing a higher water footprint than other biofuels.

RD has poor cold flow properties (pour and cloud point), making it difficult to use in cold regions. It is, therefore, necessary to mix it with ULSD to comply with fuel quality regulations. An adequate mixing percentage may vary depending on the average ambient temperature conditions and standards.

Raw material obtention has a higher environmental impact, mainly due to fertilizers and hydrogen. Selecting adequate supplies is relevant to reduce environmental impact.

Fossil fuels account for 80% of energy use, which affects every category evaluated. We recommend the use of renewable energy to reduce impact during RD production.

The efficiency of palm plantations is a factor that considerably affects the impact potentials. Soil studies, modification of fertilization techniques, and replacement of agrochemicals with bioproducts are some methods of improving plantation performance and significantly reducing environmental impact.

The environmental impact caused by RD production is higher in the first years of palm culture, decreasing at the mature culture stage.

RD could be a sustainable option to reduce the use of conventional fossil diesel. However, our study has limitations imposed by the technology used in Mexico for the plantationculture-harvest of palm and the maturity level of the RD production technology.

RD production technologies are still in development, being less mature than diesel hydrodesulfurization processes in terms of producing fossil diesel. Therefore, future work should focus on monitoring the evolution of RD production technology through LCA studies. Some examples of technological challenges are the following: Research for ecological agriculture, biopesticides, and bio-stimulants. The development of new active catalysts will allow for the use of less severe operating conditions for the RD production process. Use renewable sources for the energy production and H_2 required in the RD production process, and it is necessary to ensure optimal use of by-products and waste such as light gases, CO₂, and CO.

DATA AVAILABILITY STATEMENT

The original contributions presented in the study are included in the article/Supplementary Material, further inquiries can be directed to the corresponding authors.

AUTHOR CONTRIBUTIONS

AA-A collected the inventory data and performed the LCA simulation. LR-V translated and edited the document and made graphics of figures 2–4 with the Origin software,

REFERENCES

- Alagumalai, A., Mathimani, T., Pugazhendhi, A., Atabani, A. E., Brindhadevi, K., and Duc Canh, N. (2020). Experimental Insight into Co-combustion Characteristics of Oxygenated Biofuels in Modified DICI Engine. *Fuel* 278, 118303. doi:10.1016/j.fuel.2020.118303
- Arpornpong, N., Sabatini, D. A., Khaodhiar, S., and Charoensaeng, A. (2015). Life Cycle Assessment of palm Oil Microemulsion-Based Biofuel. *Int. J. Life Cycle* Assess. 20, 913–926. doi:10.1007/s11367-015-0888-5
- Ashnani, M. H. M., Johari, A., Hashim, H., and has ani, E. (2014). Life Cycle Assessment of palm Oil Biodiesel Production in Malaysia. *Appl. Mechanic. Mater.* 465-466, 1080–1108. doi:10.4028/www.scientific.net/AMM.465-466.1080
- Carneiro, M. L. N. M., Pradelle, F., Braga, S. L., Gomes, M. S. P., Martins, A. R. F. A., Turkovics, F., et al. (2017). Potential of Biofuels from Algae: Comparison with Fossil Fuels, Ethanol and Biodiesel in Europe and Brazil through Life Cycle Assessment (LCA). *Renew. Sustain. Energ. Rev.* 73, 632–653. doi:10.1016/ j.rser.2017.01.152
- Chamkalani, A., Zendehboudi, S., Rezaei, N., and Hawboldt, K. (2020). A Critical Review on Life Cycle Analysis of Algae Biodiesel: Current Challenges and Future Prospects. *Renew. Sustain. Energ. Rev.* 134, 110143. doi:10.1016/j.rser.2020.110143
- Chiriboga, G., De La Rosa, A., Molina, C., Velarde, S., and Carvajal, G. (2020). Energy Return on Investment (EROI) and Life Cycle Analysis (LCA) of Biofuels in Ecuador. *Heliyon* 6, 1–11. doi:10.1016/j.heliyon.2020.e04213
- Curran, M. A. (2006). Data from: Scientific Applications International Corporation. Life Cycle Assessment: Principles and Practice. Cincinnati, OH: U.S. Environmental Protection Agency. (EPA), EPA/600/R-06/060. Available at: https://cfpub.epa. gov/si/si_public_record_report.cfm?Lab=NRMRL&dirEntryId=155087
- Curran, M. A. (2015). Life Cycle Assessment Student Handbook. A Guide for Environmentally Sustainable Products. USA: HardcoverScrivener Publishing LLC. John Wiley & Sons.
- Neste Oil Company (2013). Data from: NExBTL Renewable Diesel Singapore Plant, Technical Report. Singapore: Neste Proprietary Publication. Available at: https://www.neste.com/about-neste (Accessed December 12, 2020).
- Douvartzides, S. L., Charisiou, N. D., Papageridis, K. N., and Goula, M. A. (2019). Green Diesel: Biomass Feedstocks, Production Technologies, Catalytic Research, Fuel Properties and Performance in Compression Ignition Internal Combustion Engines. *Energies* 809, 1–42. doi:10.3390/en12050809
- Eriksson, M., and Ahlgren, S. (2013). Data from: LCAs of Petrol and Diesel, Institutionen for Energi Och Teknik. Southampton: Swedish University of Agricultural Sciences. Available at: https://pub.epsilon.slu.se/10424/17/ ahlgren_s_and_eriksson_m_130529.pdf (Accessed December 12, 2020).

reviewed results of HEFA process. MA-A conceptualized and supervised the work, reviewed the results of LCA and reviewed and edited the document.

FUNDING

CONACyT and Energy Secretary financed the research through CEMIE-Bio. AA-A received a scholarship from CONACyT for post-graduate studies.

ACKNOWLEDGMENTS

We carried out this work as part of the Y.61023 project Clúster CEMIE-Bio Bioturbosina. The authors thank the Instituto Mexicano del Petróleo for making the conclusion of this work possible. AA-A acknowledges an M. Sc. Scholarship from CONACyT.

- Escobar, N., Ribal, J., Clemente, G., and Sanjuán, N. (2014). Consequential LCA of Two Alternative Systems for Biodiesel Consumption in Spain, Considering Uncertainty. J. Clean. Prod. 79, 61–73. doi:10.1016/j.jclepro.2014.05.065
- Fernandez, I. A. P., Liu, D. H., and Zhao, J. (2017). LCA Studies Comparing Alkaline and Immobilized Enzyme Catalyst Processes for Biodiesel Production under Brazilian Conditions. *Resour. Conserv. Recy.* 119, 117–127. doi:10.1016/ j.resconrec.2016.05.009
- Fortes, S., Costa, M., Queiroz, L., and Jacob-Lopes, E. (2018). Life Cycle Assessment (LCA) of Third-Generation Biodiesel Produced Heterotrophically by *Phormidium Autumnale. Open Biotech. J.* 12, 270–281. doi:10.2174/ 1874070701812010270
- Fridrihsone, A., Romagnoli, F., and Cabulis, U. (2020). Environmental Life Cycle Assessment of Rapeseed and Rapeseed Oil Produced in Northern Europe: A Latvian Case Study. Sustain 12, 1–21. doi:10.3390/su12145699
- Gerbens-Leenes, W., and Hoekstra, A. Y. (2010). Data from: Burning Water: the Water Footprint of Biofuel-Based Transport. Available at: https://research. utwente.nl/en/publications/burning-water-the-water-footprint-of-biofuel-basedtransport. Groningen: UNESCO-IHE. Research Report Series No. 44.
- Guo, M., Song, W., and Buhain, J. (2015). Bioenergy and Biofuels: History, Status, and Perspective. *Renew. Sustain. Energ. Rev.* 42, 712–725. doi:10.1016/ j.rser.2014.10.013
- Hernández, F. (2010). Análisis técnico, económico y medioambiental de los potenciales sustitutos de los hidrocarburos en el mercado español de los combustibles para automoción. Madrid, Spain: Universidad Politécnica de Madrid. [dissertation/Ph.D.'s thesis]. [España].
- ISO 14040 (2006). Environmental Management Life Cycle Assessment-Principles and Framework. Available at: https://www.iso.org/standard/37456.html (Accessed December 12, 2020).
- ISO 14044 (2006). Environmental Management Life Cycle Assessment -Requirements and Guidelines. Available at: https://www.iso.org/standard/ 38498.html (Accessed December 12, 2020).
- Jacob, A., Ashok, B., Alagumalai, A., Chyuan, O. H., and Le, P. T. K. (2021). Critical Review on Third Generation Micro Algae Biodiesel Production and its Feasibility as Future Bioenergy for IC Engine Applications. *Energ. Convers. Manage.* 228 (2), 113655. doi:10.1016/j.enconman.2020.113655
- Kalnes, T., Marker, T., and Shonnard, D. R. (2007). Green Diesel: a Second Generation Biofuel. Int. J. Chem. React. Eng. 5 (1). doi:10.2202/1542-6580.1554
- Kumar, V., Sindhu, R. K., and Kumar, S. (2018). Comparative Analysis of green Diesel versus Petro-Diesel in Compression Ignition Engine. *Biosci. Biotech. Res. Comm.* 11, 128–135. doi:10.21786/bbrc/11.1/18
- Méndez, C. (2019). Refinación de aceite crudo de palma acondicionado como carga a un proceso de hidrodesoxigenación (HDO). Mexico City: Instituto Mexicano del Petróleo. [dissertation/master's thesis]. [México].

- Mesa, H., and Piñeros, L. (2018). Fabricación y montaje de los equipos para una planta extractora de aceite de palma. Colombia: Universidad Piloto de Colombia. [dissertation/master's thesis]. [Colombia].
- Mortimer, N. D., Elsayed, M. A., and Horne, R. E. (2004). *Energy and Greenhouse Gas Emissions for Bioethanol Production from Wheat Grain and Sugar Beet.* January: Final Report for British Sugar plc. Report No. 23/1.
- Mukhopadhyay, P., and Chakraborty, R. (2021). LCA of Sustainable Biodiesel Production from Fried *Borassus Flabellifer* Oil in Energy-Proficient Reactors: Impact Assessment of Multi Fuel-Additives on Pour point, NOx and Engine Performance. *Sustainable Energ. Tech. Assessments* 44, 100994. doi:10.1016/ j.seta.2021.100994
- Nanaki, E. A., and Koroneos, C. J. (2012). Comparative LCA of the Use of Biodiesel, Diesel and Gasoline for Transportation. J. Clean. Prod. 20 (1), 14–19. doi:10.1016/j.jclepro.2011.07.026
- Nucci, B., Puccini, M., Pelagagge, L., Vitolo, S., and Nicolella, C. (2014). Improving the Environmental Performance of Vegetable Oil Processing through LCA. J. Clean. Prod. 64, 310–322. doi:10.1016/j.jclepro.2013.07.049
- Ornelas-Ruiz-, P. (2021). Data from: Servicio de Información Agroalimentaria y Pesquera, Gobierno de México. Available at: https://www.gob.mx/siap (Accessed December 12, 2020).
- Parajuli, R., Dalgaard, T., and Birkved, M. (2018). Can Farmers Mitigate Environmental Impacts through Combined Production of Food, Fuel and Feed? A Consequential Life Cycle Assessment of Integrated Mixed Crop-Livestock System with a green Biorefinery. *Sci. Total Environ.* 619-620, 127–143. doi:10.1016/j.scitotenv.2017.11.082
- Peiró, L. T., Lombardi, L., Méndez, G. V., and Durany, X. G. (2010). Life Cycle Assessment (LCA) and Exergetic Life Cycle Assessment (ELCA) of the Production of Biodiesel from Used Cooking Oil (UCO). *Energy* 35 (2), 889–893. doi:10.1016/j.energy.2009.07.013
- Pfister, S., Koehler, A., and Hellweg, S. (2009). Assessing the Environmental Impacts of Freshwater Consumption in LCA. *Environ. Sci. Technol.* 43, 4098–4104. doi:10.1021/es802423e
- Piemonte, V., Di Paola, L., and Russo, V. (2014). An LCA Study on Feedstocks and Processes for Biofuels Production. *Chem. Eng. Trans.* 37, 517–522.
- Ramírez-Verduzco, L. F., and Hernández-Sánchez, M. J. (2020). Blends of Green Diesel (Synthetized from Palm Oil) and Petroleum Diesel: A Study on the Density and Viscosity. *Bioenerg. Res. In press.* doi:10.1007/s12155-020-10183-y
- Sampattagul, S., Suttibut, C., and Kiatsiriroat, T. (2009). LCA/LCC of Jatropha Biodiesel Production in Thailand. Int. J. Renew. Energ. 4, 33–42. doi:10.14456/iire.2009.1
- Sandoval, A. (2011). Data from: Paquete tecnológico palma de aceite: Establecimiento y Mantenimiento. Available at: https://franciscodelgado. tripod.com/palmamexico.pdfSAGARPA. Centro de Investigación Regional Pacífico Sur
- Sandoval-Esquivez, A. (2011). Data from: Paquete tecnológico palma de aceite (Elaeis guinnensis jacq.) Producción. SAGARPA. Centro de Investigación Regional

Pacífico Sur https://docplayer.es/10763640-Produccion-de-planta-paquete-tecnologico-palma-de-aceite-elaeis-guinnensis-jacq-paquete-tecnologico-palma-de-aceite.html.

- Seela, C. R., AlagumalaiPugazhendhi, A. A., and Pugazhendhi, A. (2020). Evaluating the Feasibility of Diethyl Ether and Isobutanol Added Jatropha Curcas Biodiesel as Environmentally Friendly Fuel Blends. Sustain. Chem. Pharm. 18 (7), 100340. doi:10.1016/j.scp.2020.100340
- Soo-Young, N. (2014). Application of Hydrotreated Vegetable Oil from Triglyceride Based Biomass to CI Engines - A Review. *Fuel* 115, 88–96. doi:10.1016/j.fuel.2013.07.001
- Sotelo-Boyas, R., Liu, Y., and Minowa, T. (2011). Renewable Diesel Production from the Hydrotreating of Rapeseed Oil with Pt/Zeolite and NiMo/Al2O3 Catalyst. *Eng. Chem. Res.* 50, 2791–2799. doi:10.1021/ie100824d
- Sun, P., Elgowainy, A., Wang, M., Han, J., and Henderson, R. J. (2018). Estimation of U.S. Refinery Water Consumption and Allocation to Refinery Products. *Fuel* 221, 542–557. doi:10.1016/j.fuel.2017.07.089
- Tabatabaei, M., Aghbashlo, M., Najafi, B., Hosseinzadeh-Bandbafha, H., Faizollahzadeh Ardabili, S., Akbarian, E., et al. (2019). Environmental Impact Assessment of the Mechanical Shaft Work Produced in a Diesel Engine Running on Diesel/biodiesel Blends Containing Glycerol-Derived Triacetin. J. Clean. Prod. 223, 466–486. doi:10.1016/ j.jclepro.2019.03.106
- Uctug, G., Modi, D. N., Modi, D. N., and Mavituna, F. (2017). Life Cycle Assessment of Biodiesel Production from Microalgae: A Mass and Energy Balance Approach in Order to Compare Conventional with In Situ Transesterification. *Ijcea* 8, 355–356. doi:10.18178/ijcea.2017.8.6.683

Conflict of Interest: The authors declare that the research was conducted in the absence of any commercial or financial relationships that could be construed as a potential conflict of interest.

Publisher's Note: All claims expressed in this article are solely those of the authors and do not necessarily represent those of their affiliated organizations, or those of the publisher, the editors and the reviewers. Any product that may be evaluated in this article, or claim that may be made by its manufacturer, is not guaranteed or endorsed by the publisher.

Copyright © 2021 Arguelles-Arguelles, Amezcua-Allieri and Ramírez-Verduzco. This is an open-access article distributed under the terms of the Creative Commons Attribution License (CC BY). The use, distribution or reproduction in other forums is permitted, provided the original author(s) and the copyright owner(s) are credited and that the original publication in this journal is cited, in accordance with accepted academic practice. No use, distribution or reproduction is permitted which does not comply with these terms.