#### Check for updates

#### OPEN ACCESS

EDITED BY Orsolya Valkó, Hungarian Academy of Sciences, Hungary

#### REVIEWED BY Lukasz Luczaj, University of Rzeszow, Poland Emin Ugurlu, Bursa Technical University, Türkiye

\*CORRESPONDENCE Carlos Cédric Ahoyo Mahoyocarlos@gmail.com

#### SPECIALTY SECTION

This article was submitted to Plant Conservation, a section of the journal Frontiers in Conservation Science

RECEIVED 19 December 2022 ACCEPTED 15 February 2023 PUBLISHED 24 March 2023

#### CITATION

Ahoyo CC, Salako KV, Houéhanou TD, Montcho I, Glèlè Kakaï RL and Houinato MRB (2023) Sociodemographic, environmental and biological factors affecting uses of plants from open ecosystems: Insights for improved livelihoods and biodiversity conservation. *Front. Conserv. Sci.* 4:1127567. doi: 10.3389/fcosc.2023.1127567

#### COPYRIGHT

© 2023 Ahoyo, Salako, Houéhanou, Montcho, Glèlè Kakaï and Houinato. This is an open-access article distributed under the terms of the Creative Commons Attribution License (CC BY). The use, distribution or reproduction in other forums is permitted, provided the original author(s) and the copyright owner(s) are credited and that the original publication in this journal is cited, in accordance with accepted academic practice. No use, distribution or reproduction is permitted which does not comply with these terms.

## Sociodemographic, environmental and biological factors affecting uses of plants from open ecosystems: Insights for improved livelihoods and biodiversity conservation

Carlos Cédric Ahoyo<sup>1\*</sup>, Kolawolé Valère Salako<sup>2</sup>, Thierry Dehouegnon Houéhanou<sup>3</sup>, Immaculée Montcho<sup>1</sup>, Romain Lucas Glèlè Kakaï<sup>2</sup> and Marcel Romuald Benjamin Houinato<sup>1</sup>

<sup>1</sup>Laboratory of Applied Ecology, Faculty of Agronomic Sciences, University of Abomey-Calavi, Cotonou, Benin, <sup>2</sup>Laboratoire de Biomathématiques et d'Estimations Forestières, Faculté des Sciences Agronomiques, Université d'Abomey-Calavi, Cotonou, Benin, <sup>3</sup>Laboratory of Ecology, Botany and Plant Biology, Faculty of Agronomy, University of Parakou, Parakou, Benin

The sustainable management of open ecosystems requires the committed participation of the neighboring people. Attention should be given to plant species ecology, which conditions the rate of vegetation growth. Sociocultural and ecological factors contribute to both the loss and the conservation of fragile ecosystems. Owing to the importance of traditional medicine in Benin, a focus has been made on the selection of species in this field as a case study for highlighting the factors that drive the selection of plant species in Benin. Further inferences highlight the conservation status of the selected woodlands and savannas. The study assessed the effects of people's sociodemographic status and species' ecological parameters on the variation in people's knowledge associated with species' usefulness in traditional medicine in Benin. An ethnobotanical survey was conducted through semi-structured individual interviews with 590 specialists in traditional medicine. A conditional inference tree model was combined with a generalized linear model to determine the factors associated with traditional medicinal knowledge (TMK). It was found that TMK varied with informant ethnicity, source of knowledge, membership position, age, instruction level, and professional activity. As for the ecological and species accessibility factors, phytodistrict, mode of reproduction of the species, reasons for the species' disappearance, availability, and conservation status influenced TMK. When combining the two categories of factors, phytodistrict, habitat of species conservation, source of knowledge, and membership position of the informants were highlighted as the principal factors that influenced TMK. These identified factors should be integrated into a comprehensive management plan for TMK conservation and biodiversity management, and the sustainable use of savanna resources. Through this, sustainable management of open ecosystems, resulting in biodiversity conservation, livelihood improvement, and climate

change mitigation, will be achieved. Such a plan should be based on the mix of ethnicities and the diversity of the species' habitat in each phytodistrict.

KEYWORDS

open ecosystems management, traditional medicine, knowledge source, phytodistrict, species availability

#### 1 Introduction

Plants hold an important place in human life, considering their numerous uses in food, medicine, culture, agroforestry, and technology (Goussanou et al., 2011; Mangambu et al., 2012). In developing countries, alongside agriculture, breeding animals, and fishing, the harvesting of non-woody forest products is an important income source for rural communities (Salhi et al., 2010; Allabi et al., 2011; Aniruddha and Ghosh, 2011). In developing countries, 22%-28% of household income comes from forests (Pouliot and Treue, 2013; Angelsen et al., 2014). Traditional medicine, i.e., the consumption of plants with little or no processing for the purpose of wellbeing, is of great importance in such countries. According to the World Health Organization (WHO), an estimated 3.5 billion people in such countries depend on medicinal plants as part of their primary healthcare (Balick and Cox, 1996). Thus, plants can be viewed as cultural and economic markers of human history (Kamari et al., 2009; Chibembe et al., 2015). For centuries, breeders and healers have accumulated ethnobotanical knowledge to take care of themselves and their animals. They use plants to treat pains and injuries (Benkhnigue et al., 2011). This knowledge has been orally transmitted through society and remains a specific social group patrimony (Tamboura et al., 1998). Each community has its own traditional medicine. Today, the transmission of endogenous knowledge is threatened by globalization, modernization, and market integration (Aswani et al., 2018). This knowledge is also being eroded by the decline of custodians of indigenous knowledge and the lack of interest from the younger generation in this knowledge (Brouwer et al., 2005). The gradual loss of traditional medicinal knowledge has intensified the harvesting of plants, thus threatening them (Tuttolomondo et al., 2014). Worldwide, sociocultural factors have been shown to influence traditional medicinal plant knowledge (Dapar et al., 2020). Indeed, the societal gaps caused by these factors may result in the disappearance of traditional knowledge and practices.

In Benin, some studies have shown that age is among the sociocultural factors that positively influence traditional knowledge (Assogbadjo et al., 2011; Gouwakinnou et al., 2011). Some studies report that a person's knowledge peaks in their sixties (a curve with its maximum during a person's sixties) (Kang et al., 2013). In contrast, other studies (e.g. Dassou, 2014) have reported a negative influence of age, indicating that the sociocultural factors contributing to traditional knowledge conservation may vary depending on context. Profession and sex were also found to have

a significant effect on local people's knowledge about plant use, and no significant effects were found for income level, education, and residency status (Byg and Balslev, 2004).

In general, ethnobotanical knowledge is influenced by sociocultural and ecological factors. Concerning sociocultural factors, the main factors highlighted in studies are ethnicity, age, sex, religion, instruction level, geographic position, and profession (Houehanou et al., 2011; Beltrán-Rodríguez et al., 2014; Ahoyo et al., 2018). Sociodemographic attributes are often correlated to local knowledge of plants' uses (Albuquerque et al., 2011; Hanazaki et al., 2013; Gaoué et al., 2017). On the other hand, the plants used by a community also depend on some biological (e.g., specific medicinal properties) and ecological (e.g., growth forms) factors (Akerreta et al., 2007). The most accessible and available plants seem to be better known and hence used more frequently (Nzuki, 2016). The availability hypothesis states that plants are used for medicine owing to their greater accessibility or local abundance (Voeks, 2004; Albuquerque, 2006). "Availability" can include the physical distance from a home or community to the location where the plant grows in the wild, its seasonality, abundance, and price, and access to markets, gardens, or natural areas where the plant is found (Albuquerque, 2006; Estomba et al., 2006). The resource-use behavior by local people is often ecologically driven, based on the abundance of resources (Low, 1996). Ecological disturbances are influenced by climate variation (Jhariya and Yadav, 2018). Looking at this through an ecological stoichiometry lens, some researchers (Van de Waal et al., 2018) propose that humans tend to select the highly qualitative plants that could be the easiest to find. Therefore, a plant's versatility and usefulness increase the threat to it, and this problem is worsening owing to the delayed growth of plants. The vegetation patches in Benin, comprising woodlands and savannas, are currently facing severe upheavals from global changes and the factors cited above. Traditional medicine is a wide field for the evidence of anthropogenic pressure on species in Africa, hence sharpening the vegetation patches.

To better understand the relationship between humans and plants in traditional medicine, researchers have developed a quantitative approach for such ethnopharmacological study, measuring values and indices to quantify the relationship (Reyes-García et al., 2006; Tardio and Pardo-de-Santayana, 2008; Bussmann et al., 2016).

In this context, this paper assessed the importance of species' usefulness and ecology in their selection for traditional medicine. People's sociodemographic factors and environmental factors were linked to traditional medicinal knowledge (TMK). Specifically, the study addresses the following questions:

- -What are the sociodemographic and ecological factors that influence TMK in Benin?
- -Does species accessibility increase ethnomedicinal use?

Owing to the importance of traditional medicine in Benin for people's wellbeing (both in terms of health and income generation), this study focuses on plants used in traditional medicine. Further inferences highlight the conservation status of the selected woodlands and savannas.

### 2 Materials and methods

#### 2.1 Study area

The study was carried out in Benin, which is located between 6° 30'N and 12°30'N and 1°'E and 3°40'E and covers 114,763 km<sup>2</sup>. The human population is about 12,909,041, of which 51.2% are women. This population's annual growth rate is 3.5% [National Institute of Statistics and Economic Analysis (INSAE, 2016), 2016]. The annual rainfall ranges from 900 mm to 1,300 mm, forming three climatic zones (Guineo-Congolese, Sudano-Guinean, and Sudanian) split into 10 phytogeographical districts (Figure 1). The phytodistricts correspond to the smallest floristic and climatic units encountered in each climatic zone (Adomou, 2005; Adomou et al., 2011). Each climatic zone has a human population comprising multiple ethnicities, and each of them holds several specifics habits. In rural areas, where farming is the primary activity, modern healthcare services are lacking and plant species are mostly used to treat diseases. Indigenous people use traditional medicine knowledge (TMK) to maintain their health systems. TMK has been crucial for centuries and is at present because many people in African rural communities have limited access to modern medicines, owing to their high cost and the increasing circulation of fake drugs in Africa (Klein, 2019; Vorrath and Voss, 2019). The knowledge of medicinal plant uses and practices seems greater among the older generations than the younger generations. Indeed, ethnomedicinal knowledge often increases with age, and the elders have more accumulated indigenous knowledge of medicinal plants than the younger generation (Abebe and Teferi, 2021).

#### 2.2 Sampling and data collection

A total of 590 informants ranging from 22 to 96 years old were interviewed, 11% of whom were women. The data collection focused on the sociodemographic characteristics of informants as well as ecological factors. The sociodemographic characteristics recorded comprised sex, ethnicity, age, level of education, marital status, household status, knowledge source, and primary activity (Table 1).

Regarding the species' ecological factors, species accessibility and ecology were considered. Species accessibility comprised the selling of its organs (availability on market: abundant, moderate, scarce), cost of its organs (free, moderate, expensive, very expensive), number of used parts (single or several), and reasons for the species' disappearance [agriculture, medicinal overexploitation, technology, witchcraft (evil spirits)]. Ecological factors concerned ecological availability (abundant, moderate, scarce), habitat (forest, fallow, farm, home, or garden), conservation difficulty (easy or hard), and reproduction mode (slipping, seedling, rooting, or young plant).

#### 2.3 Data analysis

To quantify the TMK held by each informant, an Ethnomedicinal Knowledge Index (EKI), adapted from Bennett

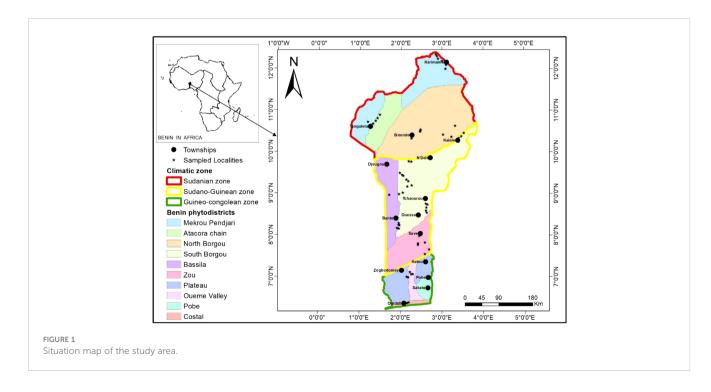


TABLE 1 Phytodistricts and informants sociodemographic characteristics.

Factors and modalities	Informants ( <i>n</i> )
Phytodistrict	
Coastal	24
Pobe	41
Oueme Valley	33
Plateau	73
Zou	25
South Borgou	63
Bassila	118
North Borgou	51
Atacora Chain	109
Mekrou-Pendjari	53
Sex	
Female	64
Male	526
Age	
Young	112
Older	225
Elder	253
Instruction level	
Illiterate	473
Primary	67
Secondary	50
Marital status	
Single	22
Monogamous	422
Polygamous	3
Divorced/widower	143
Household status	
Household chief	560
Conjoint	4
Grand parent	9
Child	17
Knowledge source	
Training	10
Father/mother	429
Spouse	6
Dream	11
Grandparent	80

(Continued)

TABLE 1 Continued

Factors and modalities	Informants ( <i>n</i> )
Uncle/aunt	54
Main activity	
Healer	313
Breeder	146
Medicinal plant seller	131
Ethnicity	
Adja–Ayizo–Tori	13
Bariba	43
Biali–Boo–Pila–Pila–Yom	22
Dendi	12
Fon-Goun	70
Gando-Gourmaché-Wama	20
Ifè	52
Isha–Lokpa	17
Mahi	25
Nago-Yoruba	122
Peuhl	161
Xoli	33

and Prance's (Bennett and Prance, 2000) relative importance index, was used and defined as follows:

#### EKI = (NBS + NP)/2

where NBS = NBS<sub>i</sub>/NBS<sub>t</sub> and NP = NP<sub>i</sub>/NP<sub>t</sub>. NBS is the relative number of body systems. It was computed by dividing the number of body systems cited by informant *i* (NBS<sub>i</sub>) by the total number of cited body systems by all informants (NBS<sub>t</sub>). NP is the number of pharmacological properties. It was computed by dividing the number of pharmacological properties cited by a given informant (NP<sub>i</sub>) by the total number of pharmacological properties cited by all informants (NP<sub>t</sub>).

Descriptive statistics were used to describe TMK's relationship with the sociodemographic and ecological characteristics of the informant's area. To identify the socioeconomic and ecological factors that most influenced TMK, a conditional inference tree model was produced with "party" (Hothorn et al., 2006) and "strucchange" (Zeileis et al., 2002) packages on the matrix of sociodemographic and ecological factors (Table 1) and EKI as a response variable. A first conditional inference tree model was generated with the sociodemographic factors sex, age, instruction level, marital status, household status, knowledge source, main activity, and ethnicity. The significance of influencing factors was also examined with a generalized linear model (GLM). A second conditional inference tree model was tested that included both sociodemographic and ecological factors. This allowed us to consider possible confounding effects that might not have been caught with the individual models (i.e., the sociodemographic factors model and ecological factors model).

The medicinal species considered in the study comprised 116 woody species belonging to 90 genera and 34 families. The predominant families were Leguminosae (28 species), Moraceae (11 species), Rubiaceae (nine species), and Combretaceae (nine species) (Table 2). The Angiosperm Phylogeny Group IV (APG IV) classification of flowering plants was used to classify the species within families. Voucher specimens were also set for species identification with the help of experts from the National Herbarium, University of Abomey-Calavi (Ahoyo et al., 2021).

All statistical analyses were done with R statistical freeware (R Core Team, 2017).

#### **3** Results

### 3.1 Ethnomedicinal knowledge variation with sociodemographic factors

### 3.1.1 Descriptive statistics on sociodemographic factors

Ethnomedicinal knowledge varied with sociodemographic factors (Figure 2). EKI score varied significantly with informant sex (a). Women had higher EKI values than men. Informants with no formal education were more knowledgeable about medicinal plants than informants who had a higher instruction level (c). Medicinal plant sellers also had more medicinal knowledge than healers, breeders, and

TABLE 2	Number	of cited	species.
---------	--------	----------	----------

other groups such as traders, hunters, and craftsmen (e). Concerning marital status (f), EKI values of widowers or divorced were lower than those of monogamous. EKI values were lower than those of polygamists. Household mothers were the most knowledgeable; conversely, children held the least knowledge of medicinal plants (d). EKI scores were higher in informants who received their knowledge from their genitors (vertical transmission) (b).

When the age effect was considered, the maximum knowledge was found among those between 50 and 65 years old, whereas the minimum was among those approximately 65 years old (Figure 3).

### 3.1.2 Pattern effects of sociodemographic factors on ethnomedicinal knowledge

Ethnic group was the main sociodemographic factor influencing EKI (Figure 4: nodes 1 and 3). Two groupings of ethnic groups were first discriminated. Those belonging to the Gourmaché (3), Mahi (4), Fon (7), and Nago (8) groups, totaling 238 informants (node 2), were separated from those belonging to the Yoruba, Boo, Lokpa, Adja, Pila Pila, Ayizo, Goun, Tori, Wama, Biali, Gando (1), Isha (2), Xoli (5), Bariba (6), and Peuhl (9) groups (node 1). The latter grouping was further separated into two groupings: the 52 Bariba informants (6) (node 5), and the remaining 300 informants in node 4. These three groupings of informant ethnicities were delineated according to EKI. EKI values varied from 5 to 8 within the first two groups. On average, the EKI value was 7 for informants in node 2 and 6 for informants in node 4. The last group had an ethnomedicinal knowledge index of approximately 6 (leave 5). Thus, the Gourmaché, Mahi, Fon, and

Family	Genus	Scientific name	Local name(s)	Voucher number	Frequency of citation
Anacardiaceae	Lannea	Lannea acida A. Rich.	Aku (n)	2617	14
		Lannea barteri (Olïv.) Engl.	Zouzou (f)	1528	24
	Ozoroa	Ozoroa insignis Delile	Bourguel/Guru gahi (p)		9
	Sclerocarya	Sclérocarya birrea (A. Rich.) Hochst.	Edi/Eéri (p)	2399	30
	Spondias	Spondias mombin L.	Iyeye/Iyéyé/Ashè/Akiko (n)	823	4
Annonaceae	Annona	Annona muricata L.	Wiglo (f)		31
		Annona senegalensis Pers.	Embo (n)	1996	59
	Uvaria	Uvaria chamae P. Beauv.	Tigéra (b)	372	13
Apocynaceae	Alstonia	Alstonia congensis Engl.	Afa (n)		22
	Rauvolfia	Rauvolfia vomitoria Afzel.	Rèbè (n)		6
	Strophanthus	Strophanthus hispidus DC.	Dina (b)	AAC 208	3
Arecaceae	Borassus	Borassus aethiopum Mart.	Dadoru (b)	4158	1
Bignoniaceae	Crescentia	Crescentia cujete L.	Djilidjalaii (p)		4
	Kigelia	Kigelia africana (Lam.) Benth.	Kpandoro (n)	3178	46
	Newbouldia	Newbouldia laevis (P. Beauv.) Seem.	Akoko (n), Désrégué (f)		22
	Stereospermum	Stereospermum kunthianum Cham.	Ajadin or Ajadè (n)		7
Bixaceae	Cochlospermum	Cochlospermum planchonii Hook. f. ex Planch.	Ajinaku vokanfun		6

#### TABLE 2 Continued

Family	Genus	Scientific name	Local name(s)	Voucher number	Frequency of citation
Boraginaceae	Cordia	Cordia sebestena L.	Cordia (fr)m Kutin (f)		9
Burseraceae	Boswellia	Boswellia dalzielii Hutch.	Anakei (p)		12
	Commiphora	Commiphora africana (A. Rich.) Endl.			6
Cannabaceae	Trema	Trema orientalis (L.) Blume	Afefe (n)	AAC 214	2
Celastraceae	Gymnosporia	Gymnosporia senegalensis (Lam.) Loes.	Guiél gotel (p)		3
Chrysobalanaceae	Maranthes	Maranthes polyandra (Benth.) Prance	Gorodjei (p)	1531	4
Clusiaceae	Garcinia	Garcinia kola Heckel	Atidé hounsa (n)		5
	Symphonia	Symphonia globulifera L. f.			3
Combretaceae	Anogeissus	Anogeissus leiocarpa (DC.) Guill. & Perr.	Agnin (n), Kakira (b)	1053	50
	Combretum	Combretum collinum Fresen.	Gbodomi (n), Gbagobosa (b)	AAC 192	57
		Combretum micranthum G. Don	Kinkéliba (fr)	1226	18
		Combretum nigricans Lepr. ex Guill. & Perr	Akporo (n)		13
		Combretum sericeum G.Don			6
	Guiera	Guiera senegalensis J. F. Gmel.	Gueloki (p)	2560	17
	Pteleopsis	Pteleopsis suberosa Engl. & Diels	Okuu (n)	701	34
	Terminalia	Terminalia avicennioides GuilI. & Perr.	Bêro (b)	AAC 211	20
		Terminalia glaucescens Planch. ex Benth.	Wawo (n)		40
Ebenaceae	Diospyros	Diospyros mespiliformis Hochst. ex A. DC.	Igi odu (n), Wimbu (b)	AAC 195	21
Euphorbiaceae	Bridelia	Bridelia ferruginea Benth.	Kpekpela (b), Woman (n)		4
	Croton	Croton gratissimus Burch.	Ajè kofolé (n)		9
	Jatropha	Jatropha curcas L.	Xoukpoti (f)		11
		Jatropha gossypiifolia L.	Yinkpotin (f), Akpo kpikpa (n)		19
Gentianaceae	Anthocleista	Anthocleista vogelii Planch.	Agbassa/Agbossa (n)		52
Lamiaceae	Vitex	Vitex doniana Sweet	Ognin (n), Akumalakpa (b)	876	7
Lecythidaceae	Napoleonaea	Napoleonaea imperialis P. Beauv.	Abli kpodo (n)		7
Leguminosae	Acacia	Acacia ataxacantha DC.	Sakissoura (b)	AAC 186	16
		Acacia dudgeoni Holland	Patuki (p)		3
		Acacia gourmaensis A.Chev.	Barkey dimi (p)		4
		Acacia nilotica (L.) Delile	Banyi (b)	AAC 187	4
		Acacia senegal (L.) Willd	Kobay/siliyahi (p)		9
		Acacia seyal Delile	Aluki (p)		2
	Afzelia	Afzelia africana Pers.	Akpaka (n), Gbébu (b)	1560	32
	Aganope	Aganope stuhlmannii (Taub.) Adema	Siro (b)	AAC 189	14
	Albizia	Albizia adianthifolia (Schum.) W. Wight	Agla (n)		11
	Burkea	Burkea africana Hook.	Atakpa (n), Aiginru (b)	686	20
	Cassia	Cassia sieberiana DC.	Agbélokokpanron (n)	2299	45
	Daniellia	Daniellia ogea (Harms) Holland	Zaxaya (f)		25
		Daniellia oliveri (Rolfe) Hutch. & Dalziel	Wuya (n), Yanburu (b)	629	16
	Detarium	Detarium microcarpum Guill. & Perr.	Beheru (b), Olo (n)	AAC 194	34

#### TABLE 2 Continued

Family	Genus	Scientific name	Local name(s)	Voucher number	Frequency of citation
		Dialium guineense WiIld.	Oyi (n)		1
	Dichrostachys	Dichrostachys cinerea (L.) Wight & Arn.	Bouiri (p)		2
	Entada	Entada africana GuilI. & Perr.	Wodombou (b)	226	14
	Indigofera	Indigofera prieureana Guill. & Perr.			1
	Isoberlinia	Isoberlinia doka Craib & Stapf	Êkpa (n)	1277	2
	Parkia	Parkia biglobosa (Jacq.) G. Don	Ougba (n), Dumbu (b)	4198	64
	Pericopsis	Pericopsis laxiflora (Baker) Meeuwen	Féréku (b)	1845	21
	Piliostigma	Piliostigma thonningii (Schum.) Milne-Redh.	Tibaklé (p)		72
	Prosopis	Prosopis africana (GuilI. & Perr.) Taub.	Akakayi (n), Soba (b)	1054	31
	Pterocarpus	Pterocarpus erinaceus Poir.	Aikpé (n), Tonan (b)	1690	74
	Senna	Senna siamea (Lam.) H. S. Irwin & Barneby	Kenuma (f), Cassia du Siam (fr)		2
		Senna singueana (Delile) Lock	Ajangbolou (n)		8
	Tamarindus	Tamarindus indica L.	Monsoso (n)	1715	20
Loganiaceae	Strychnos	Strychnos innocua Delile	Mabantaraii (p)	2053	6
		Strychnos spinosa Lam.	Guroku duabu (b)		14
Malvaceae	Adansonia	Adansonia digitata L.			16
	Bombax	Bombax costatum Pellegr. & Vuillet			31
	Ceiba	Ceiba pentandra (L.) Gaertn.	Munoru (b)	1710	25
	Cola	Cola gigantea A. Chev	Xonbo goto (f)	4206	27
		Cola millenii K. Schum.	Alovi aton (f)		27
	Grewia	Grewia mollis Juss.	Dalaii (p)		14
	Sterculia	Sterculia setigera Delile	Aleguiloko (n), Korokoru (b)	AAC 207	11
Meliaceae	Azadirachta	Azadirachta indica A. Juss.	Neem (fr)		39
	Khaya	Khaya senegalensis (Desv.) A. Juss.	Aganwo (n), Kayi (p), Gbira (b)	2436	177
	Pseudocedrela	Pseudocedrela kotschyi (Schweinf.) Harms	Tchaguidi (n), Bisisumbu (b)	834	47
Moraceae	Antiaris	Antiaris toxicaria Lesch.	Goxo (f)	B163	7
	Ficus	Ficus exasperata Vahl	Gadu (b), Ikpi (n)		8
		Ficus glumosa DeliIe	Gakunoku (b)	AAC 197	6
		Ficus platyphylla Delile			1
		Ficus polita Vahl			1
		Ficus sur Forssk.	Rimatabetchei (p)	AA 6741	8
		Ficus sycomorus L.	Hibi (p)		17
		Ficus trichopoda Baker	Xon ti kokoé (n)	994	13
		Ficus vallis-choudae Delile	Okpoto (n)	2380	10
	Treculia	Treculia africana Decne. ex Trécul	Azongbo (f)		20
Myrtaceae	Psidium	Psidium guajava L.			1
	Syzygium	Syzygium guineense (Willd.) DC.	Waa wasou (n)	3350	4
Ochnaceae	Lophira	Lophira lanceolata Tiegh. ex Keay	Okpaha (n), Wawura (b)	518	45
Olacaceae	Ximenia	Ximenia americana L.	Samnourou (b)	AAC 217	21

y of citatior

Zygophyllaceae

Family	Genus	Scientific name	Local name(s)	Voucher number	Frequency
Opiliaceae	Opilia	<i>Opilia amentacea</i> Roxb.			1
Phyllanthaceae	Flueggea	Flueggea virosa (Roxb. ex Willd.) Royle	Chan'chala		16
	Hymenocardia	Hymenocardia acida Tul.	Ehunkpo (n), Sinman (b)		51
	Phyllanthus	Phyllanthus reticulatus Poir.	Iranjé (n)		2
	Uapaca	Uapaca heudelotii Baill.	Akou (n)		12
		Uapaca togoensis Pax	Faru (b)	AAC 215	7
Polygalaceae	Securidaca	Securidaca longipedunculata Fresen.	Ikpata (n), Sonuan (b)	196	15
Rubiaceae	Crossopteryx	<i>Crossopteryx febrifuga</i> (Afzel. ex G. Don) Benth.	Nyan hili (n)	AA 6740	15
	Gardenia	Gardenia erubescens Stapf & Hutch.	Dan (b)	AAC 200	12
		Gardenia ternifolia Schumach. & Thonn.	Kikiba (n), Dahiru (b)	AAC 201	33
	Mitragyna	Mitragyna inermis (Willd.) Kuntze	Kiwu (n)	2089	18
	Morinda	Morinda lucida Benth.	Owouwo (n)		14
	Pavetta	Pavetta corymbosa (DC.) F. N. Williams	Lotou/Lohou (n)		13
		Pavetta crassipes K. Schum.	Maremura (b)		17
	Psychotria	Psychotria psychotrioides (DC.) Roberty	Atèwo méré (n)		4
	Sarcocephalus	Sarcocephalus latifolius (Sm.) E. A. Bruce	Igbessi (n), Monganru (b)	AA 6739	85
Sapindaceae	Blighia	Blighia sapida K. D. Koenig	Djérébu (b)	872	14
	Lecaniodiscus	Lecaniodiscus cupanioides Planch. ex Benth.	Hlihon/Ayin (n)		12
Sapotaceae	Vitellaria	Vitellaria paradoxa C. F. Gaertn.	Emin (n), Sumbu (n), Caréhi (p)	1806	55
Ulmaceae	Holoptelea	Holoptelea grandis (Hutch.) Mildbr.	Sayo (n)	AAC 203	7

Emi/Ugo (f)

#### TABLE 2 Continued

Legend of local names of species. n, Nagot; f, Fongbé; p, Fulani; b, Bariba; fr, French.

Balanites

Nago were the most knowledgeable in ethnomedicine plant use in Benin among those cited above.

Balanites aegyptiaca (L.) Delile

The summary of the GLM showed that ethnic group, age, and instruction level had a significant effect on EKI value. The informants' activity [e.g., breeder vs. other than first plant users (p = 0.041)], the source of their knowledge [e.g., friends (p = 0.008), training (p = 0.02), and parents: father/mother (p = 0.045)compared with other sources such as grandparent, uncle, and aunt as the reference level], and their membership [communal vs. departmental/national (p = 0.000)] also contributed to differences in knowledge. Likewise, some of the above factors also had a significant effect on ethnomedicinal knowledge. This was the case for the interactions between sex and membership [e.g., male: communal (p = 0.032)], marital status and membership [e.g., monogamic: communal (p = 0.011) or divorced/widower: communal (p = 0.043)], marital status and activity [e.g., monogamic: healers (p = 0.029)], and source of knowledge and membership [e.g., friends: communal (p = 0.015) or parents (father/ mother): communal (p = 0.006)] (Table 3).

Thus, the knowledge index seems to decrease with the instruction level. Considering activity, the healers gathered the most knowledge, followed by breeders and plant sellers. Considering knowledge source, the healers who received their knowledge from their grandparents had the highest ethnomedicinal knowledge index. Regarding the membership situation, the most knowledgeable healers were involved in departmental or national associations.

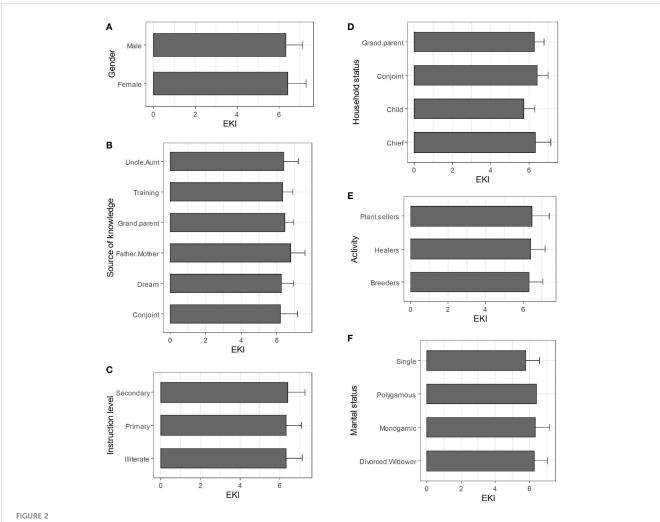
2575

7 8

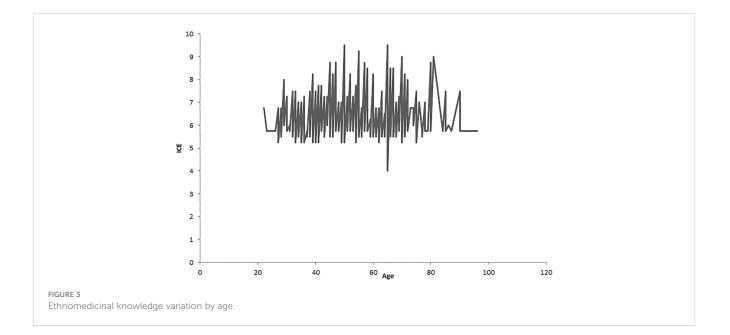
#### 3.2 Effects of plant ecological factors on ethnomedicinal knowledge

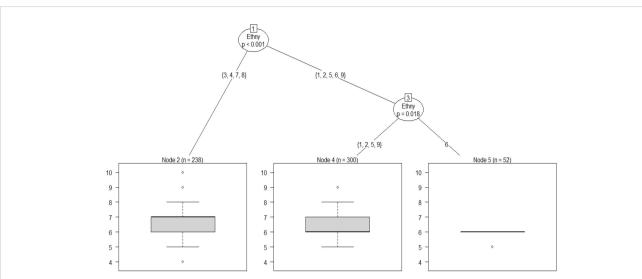
#### 3.2.1 Descriptive statistics on ethnomedicinal knowledge by plant ecological factors

Unavailable species were the least known in ethnomedicine (Figure 5A). In addition, people who often used several parts of the species appeared more knowledgeable than those who regularly used single parts of the same species (Figure 5E). The reasons for species disappearance could also lead to a variation in ethnomedicinal knowledge: species that had less availability owing mainly to their medicinal purposes appeared to be better known than those that were unavailable owing to agricultural use or witchcraft or serving of residency to evil spirits (Figure 5F). Regarding the trade of medicinal species, ethnomedicinal knowledge associated with the most available species at markets



Ethnomedicinal knowledge variation by sociodemographic factors. (A) gender; (B): knowledge source; (C): education; (D): household status; (E): activity; (F): marital status.





#### FIGURE 4

Inference trees showing the effects of sociodemographic factors on ethnomedicinal knowledge. 1: Yoruba, Boo, Lokpa, Adja, Pila Pila, Ayizo, Goun, Tori, Wama, Biali, Gando; 2: Isha; 3: Gourmaché; 4: Mahi; 5: Xoli; 6: Bariba; 7: Fon; 8: Nago; and 9: Peuhl.

TABLE 3	Generalized linear mode	l (GLM) output of the effects	of sociodemography on ethno	medicinal knowledge.
---------	-------------------------	-------------------------------	-----------------------------	----------------------

Factor	Estimate	Standard error	t value	Probability (> t )
Intercept	7.879	0.684	11.520	< 2e-16***
Sex (female is the reference level)	-0.430	0.419	-1.024	0.306
Ethnic group (Yoruba/Boo/Lokpa/Adja/Pila Pila/	Ayizo/Goun/Tori/Wama/E	Biali/Gando is the reference lev	vel)	1
Isha/Dendi	0.294	0.203	1.450	0.148
Gourmaché	-0.804	0.863	-0.932	0.352
Mahi	1.362	0.516	2.643	0.008**
Xoli	0.184	0.634	0.291	0.771
Bariba/Ifè	0.373	0.497	0.750	0.454
Fon	0.986	0.506	1.948	0.052
Nago	1.055	0.457	2.308	0.021*
Peuhl	0.203	0.168	1.212	0.226
Age	-0.008	0.004	-1.977	0.049*
Instruction	-0.594	0.273	-2.173	0.030*
Activity (other activity not fundamentally linked	to plant use is the refer	ence level)		
Plant seller	-1.533	1.084	-1.414	0.158
Breeder	-0.797	0.389	-2.051	0.041*
Healer	-0.527	0.328	-1.609	0.108
Marital status (single is the reference level)	-			1
Monogamous	-0.004	0.440	-0.009	0.993
Divorced/widower	-0.096	0.455	-0.210	0.834
Polygamous	1.034	1.086	0.953	0.341
Knowledge source (other sources such as grand	dparent, uncle, and aunt	is the reference level)		
Friends	-0.606	0.228	-2.656	0.008**

#### TABLE 3 Continued

Male: Gournaché1.1780.8851.3310.183Male: Mahi-1.0430.547-1.9050.057Male: Xoli0.0100.6590.0150.988Male: Koli-0.6960.523-1.3290.184Male: Fon-0.3030.525-0.5760.093Male: Nago-0.8040.477-1.6850.093Male: communal0.1020.4712.1460.032*Age: instruction0.0080.041.7590.079Age: activity-0.0250.0171.4160.157Age: plant seller0.0250.0711.8800.0611.391Age: healer0.0260.0711.8800.0611.313Instruction: plant seller0.0230.0611.5060.133Instruction: plant seller1.2931.3290.8130.314Instruction: header0.3400.5910.81610.354Monogamic: communal1.3940.5412.5620.01*Invorcel/vidower: communal1.2620.5410.320.31*	Factor	Estimate	Standard error	t value	Probability (> t )
Name1.74083-011043Methership (departmental/national is the "Level"Commail-27970.797-78740.707Iacl-0.010.797-78740.707ScentrySecentryMale Garmafia1.780.8451.3130.813Male Math-0.010.8970.9150.814Male Math0.010.8910.1310.814Male Math-0.060.231-1.3920.814Male Name-0.060.2130.4140.821Male Name-0.020.010.120.120.12Male Name-0.020.010.120.120.12Male Name-0.020.010.120.120.12Male Name-0.020.010.120.120.12Male Name-0.020.010.120.120.12Male Name-0.020.010.120.120.12Male Name-0.020.010.120.120.12Male Same-0.020.020.020.020.02Male Same-0.020.020.020.020.02Male Same-0.020.020.020.020.02Male Same-0.020.020.020.020.02Male Same-0.020.020.020.020.02Male Same-0.020.020.020.020.02Marca Same-0.020.020.02	Dream	-0.309	0.179	-1.727	0.085
Membership (departmental/national is the elevelCommunal-27970,39-5,7110,000***Local-0.900,0100,0200,765Scetericty0,0100,8500,3130,813Male Gommachie1,0320,4570,9570,857Male Mafi-0,0300,4570,9150,857Male Mafi-0,0600,232-0,2590,857Male Mafi-0,0310,252-0,2500,857Male Mago-0,0310,217-0,8500,931Male Mago-0,0310,217-0,8500,931Male Mago-0,0310,217-0,8500,931Male Mago-0,0310,217-0,8500,931Male Mago-0,0310,217-0,8500,931Male Mago-0,0310,017-0,8500,931Male Mago-0,0310,017-0,8500,931Male Mago-0,0310,0171,8160,931Male Mago-0,0310,0171,8160,931Age Inder-0,0210,0170,9310,931Magnetor Mago-0,0310,0210,9310,931Marcal Mago-0,0310,9310,9310,931Marcal Magnetor-0,2310,9310,9310,931Marcal Magnetor-0,2310,9310,9310,931Magnetor Magnetor-0,3310,9310,9310,931Marcal Magnetor-0,3310,9310,9310,931<	Training	-0.891	0.382	-2.330	0.020*
Command-2.7970.799.5.7810.000°Local-0.3010.0070.4990.630Sec:ethnicy </td <td>Parents: father/mother</td> <td>-1.174</td> <td>0.583</td> <td>-2.011</td> <td>0.045*</td>	Parents: father/mother	-1.174	0.583	-2.011	0.045*
Iad0.9310.970.9390.939SecentricyMak Gormachi1.1750.8513.1310.431Mak Gormachi1.0300.4720.0510.97Mak Sal0.1010.570.9810.1510.981Mak Sal0.6020.2320.3230.3210.162Mak Sap0.3040.4720.8320.3210.321Mak Sap0.8420.4720.8520.3210.321Mak Sap0.8420.4720.8520.3210.321Mak Sap0.8420.4720.8520.3210.321Mak Sap0.8320.4720.8520.3210.321Macomal0.8420.4720.8520.3210.321Macomal0.8320.1720.1720.1720.172Age Iarly0.1320.1720.1720.1720.172Age Iarly0.1320.1220.1220.1220.122Age Iarly0.1320.1220.1220.1220.122Age Iarly0.1420.1220.1220.1220.122Age Iarly0.1420.1220.1220.1220.122Age Iarly0.1420.1220.1220.1220.122Age Iarly0.1420.1220.1220.1220.122Age Iarly0.1420.1220.1220.1220.122Age Iarly0.1420.1420.1420.1420.142Age Iarly0.142	Membership (departmental/national is the refe	rence level)	-		1
See:ethiclyInitial set of the	Communal	-2.797	0.739	-3.781	0.000***
Mater Gormaché1.780.881.530.83Male Mail-1.040.47-1.050.697Male Mail0.0100.590.150.88Male Mail-0.660.22-1.290.14Male Ro-0.300.25-0.570.85Male Ro0.800.77-1.680.87Male Romanal0.800.77-1.680.87Mate command0.800.77-1.680.87Age and Command0.800.77-1.680.87Age and Command0.800.770.870.87Age and Command0.810.770.810.81Age and Command0.810.810.810.81Age and Command0.810.810.810.81Age and Command0.810.810.810.81Age and Command1.810.810.810.81Age and Command1.940.810.810.81And Command1.940.810.810.81And Command1.940.810.810.81Anord Command1.940.810.810.81Anord Command1.940.810.810.81Anord Command1.940.810.810.81Anord Command1.940.810.810.81Anord Command1.940.810.810.81Anord Command1.940.810.810.81Anord Command0.920.81	Local	-0.301	1.007	-0.299	0.765
Mak Mai-104647-105647Mak Mai0.010.990.910.98Mak Ra-0.060.32-1.320.41Mak Ra-0.300.25-0.560.32Mak Rap-0.000.77-1.680.02Mak Rap0.000.010.020.02Mak Rap0.020.010.020.02Mak Rap0.020.010.020.02Age Mard0.020.010.020.02Age Mard0.020.020.020.02Age Mard	Sex: ethnicity				
Mak: Xoii0.0100.6590.0150.88Mak: Koii0.6960.53-1.3290.84Mak: Nago-0.3010.52-0.5760.57Mak: Nago-0.8840.471-1.4830.03Mak: Nago0.080.041.790.03Age: instruction0.080.041.790.03Age: shartaction0.020.011.860.17Age: shartaction0.020.011.860.16Age: shartaction0.020.071.860.16Age: shartaction0.020.071.860.16Age: shartaction0.020.071.860.16Age: shartaction0.020.071.860.16Age: shartaction: plat seller1.930.310.310.31Instruction: plat seller1.930.320.310.31Instruction: shartaction: plat seller1.940.120.120.13Instruction: shartaction: plat seller1.940.120.130.14Instruction: shartaction: plat seller0.340.510.130.14Instruction: shartaction: plat seller0.120.130.140.14Instruction: shartaction: plat seller0.200.510.130.14Instruction: shartaction: plat seller0.940.510.140.14Instruction: shartaction: plat seller0.940.140.140.14Instruction: shartaction: plat seller0.740.160.14	Male: Gourmaché	1.178	0.885	1.331	0.183
Index ife0.6960.520.1290.142Make Ron0.0300.550.570.57Make Nago0.8040.470.4850.03Male command0.000.041.790.03Age: instruction0.000.041.790.07Age: startuton0.020.011.790.07Age: startuton0.020.071.860.17Age: startuton0.020.071.860.17Age: startuton0.020.071.860.17Age: startuton0.020.071.860.17Age: startuton0.020.071.860.17Age: startuton0.020.071.860.17Instruction: plant seller1.930.310.310.31Instruction: breader0.300.990.8510.39Instruction: breader0.300.910.910.91Instruction: breader0.300.120.910.91Instruction: breader0.300.120.920.91Instruction: breader0.300.120.920.92Instruction: breader0.200.120.920.92Instruction: breader0.920.920.920.92Instruction: breader0.940.920.920.92Instruction: breader0.920.920.920.92Instruction: breader0.940.920.920.92Instruction: breader0.94 <td>Male: Mahi</td> <td>-1.043</td> <td>0.547</td> <td>-1.905</td> <td>0.057</td>	Male: Mahi	-1.043	0.547	-1.905	0.057
Mar. Pon0.3030.520.9760.563Mair. Nago0.6400.4770.4500.03Mair. commund0.020.4710.1590.03Age: naturciton0.030.041.7590.07Age: patrateline0.020.0171.8160.05Age: patrateline0.020.071.8160.01Age: header0.020.020.020.020.02Age: header0.020.020.020.020.02Instruction: activity0.020.020.020.020.02Instruction: header0.3400.390.030.020.02Instruction: header0.3400.020.020.020.02Monogamois: header0.3400.240.020.020.02Monogamois: header0.930.540.020.020.02Monogamois: header0.020.020.020.020.02Monogamois: header0.020.020.020.020.02Monogamois: header0.020.020.020.020.02Monogamois: header0.020.020.020.020.02Monogamois: header0.020.020.020.020.02Monogamois: header0.210.210.020.020.02Monogamois: header0.020.020.020.020.02Monogamois: header0.020.020.020.020.02Monogamois:	Male: Xoli	0.010	0.659	0.015	0.988
Mak: Nago0.8040.4770.4850.993Mak: communal10120.4710.1520.032Age: startacion0.0040.7900.7910.791Age: plant seller0.2520.0711.8100.157Age: kreder0.0210.0701.8000.6100.010Age: kreder0.0200.0701.8010.131Age: kreder0.0200.0610.9100.131Age: kreder0.2920.0210.9120.912Instruction: kreder0.2930.2910.9130.913Instruction: kreder0.4040.9210.8120.912Instruction: kreder0.9140.9140.8120.913Instruction: kreder0.9140.9140.8120.914Instruction: kreder0.9140.9140.9140.914Indongamic: communal0.9140.9140.9140.914Indongamous: kreder0.9140.9140.9140.914Indongamous: kreder0.9140.9140.9140.914Indongamous: kreder0.9140.9140.9140.914Indongamous: kreder0.9140.9140.9140.914Indongamous: kreder0.9140.9140.9140.914Indongamous: kreder0.9140.9140.9140.914Indongamous: kreder0.9140.9140.9140.914Indongamous: kreder0.9140.9140.9140.914Indongamous: kreder	Male: Ifè	-0.696	0.523	-1.329	0.184
d od id id id iMale communal1012047114640.032Age: instruction0.0080.0041.7900.797Age: activity0.0250.1711.4160.157Age: blockler0.0120.0070.8800.610Age: blockler0.0260.0260.5660.132Age: blockler0.0300.0610.5610.313Instruction: activity0.9730.3110.512Instruction: breder0.3400.5920.592Instruction: breder0.4620.2920.8510.592Instruction: breder0.4320.5140.5920.11*Instruction: breder1.2620.5140.5220.01*Instruction: breder0.2021.3120.0510.392Instruction: breder0.2020.5140.020.01*Instruction: breder0.2020.5140.020.01*Instruction: breder0.2020.1010.050.98Instruction: breder0.2020.1010.050.91Instruction: breder0.2020.1010.010.11*Instruction: breder0.0210.120.0210.12Instruction: breder0.0210.120.0210.02Instruction: breder0.0210.120.0210.02Instruction: breder0.0210.120.0210.021Instruction: breder0.0210.120.021 <td>Male: Fon</td> <td>-0.303</td> <td>0.525</td> <td>-0.576</td> <td>0.565</td>	Male: Fon	-0.303	0.525	-0.576	0.565
Age instruction000000007Age: activity0025010714160.07Age: plat seller02020.073.800.61Age: breader0.0200.060.000.010.01Age: header0.0200.0200.0200.0200.020Instruction: excivity0.0200.0200.0210.0210.021Instruction: header1.2930.3210.0210.0210.021Instruction: header0.2030.2030.0210.0210.021Instruction: header0.2040.2040.0210.0210.021Monogamic: communal1.3940.5410.2520.011*Monogamous: load0.2040.5140.0210.0210.021Monogamous: loader0.0240.0210.0210.021*0.021*Monogamous: header0.0240.0210.0210.021*0.021*Monogamous: header0.0240.0210.021*0.021*0.021*Monogamous: header0.2100.214*0.021*0.021*0.021*Monogamous: header0.210*0.214*0.021*0.021*0.021*Monogamous: header0.214*0.214*0.021*0.021*0.021*Monogamous: header0.214*0.214*0.021*0.021*0.021*Monogamous: header0.214*0.214*0.021*0.021*0.021*Monogamous: header0.214*0.214*0.021*0.021*0.0	Male: Nago	-0.804	0.477	-1.685	0.093
Age: activityAge: plant seller0.0250.0171.4160.157Age: plant seller0.0120.0071.8800.061Age: healer0.0080.0061.5060.313Instruction: activityInstruction: seller1.2931.3290.9730.331Instruction: breeder0.3400.9900.8510.995Instruction: breeder0.3400.9920.8510.995Instruction: breeder0.3400.9920.8510.995Monogamic: communal1.9440.5442.5620.011*Divorced/widower: communal1.9400.5440.0120.043*Monogamous: local0.0201.3010.1510.988Monogamous: plant seller0.9041.5690.6600.998Monogamous: plant seller0.9041.6130.6090.914*Monogamous: healer0.9140.6130.1600.92*Monogamous: healer0.7490.6130.1690.212*Invored/widower: healer0.7490.6130.1630.161*Monogamous: healer0.7490.6130.1630.161*Invored/widower: healer0.6230.615*0.616*0.616*Invored/widower: healer0.6230.6250.6330.616*Invored/widower: healer0.6230.625*0.6330.616*Invored/widower: healer0.6230.625*0.633*0.616*Invored/widower: healer0.6230.63	Male: communal	1.012	0.471	2.146	0.032 *
Age: plant seller0.0250.0171.4160.157Age: breeder0.0120.0071.8800.061Age: healer0.0800.0601.8800.013Instruction: activity0.0610.0610.0130.017Instruction: glant seller1.2931.2920.9730.331Instruction: breeder0.3400.9990.8510.959Instruction: healer0.2450.1290.8710.017Monogamic: communal1.3940.5442.5620.011*Divorced/vidower: communal1.1260.5540.0150.988Monogamous: local0.0201.3010.0500.988Monogamous: local0.0320.6430.029*0.914Monogamous: healer-0.9041.3690.6600.929*Monogamous: healer-0.3380.6130.21830.029*Monogamous: healer-1.3380.613-1.2070.228Norweldwidower: healer-1.2190.216-1.2070.228Norweldwidower: healer-1.2190.2160.1030.161Triends: communal6.6310.2552.4840.05*Monogamous: healer0.6230.2550.4480.05*Priends: communal0.6230.2550.4030.616Monogamous: healer0.6230.2550.4630.654Monogamous: healer0.6230.2550.4630.616Monogamous: healer0.6230.2550.6030.616	Age: instruction	0.008	0.004	1.759	0.079
Age breader0.0120.0071.8800.061Age breader0.0080.0061.8800.061Age breader0.0080.0600.0610.07Instruction: activity0.070.9730.31Instruction: glant seller0.3400.3990.8510.39Instruction: header0.2450.1290.8710.011Monogamic: communal1.3940.5442.5620.011Ivorced/vidower: communal1.1260.5540.0250.988Monogamous: local0.0201.3010.0500.988Monogamous: header-0.0401.3690.6690.998Monogamous: header-0.9041.3690.690.998Monogamous: header-0.9041.3690.6900.998Monogamous: header-0.9041.3690.6090.998Monogamous: header-0.9041.6130.0290.218Monogamous: header-0.9140.6130.0290.218Monogamous: header-1.3380.613-1.2070.228Moveldee source: membership-1.2170.2180.0161.218Krowledege source: membership-1.2180.0150.2180.015Friends: communal6.6310.2552.4840.0510.54Priends: communal0.6210.4550.6030.6030.660Friends: communal0.6220.540.6030.6161.54Monogamous: healer0.623 <td>Age: activity</td> <td>1</td> <td></td> <td>1</td> <td>1</td>	Age: activity	1		1	1
Age healer0.0080.0661.5060.133Age healer0.0080.0661.5060.133Instruction: activity1.2931.3290.9730.331Instruction: breder0.3400.3990.8510.395Instruction: healer0.2450.1290.8770.051Monogamic: communal1.3940.5442.6220.011Invorced/widower: communal1.2620.5540.0150.988Monogamous: local0.2021.3010.1510.988Monogamous: local0.0201.3010.0150.988Monogamous: local0.0201.3690.0690.998Monogamous: local0.0210.6130.0690.991Monogamous: local0.0220.6130.0690.992Monogamous: healer-0.9041.6920.6130.0910.1202Monogamous: healer0.7490.6130.12010.228Polyamous: healer0.7490.6130.1030.613Monogamous: healer0.2120.2160.1030.228Polyamous: healer0.6210.2160.0140.051Polyamous: healer0.6210.2550.4480.05 *Friends: communal0.6220.4550.6030.640Porter: communal0.6220.4550.6030.640Friends: communal0.6220.4550.6030.613Porter: communal0.6220.4550.6030.613Port	Age: plant seller	0.025	0.017	1.416	0.157
Instruction: activityI.293I.3290.9730.331Instruction: plant seller0.3400.3990.8510.395Instruction: breder0.2450.1921.8770.697Instruction: healer0.2450.1920.8710.059Monogamic: communal1.3940.5442.5620.011*Ivorced/vidover: communal0.200.5140.0520.043*Ivorced/vidover: communal0.200.3110.1510.988Monogamous: local0.0201.3010.0150.989Monogamous: breder0.0320.6130.6090.945Monogamous: breder0.0320.6130.690.929*Ivorced/vidover: healer0.7490.6130.21830.029*Ivorced/vidover: healer0.7490.6131.2070.228Polyamous: healer1.2191.2161.0310.216*Ivorced/vidover: healer0.6230.2552.4480.015*Friends: communal6.230.2552.4480.015*Ivorced/vidover: healer0.6200.3540.6030.646Ivorced/vidover: healer0.6220.4350.6030.616Ivorced/vidover: healer0.6230.2550.6030.616Ivorced/vidover: healer0.6230.2540.6030.616Ivorced/vidover: healer0.6230.2540.6030.616Ivorced/vidover: healer0.6230.2550.6030.616Ivorced/vidover: healer </td <td>Age: breeder</td> <td>0.012</td> <td>0.007</td> <td>1.880</td> <td>0.061</td>	Age: breeder	0.012	0.007	1.880	0.061
Instruction: plant seller1.2931.3290.9730.331Instruction: breeder0.3400.3990.8510.395Instruction: healer0.2450.1291.8870.591Martal status: membershipMonogamic: communal1.3940.5442.5620.011Divorced/vidower: communal1.1260.5540.0320.433Monogamous: local0.0203.0100.1500.988Monogamous: local0.0201.3690.6600.998Monogamous: plant seller0.9041.6990.6600.909Monogamous: healer0.0320.4630.6090.919Ivorced/vidower: healer0.1380.613-2.1830.228Polyagmous: healer0.7490.6211.0030.216Ivorced/widower: healer0.6230.2552.4480.015*Friends: communal0.6230.2550.6030.640Divorced/widower: healer0.6230.2550.6030.614Triends: communal0.6230.2550.6030.614Dream: communal0.6230.4350.6030.546	Age: healer	0.008	0.006	1.506	0.133
Instruction: breeder0.3400.3990.8510.395Instruction: healer0.2450.1291.8870.559Monogamic: communal1.3940.5442.5620.011 *Divorced/widower: communal1.260.5540.0320.043 *Monogamous: local0.0201.3010.0150.988Monogamous: local-0.9041.369-0.6600.509Monogamous: plant seller-0.9041.3690.0690.945Monogamous: header0.3320.6130.029 *0.228Divorced/widower: healer-0.7490.621-1.0370.228Polygamous: healer-0.2191.216-1.0300.316Friends: communal0.6230.2552.4480.015 *Friends: communal-0.6220.435-0.6030.546Training: communal0.9290.5240.730.071	Instruction: activity	1		1	
Instruction: healer0.2450.1291.8870.059Martial status: membershipMonogamic: communal1.3940.5442.5620.011 *Divorced/widower: communal1.1260.5542.0320.043 *Monogamous: local0.0201.3010.150.988Monogamous: local0.0201.3010.0150.989Monogamous: plant seller-0.9041.3690.6600.909Monogamous: healer0.320.4330.6990.945Ivorced/widower: healer-1.3380.613-2.1830.299 *Polyamous: healer-1.2100.2160.2280.231Polyamous: healer0.6230.6252.4480.015 *Friends: communal0.6230.4350.6030.546Training: communal0.2900.2520.6030.546	Instruction: plant seller	1.293	1.329	0.973	0.331
Marital status: membershipInspaceJournameJournameMonogamic: communal1.3940.5442.5620.011 *Divorced/widower: communal1.1260.5542.0320.043 *Monogamous: local0.0201.3010.0150.988Marital status: activity0.0201.3690.0150.988Monogamous: plant seller-0.9041.369-0.6600.509Monogamous: breder0.0320.4630.0690.945Monogamous: breder-1.3380.613-2.1830.029 *Divorced/widower: healer-0.7490.621-1.0030.316Polygamous: healer-1.2191.216-1.0030.316Krowledge source: membership-1.2190.2552.4480.015 *Friends: communal0.6220.4350.6030.5460.546Training: communal0.9290.5241.7730.071	Instruction: breeder	0.340	0.399	0.851	0.395
Monogamic: communal1.3940.5442.5620.011 *Divorced/widower: communal1.1260.5542.0320.043 *Monogamous: local0.0201.3010.150.988Marital status: activityMonogamous: plant seller0.9041.3690.6600.509Monogamous: breeder0.0320.4630.6990.945Monogamous: healer-0.7490.613-2.1830.228Divorced/widower: healer-0.7490.621-1.0030.316Polygamous: healer0.6230.2552.4480.015 *Friends: communal0.6230.435-0.6030.546	Instruction: healer	0.245	0.129	1.887	0.059
Divorced/widower: communal  1.126  0.554  2.032  0.043 *    Monogamous: local  0.020  1.301  0.015  0.988    Marital status: activity  -0.904  1.369  -0.660  0.599    Monogamous: breder  0.032  0.463  0.069  0.945    Monogamous: breder  0.032  0.613  -2.183  0.029 *    Divorced/widower: healer  -1.338  0.613  -2.183  0.228    Divorced/widower: healer  -0.749  0.621  -1.003  0.316    Polygamous: healer  -1.219  1.216  -1.003  0.316    Friends: communal  0.623  0.435  0.643  0.615 *    Pream: communal  0.623  0.435  0.643  0.615 *	Marital status: membership	1		1	
Image: Constraint of the second sec	Monogamic: communal	1.394	0.544	2.562	0.011 *
Marital status: activity  -0.904  1.369  -0.660  0.509    Monogamous: plant seller  0.032  0.463  0.069  0.945    Monogamous: healer  -1.338  0.613  -2.183  0.029 *    Divorced/widower: healer  -0.749  0.621  -1.003  0.228    Polygamous: healer  -1.219  1.216  -1.003  0.316    Knowledge source: membership	Divorced/widower: communal	1.126	0.554	2.032	0.043 *
Monogamous: plant seller  -0.904  1.369  -0.660  0.509    Monogamous: breeder  0.032  0.463  0.069  0.945    Monogamous: healer  -1.338  0.613  -2.183  0.029 *    Divorced/widower: healer  -0.749  0.621  -1.207  0.228    Polygamous: healer  -1.219  1.216  -1.003  0.316    Knowledge source: membership	Monogamous: local	0.020	1.301	0.015	0.988
Monogamous: breeder  0.032  0.463  0.069  0.945    Monogamous: bealer  -1.338  0.613  -2.183  0.029 *    Divorced/widower: healer  -0.749  0.621  -1.207  0.228    Polygamous: healer  -1.219  1.216  -1.003  0.316    Knowledge source: membership  -  -  -  -  -  -  -  -  0.255  2.448  0.015 *    Dream: communal  -0.262  0.435  -0.603  0.546  -  0.546	Marital status: activity		·		
Monogamous: healer  -1.338  0.613  -2.183  0.029 *    Divorced/widower: healer  -0.749  0.621  -1.207  0.228    Polygamous: healer  -1.219  1.216  -1.003  0.316    Knowledge source: membership  -  -  -  0.623  0.255  2.448  0.015 *    Pream: communal  0.623  0.435  -0.603  0.546    Training: communal  0.929  0.524  1.773  0.077	Monogamous: plant seller	-0.904	1.369	-0.660	0.509
Divorced/widower: healer  -0.749  0.621  -1.207  0.228    Polygamous: healer  -1.219  1.216  -1.003  0.316    Knowledge source: membership  -  -  -  0.255  2.448  0.015 *    Pream: communal  -0.262  0.435  -0.603  0.546    Training: communal  0.929  0.524  1.773  0.077	Monogamous: breeder	0.032	0.463	0.069	0.945
Polygamous: healer  -1.219  1.216  -1.003  0.316    Knowledge source: membership  0.623  0.255  2.448  0.015 *    Pream: communal  -0.262  0.435  -0.603  0.546    Training: communal  0.929  0.524  1.773  0.077	Monogamous: healer	-1.338	0.613	-2.183	0.029 *
Knowledge source: membership  0.623  0.255  2.448  0.015 *    Dream: communal  -0.262  0.435  -0.603  0.546    Training: communal  0.929  0.524  1.773  0.077	Divorced/widower: healer	-0.749	0.621	-1.207	0.228
Friends: communal  0.623  0.255  2.448  0.015 *    Dream: communal  -0.262  0.435  -0.603  0.546    Training: communal  0.929  0.524  1.773  0.077	Polygamous: healer	-1.219	1.216	-1.003	0.316
Dream: communal  -0.262  0.435  -0.603  0.546    Training: communal  0.929  0.524  1.773  0.077	Knowledge source: membership		·		
Training: communal  0.929  0.524  1.773  0.077	Friends: communal	0.623	0.255	2.448	0.015 *
	Dream: communal	-0.262	0.435	-0.603	0.546
Parents (father/mother): communal  1.959  0.708  2.767  0.006 **	Training: communal	0.929	0.524	1.773	0.077
	Parents (father/mother): communal	1.959	0.708	2.767	0.006 **

Significance codes: 0 '\*\*\*' 0.001 '\*\*' 0.01 '\*' 0.05 '.' 0.1 ' ' 1.

was greater than that of less available species (Figure 5B). Moreover, the ethnomedicinal knowledge associated with expensive species was less than that of cheaper species (Figure 5H). The natural habitat of species also influences the associated ethnomedicinal knowledge. Informants were more knowledgeable about species found in farmlands than those that grow in gardens (Figure 5C). In the same way, ethnomedicinal knowledge varies according to the species' reproduction mode. Informants were more knowledgeable about species which could be reproduced by slip than those that required roots or young plants (regeneration: whole plant) (Figure 5G). The species' ability to be conserved could also induce a variation in ethnomedicinal knowledge. Indeed, the species that require a great effort to conserve seemed to be associated with greater ethnomedicinal knowledge than those that are easy to conserve (Figure 5D).

### 3.2.2 Effects of species ecological factors on ethnomedicinal knowledge

Two ecological (phytodistrict and mode of reproduction) and one accessibility (reason) factors explain ethnomedicinal knowledge (Figure 6). The phytodistrict was the main ecological factor that discriminated ethnomedicinal knowledge (node 1). This discrimination separated phytodistricts 1 (Coastal), 2 (Pobè), 4 (Plateau), 5 (Zou), and 6 (South Borgou), forming a grouping of 226

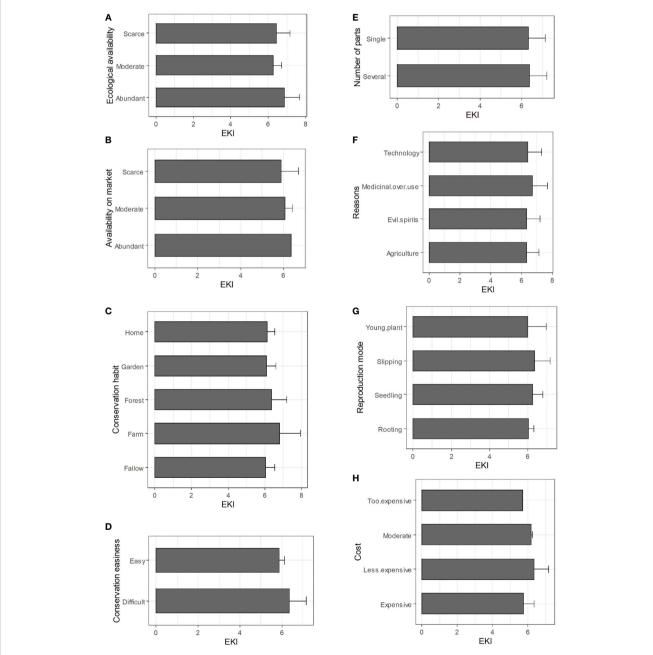


FIGURE 5

Ethnomedicinal knowledge variation by species ecological factors (A): ecological availability; (B): trade availability; (C): habitat; (D): conservation easiness; (E): number of used parts; (F): reasons of unavailability; (G): mod of reproduction; (H): cost.

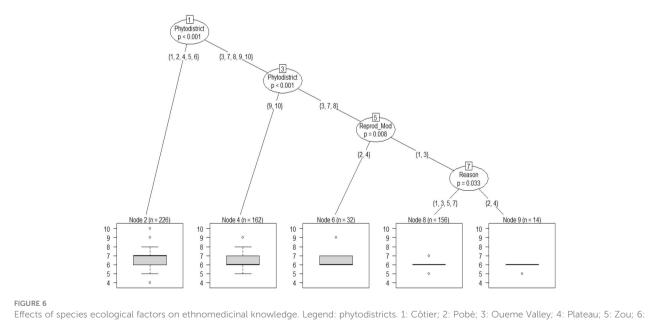
informants (node 2), from 3 (Oueme), 7 (Bassila), 8 (North Borgou), 9 (Atacora Chain), and 10 (Mékrou-Pendjari) (node 3). The phytodistricts 9 and 10, forming a cluster of 162 healers (node 4), were distinguished from 3, 7, and 8 (node 5). Among phytodistricts 3, 7, and 8, the reproduction mode of species (node 5) produced a new split. The ethnomedicinal knowledge associated with species with reproduction modes 2 (from roots) and 4 (slipping/cutting) differed from that of species with reproduction modes 1 (regeneration from young plants) and 3 (seedling). Thirty-two informants (node 6) were more knowledgeable about species whose reproduction modes are 2 and 4. When considering healers with knowledge about species with reproduction modes 1 and 3, the given reasons for species unavailability (node 7) split the group into a further two categories. There were 156 informants (node 8) who acknowledged that species unavailability was due to 1 (carbonization), 3 (overexploitation for wood: technology), 5 (extensive agriculture), and 7 (cut to avoid evil spirits residency), whereas 14 informants (node 9) suggested mainly 2 (overexploitation of roots for medicine) and 4 (species ecology) as reasons for unavailability. Therefore, the phytodistrict, the mode of reproduction, and the reasons for species unavailability were the ecology and accessibility factors that determined ethnomedicinal knowledge. The healers of phytodistricts 1, 2, 4, 5, and 6 held a mean knowledge index of 7 (leave 7) whereas those of phytodistricts 9 and 10 held a mean knowledge index of 6 (leave 4). Thus, ethnomedicinal knowledge decreased from coastal meridional phytodistricts to those of septentrional savannahs. Concerning the mode of reproduction, the mean index of knowledge associated with modes 2 (from roots) and 4 (slipping/cutting) was 6 (leave 6). In addition, knowledge was lowest for the species whose unavailability was thought to be caused by overexploitation of roots for medicine (2) and species ecology (4) (leaves 8 and 9).

In addition to the main factors identified above, the interactions between species availability ( $\beta = -0.129$ , p = 0.001) and conservation status (E = -0.926, p = 0.006), phytodistrict, and mode of reproduction [e.g., Zou: young plant (E = 1.762, p = 0.001)], and the used part and reproduction mode of species [e.g., part: young plant (E = -0.166, p = 0.021)] also induced significant differences in the ethnomedicinal knowledge. Furthermore, the knowledge associated with well conserved (locally vulnerable or endangered) and less available species was greater than that associated with non-conserved species (Table 4).

### 3.3 Synergic effects of social, plant ecology, and accessibility factors

Phytodistrict (nodes 1 and 3) and habitat of species conservation (node 5) were revealed to have the greatest effects on ethnomedicinal knowledge in Benin (Figure 7). The ethnomedicinal knowledge associated with species that were generally conserved in fallow (2), the farm (3), and fallow and the home (7) seemed greater than that associated with species conserved in the forest (1), the home (4), fallow and the forest (5), the forest and home (6), the farm and home (8), the home and forest and fallow (10), and the farm and fallow and home (11).

In addition to these main factors, source of knowledge [e.g., friends (E = -0.457, p = 0.032), training (E = -0.841, p = 0.023)], membership position [e.g., communal (E = -0.503, p = 0.019)], and their interactions [e.g., friends: communal (E = 0.494, p = 0.039); and parents (father/mother): communal (E = 1.599, p = 0.021)] also played an important role in ethnomedicinal knowledge variation (Table 5).

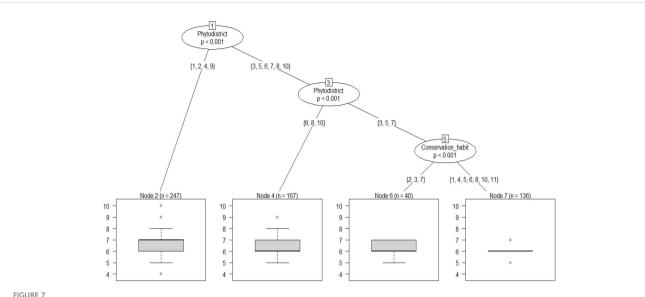


Effects of species ecological factors on ethnomedicinal knowledge. Legend: phytodistricts. 1: Cotier; 2: Pobe; 3: Oueme Valley; 4: Plateau; 5: Zou; 6: South Borgou; 7: Bassila; 8: North Borgou; 9: Atacora Chain; 10: Mékrou-Pendjari. Legend: reproduction mode. 1: young plants; 2: roots; 3: seedling; 4: slipping/cutting. reasons of species unavailability. 1: carbonization; 2: overexploitation of roots for medicine; 3: overexploitation for wood (technology); 4: species ecology; 5: extensive agriculture; 7: cut to avoid habitation by evil spirits.

TABLE 4 Generalized linear model (GLM) output of the of the effects of species environment on ethnomedicinal knowledge.

Factor	Estimate	Standard error	t value	Probability (> t )
Intercept	6.980	0.166	42.102	< 2e-16***
Phytodistrict (Côtier is the reference	e level)	'		
Pobè	0.376	0.186	2.019	0.044*
Oueme Valley	-0.740	0.198	-3.741	0.000***
Plateau	0.078	0.171	0.458	0.647
Zou	-0.351	0.227	-1.549	0.122
South Borgou	0.091	0.181	0.503	0.615
Bassila	-0.679	0.167	-4.071	5.36e-05***
North Borgou	-0.709	0.205	-3.459	0.001***
Atacora Chain	-0.379	0.166	-2.289	0.022*
Mékrou-Pendjari	-0.399	0.181	-2.209	0.028*
Part	0.005	0.017	0.278	0.781
Availability	-0.129	0.039	-3.249	0.001**
Reproduction mode (slip is the refe	rence level)			
Young plants	0.527	0.289	1.821	0.069
Root	0.072	0.446	0.162	0.872
Seed	1.509	1.105	1.367	0.172
Conservation status	-0.926	0.336	-2.759	0.006**
Phytodistrict: reproduction mode				
Oueme valley: young plants	1.478	0.772	1.915	0.056
Zou: young plants	1.762	0.525	3.360	0.001***
South Borgou: young plants	0.396	0.388	1.020	0.308
Bassila: young plants	0.659	0.348	1.894	0.059
Zou: root	-0.432	0.606	-0.713	0.476
South Borgou: root	-0.621	0.433	-1.435	0.152
Bassila: root	0.418	0.450	0.928	0.354
Zou: seed	-0.136	0.952	-0.143	0.887
Bassila: seed	0.649	1.025	0.633	0.527
Part: reproduction mode				
Part: grain	-0.166	0.072	-2.309	0.021*
Part: root	-0.051	0.103	-0.498	0.619
Part: seed	-0.191	0.177	-1.078	0.281

Significance codes: 0 '\*\*\*' 0.001 '\*\*' 0.01 '\*' 0.05 '.' 0.1 ' ' 1.



Effects of social and plant ecological factors on ethnomedicinal knowledge. Legend: phytodistricts. 1: Côtier; 2: Pobè; 3: Oueme Valley; 4: Plateau; 5: Zou; 6: South Borgou; 7: Bassila; 8: North Borgou; 9: Atacora Chain; 10: Mékrou-Pendjari. conservation habitat. 1: forest; 2: fallow; 3: farm; 4: home; 5: fallow and forest; 6: forest and home; 7: fallow and home; 8: farm and home; 10: home, forest, and fallow; 11: farm, fallow, and home.

#### 4 Discussion

#### 4.1 Ethnic group, source of knowledge, membership position, instruction level, age, and activity determine knowledge associated with wood selection for traditional medicine

Sociodemographic attributes have an immense impact on the valuation of ecosystem services and govern indigenous ecological knowledge (Das et al., 2022). Hence, they determine the usefulness of a species and contribute to the tailoring of vegetation patches. In a study of children's health in the south of Benin, Kouchadé et al. (2016) found that ethnomedicinal knowledge varied with ethnicity, source of knowledge, and phytodistrict. These findings were also found by other authors (Dassou et al., 2015; Kouchadé et al., 2016), who also cited instruction level as a determining factor of ethnomedicinal knowledge for traditional veterinary medicine in Benin. As in the present study, age and sex were found to be main factors accounting for variation in ethnomedicinal knowledge in Benin (Assogbadjo et al., 2011; Gouwakinnou et al., 2011; Ahoyo et al., 2018); women held more ethnomedicinal knowledge than men, as they often trade medicinal plants as their main activity. In addition, women are more engaged in primary healthcare within their families (Albuquerque et al., 2011). The ethnicities Gourmaché, Mahi, Fon, and Nago, were the most knowledgeable. This may be explained by the fact that most of these people are originally from the south: the most diversified area of Benin in terms of plant species. The Gourmaché are originally hunters, and thus seem closely familiar with traditional remedies.

The greatest ethnomedicinal knowledge was found to be held by people who gained it from their grandparents. Indeed, in traditional Beninese pharmacy, knowledge was orally passed down through the generations and, thus, owned by sociocultural groups (Upadhyay et al., 2011; Yoro, 2012). Vertical transmission remains the main diffusion method for ethnomedicinal knowledge. This tendency has been confirmed by previous studies, which argue that skills and medicinal knowledge are usually transferred from grandparents to their grandchildren (Shapi et al., 2009; Cheikhyoussef et al., 2011).

Instruction level was negatively correlated with ethnomedicinal knowledge, as also found by Ahoyo et al. (2018). People with higher levels of education seek office jobs and give up traditional knowledge. In contrast, those with less formal education remain dependent on forest resources and studies have shown that the majority of traditional healers are illiterate (Dassou et al., 2015; Ouachinou et al., 2019).

Membership position was also an important factor that contributed to ethnomedicinal knowledge. Local healers who were involved in national or at least departmental associations were found to be the most knowledgeable. In such associations, they have more access to modern medicine, which deepens their knowledge. Owing to the constant proximity of local healers and elders to plants, the local healers were expected to be more knowledgeable than those involved in national or departmental associations, who often travel for meetings, training with western (i.e., modern) medicine practitioners, etc. However, Vandebroek et al. (2004) found that, in South America, medicinal plant knowledge does not necessarily depend on the level of plant diversity, degree of modernization, or absence of western healthcare infrastructure in the healer's environment. Therefore, the role of social factors in ethnomedicinal knowledge determination still varies with people's history.

Regarding informants' main activity, medicinal plant sellers and healers were the most knowledgeable. Their activities contribute widely to the nature of neighboring shrublands. They are also always in contact with plants and other people who use them TABLE 5 General linearized model output of social, and plants ecological factors effects on the ethnomedicinal knowledge.

Factors	Estimate	Standard error	t value	Probability (> t )
Intercept	7.156	0.250	28.572	< 2e-16***
Knowledge source (other (grandparen	t, uncle, and aunt) is the re	eference level)		
Friends	-0.457	0.213	-2.144	0.032*
Dream	-0.162	0.158	-1.029	0.304
Training	-0.841	0.370	-2.272	0.023*
Parents: father/mother	-0.851	0.569	-1.494	0.136
Membership (departmental/national is	the reference level)			
Communal	-0.503	0.214	-2.356	0.019*
Local	-0.499	0.786	-0.635	0.525
Phytodistrict (Côtier is the reference le	evel)			
Pobè	0.250	0.197	1.272	0.204
Oueme Valley	-0.656	0.208	-3.162	0.002**
Plateau	0.016	0.179	0.090	0.928
Zou	-0.587	0.220	-2.662	0.008**
South Borgou	-0.318	0.186	-1.710	0.088
Bassila	-0.609	0.175	-3.483	0.001***
North Borgou	-0.267	0.198	-1.349	0.178
Atacora Chain	0.106	0.176	0.605	0.545
Mékrou–Pendjari	-0.179	0.191	-0.935	0.350
Knowledge source: Membership		· · · · · · · · · · · · · · · · · · ·		
Friends: communal	0.494	0.239	2.068	0.039*
Dream: communal	0.755	0.852	0.886	0.376
Training: communal	0.984	0.509	1.931	0.054
Parents (father/mother): communal	1.599	0.692	2.311	0.021*
Friends: local	0.452	0.909	0.497	0.619

Significance codes: 0 '\*\*\*' 0.001 '\*\*' 0.01 '\*' 0.05 '.' 0.1 ' ' 1.

widely. These people are often traders, healers, or patients, and thus knowledge is continually shared and renewed (Dassou et al., 2015). They derive their incomes from the plant, and thus were aware of saving this cultural patrimony.

# 4.2 Ecological parameters driving vegetation shape through ethnomedicinal knowledge variation

The main factors which determine ethnomedicinal knowledge were phytodistrict, mode of reproduction, reasons for disappearance, species availability, habitat of species conservation, and conservation status.

Ethnomedicinal knowledge was found to be greater in the southern phytodistricts (Guineo-Congolese climate) than the northern ones (Sudanian climate). This decreasing trend moving northwards was also found by Kouchadé et al. (2016). Dassou et al. (2015) found the inverse trend in their study for traditional veterinary medicine. The inverse findings of Dassou et al. (2015) could be due to the study's aim. The northern phytodistricts appear more knowledgeable on livestock breeding, owing to the importance of this activity in the region. Indeed, phytodistricts are ecosystems or habitats for particular animals or plant organisms. They each have homogeneous conditions regarding soils and climate, which determines the partitioning of different peoples in the country. Thus, the floristic diversity in an area depends strongly on the ecology of the zone and its inhabitants. The plants found in an ecological zone are considered to be owned by its people, and the zones are characterized by their relative ethnomedicinal knowledge (Dassou et al., 2015). Therefore, the variation of ethnomedicinal knowledge found among phytodistricts could be due to species diversity among phytodistricts. Moreover, the Guineo-Congolese climate of the south seems more favorable to

biodiversity than the Sudanian climate in the north. Correspondingly, ethnomedicinal knowledge, which is often linked to available diversity, will be greater in the south than in the north.

The mode of reproduction and the reason for the disappearance of species also affect ethnomedicinal knowledge. The species that can be reproduced from roots and slipping/cutting were associated with the greatest ethnomedicinal knowledge. Those that needed to be reproduced in a nursery were associated with the weakest ethnomedicinal knowledge. This trend could be attributed to the ease of this reproduction mode. Indeed, healers were most able to remember and share knowledge about the easiest reproducible species. Moreover, the ethnomedicinal knowledge associated with species that were unavailable because of human pressure (i.e., carbonization, overexploitation for wood technology, extensive agriculture, and cutting to avoid habitation by evil spirits) seemed to be the greatest.

The species that were locally protected, and often less available, were found to be associated with the greatest ethnomedicinal knowledge. A similar tendency has been shown elsewhere (Sharafatmandrad and Khosravi Mashizi, 2020). The harvesting of species with high popularity levels, and thus associated with high knowledge levels, may lead to sustainability problems (Posthouwer et al., 2016). Therefore, it needs to reverse the decline in wild populations of these woody species, otherwise important ethnomedicinal knowledge associated with the threatened species will be lost. The effects of ecological availability and the used part (single or several) on ethnomedicinal knowledge have been proposed elsewhere (ecological apparency hypothesis) although no significant effects were found for them in this study.

The ecological availability of species has for several decades been found to be highest for the most numerous species that are the most used by people (Philips and Gentry, 1993; Nzuki, 2016). In this sense, the local therapeutic use of woody species may be associated with their wide visibility and availability throughout the year. The perennial and most available species were found to play a major part in medicinal plant trading in Benin (Kouchadé et al., 2016). However, this study seems to show that ethnomedicinal knowledge is greater when the species are scarce. Thus, the ethnomedicinal knowledge of woody species is not necessarily dependent on species availability. This change could be due to anthropogenic pressure exerted on the distribution area of the species, with its negative impacts on the sustainable conservation of forests (Sinsin et al., 2009; Djego et al., 2011). Moreover, in the case of some species, although availability has decreased over the years, people are willing to travel far to collect them because of their importance.

The ethnomedicinal knowledge associated with species that were conserved in fallow, the farm, and the home seemed greater than that associated with species conserved in the forest. Thus, people are more knowledgeable about species that grow or are available in their vicinity.

The regularly used parts of the species also determined the level of associated ethnomedicinal knowledge, although its effect was not significant. People who regularly used fewer species or single organs seemed more knowledgeable than those who used numerous species or several parts of the same species. The users of several parts for different therapeutic uses were generally the most numerous (Hseini, 2008; Mehdioui, 2008; Lahsissene, 2010). The wide use of some organs such as roots and barks could threaten the wild populations of species (Gaoué & Ticktin, 2007; Yaoitcha, 2016). Generally, the researched utility and the knowledge about them drive the sampled plant parts.

Furthermore, an initial approach based on the chemosensory perception of taste was developed to find a biological basis in the selection of medicinal plants in the human species. However, there was no correlation between the ability to identify tastes associated with plant chemicals and the identification of plants with pharmacological properties (da Silva et al., 2020).

An examination of the synergy between the effects of social, plant ecology, and accessibility factors on ethnomedicinal knowledge revealed phytodistrict and habitat of species conservation as the most important factors. These factors seem strongly correlated with ethnicity and the mode of reproduction. Indeed, ethnic groups are clustered around phytodistricts and, thus, a variation among phytodistricts also implies variation among ethnicities. In turn, the knowledge associated determines the pressure on the species.

Different environmental stressors have an effect on the reproductive potential of species (Lazarus et al., 2021). The presence of these stressors in a species conservation habitat could affect the species reproduction viability, depending on its mode of reproduction.

#### 5 Conclusion

Ethnicity, source of knowledge, membership position, age, instruction level, and activity are the main sociodemographic factors that influence the ethnomedicinal knowledge of woody species in Benin. As for ecological and ecological factors, phytodistrict, mode of species reproduction, reasons for species disappearance, availability, and conservation status have the most effect on ethnomedicinal knowledge variation. The integration of these two kinds of factors highlighted phytodistrict, habitat of species conservation, source of knowledge, and membership of informants as the principal factors affecting ethnomedicinal knowledge in Benin.

Hence, sociocultural factors determining people's importance in a region and thus sampling pressure, combined with the ecological factors of the species themselves, act as key regulators of vegetation growth, and thus woodlands and savanna management in Benin. This traditional knowledge may be lost or forgotten, owing to migration, acculturation, and declining interest from the younger generation in response to the increasing availability of commercial over-the-counter medicines. Thus, the factors identified in this study as important for ethnomedicinal knowledge should be integrated into a comprehensive plan for knowledge conservation, which has a positive impact on biodiversity management and, hence, the sustainable use of wood resources. This research will also be helpful in paving the way for better collaboration between traditional and modern medicine. This will allow better endogenous knowledge conservation via its transcription into formal notes. Finally, savanna and woodlands in Benin and similar ecosystems elsewhere could be better managed through attention to the most useful species in the region and the integration of their ecology.

#### Data availability statement

The original contributions presented in the study are included in the article. Further inquiries can be directed to the corresponding author.

#### **Ethics statement**

The studies involving human participants were reviewed and approved by the Ethical Committee of the University of Abomey-Calavi (EC approval 2019/1134/UAC/Benin). The Code of Ethics of the International Society of Ethnobiology (ISE, 2008) was strictly followed, and the purpose of the study was explained before conducting the interviews. Verbal informant consent was obtained from the participants, who were assured of confidentiality and anonymity. A cordial relationship was established with the informants at the beginning of the study. The informants were interviewed after introducing and explaining the purpose of the visit and the aims of the survey. Written informed consent for participation was not required for this study, in accordance with national legislation and institutional requirements.

#### Author contributions

CCA and TDH conceived the research. CCA and IM gathered the data. CCA and KVS analyzed the data. CCA drafted the manuscript.

RLGK and MRBH supervised the whole work. All authors contributed to the article and approved the submitted version.

#### Funding

This study was supported by the "Fonds National de la Recherche Scientifique et de l'Innovation Technologique (FNRSIT) du Bénin" through the project "Biologie de la Conservation et Ethnopharmacologie des Ligneux médicinaux de la pharmacopée béninoise (BIOCEL)" (Grant No. 05/MESRS/FNRSIT/SSE/SA).

#### Conflict of interest

The authors declare that the research was conducted in the absence of any commercial or financial relationships that could be construed as a potential conflict of interest.

#### Publisher's note

All claims expressed in this article are solely those of the authors and do not necessarily represent those of their affiliated organizations, or those of the publisher, the editors and the reviewers. Any product that may be evaluated in this article, or claim that may be made by its manufacturer, is not guaranteed or endorsed by the publisher.

#### References

Abebe, B. A., and Teferi, S. C. (2021). Ethnobotanical study of medicinal plants used to treat human and livestock ailments in hulet eju enese woreda, East gojjam zone of amhara region, Ethiopia. *Evidence-Based Complement. Altern. Med.* 2021, 29, 6668541. doi: 10.1155/2021/6668541

Adomou, A. C. (2005). Plant vegetation patterns and ecological gradients inBenin: Implications for biogeography and conservation (WAGENINGEN: PhD thesis Wageningen University), 133.

Adomou, A. C., Agbani, O. P., and Sinsin, B. (2011). "Plants," in *Protection de la nature en afrique de l'Ouest: Une liste rouge pour le bénin. nature conservationin West Africa: Red list for Benin.* Ed. P. S. Neuenschwander, B. Sinsin and G. Goergen (Ibadan, Nigeria: International Institute of Tropical Agriculture).

Ahoyo, C. C., Houehanou, T. D., Yaoitcha, A. S., Prinz, K., Assogbadjo, A. E., Adjahossou, C. S. G., et al. (2018). A quantitative ethnobotanical approach toward biodiversity conservation of useful woody species in wari-maro forest reserve (Benin, West Africa). *Environ. Dev. Sustain.* 20 (5), 2301–2320. doi: 10.1007/s10668-017-9990-0

Ahoyo, C. C., Houehanou, T. D., Yaoitcha, A. S., Prinz, K., Glèlè Kakaï, R. L., Sinsin, B. A., et al. (2021). Traditional medicinal knowledge of woody species across climatic zones in Benin (West Africa). *J. Ethnopharmacol.* 265, 113417. doi: 10.1016/j.jep.2020.113417

Akerreta, S., Cavero, R. Y., López, V., and Calvo, M. I. (2007). Analyzing factors that influence the folk use and phytonomy of 18 medicinal plants in navarra. *J. Ethnobiol. Ethnomed.* 3, 16. doi: 10.1186/1746-4269-3-16

Albuquerque, U. P. (2006). Re-examining hypotheses concerning the use and knowledge of medicinal plants a study in the caatinga vegetation of NE Brazil. *J. Ethnobiol. Ethnomed.* 2 (30), 1–10. doi: 10.1186/1746-4269-2-30

Albuquerque, U. P., Soldati, G. T., Sieber, S. S., Ramos, M. A., De Sá, J. C., and De Souza, L. C. (2011). The use of plants in the medical system of the fulni-ô people (NE brazil): A perspective on age and gender. *J. Ethnopharmacol.* 133 (2), 866–873. doi: 10.1016/j.jep.2010.11.021

Allabi, A. C., Busiac, K., Ekanmiana, V., and Bakiono, F. (2011). The use of medicinal plants in self-care in the agonlin region of Benin. *J. Ethnopharmol.* 133, 234–243. doi: 10.1016/j.jep.2010.09.028

Angelsen, A., Jagger, P., Babigumira, R., Belcher, B., Hogarth, N. J., Bauch, S., et al. (2014). Environmental Income and Rural Livelihoods: A Global-Comparative Analysis. *World Dev.* 64 (S1), S12–S28. doi: 10.1016/j.worlddev.2014.03.006

Aniruddha, S., and Ghosh, P. (2011). A note on the ethnobotanical studies of some pteridophytes in Assam. *India J. Tradit. Knowld* 10 (2), 292–295. Available at: http:// nopr.niscpr.res.in/handle/123456789/11506.

Assogbadjo, A. E., Glèlè Kakaï, R., Adjallala, F. H., Azihou, A. F., Vodouhê, G. F., Kyndt, T., et al. (2011). Ethnic differences in use value and use patterns of the threatened multipurpose scrambling shrub (*Caesalpinia bonduc* l.) in Benin. *J. Med. Plants Res.* 5, 1549–1557.

Aswani, S., Lemahieu, A., and Sauer, W. H. H. (2018). Global trends of local ecological knowledge and future implications. *PloS One* 13 (4), e0195440. doi: 10.1371/journal.pone.0195440

Balick, M. J., and Cox, P. A. (1996). Plants, people and culture: The science of ethnobotany (New York: The Scientific American Library).

Beltrán-Rodríguez, L., Ortiz-sánchez, A., Mariano, N. A., Maldonado-Almanza, B., and Reyes-García, V. (2014). Factors affecting ethnobotanical knowledge in a mestizo community of the Sierra de huautla biosphere reserve, Mexico. *J. Ethnobiol. Ethnomed.* 10, 14. doi: 10.1186/1746-4269-10-14

Benkhnigue, O., Zidane, L., Fadli, M., Elyacoubi, H., Rochdi, A., and Douira, A. (2011). Etude ethnobotanique des plantes médicinales dans la région de mechraâ Bel ksiri (Région du gharb du maroc). *Acta Botanica Barcinonensia* 53, 191–216. Available at: https://raco.cat/index.php/ActaBotanica/article/view/25292.

Bennett, B. C., and Prance, G. T. (2000). Introduced plants in the indigenous pharmacopoeia of northern south America. *Econ. Bot.* 54, 90–102. doi: 10.1007/BF02866603

Brouwer, N., Liu, Q., Harrington, D., Kohen, J., Vemulpad, S., Jamie, J., et al. (2005). An ethnopharmacological study of medicinal plants in new south Wales. *Molecules* 10, 1252–1262. doi: 10.3390/10101252

Bussmann, R. W., Paniagua Zambrana, N. Y., Sikharulidze, S., Kikvidze, Z., Kikodze, D., Tchelidze, D., et al. (2016). A comparative ethnobotany of khevsureti, samtskhe-

javakheti, tusheti, svaneti, and racha-lechkhumi, republic of Georgia (Sakartvelo). Caucasus. J. Ethnobiol. Ethnomed. 12, 43. doi: 10.1186/s13002-016-0110-2

Byg, A., and Balslev, H. (2004). Factors affecting local knowledge of palms in nangaritza valley, south eastern Ecuador. *J. Ethnobiol.* 24 (2), 255-278.

Cheikhyoussef, A., Shapi, M., Matengu, K., and Ashekele, H. M. (2011). Ethnobotanical study of indigenous knowledge on medicinal plant use by traditional healers in oshikoto region, Namibia. *J. Ethnobiol. Ethnomed.* 7, 10. doi: 10.1186/1746-4269-7-10

Chibembe, A. S., Birhashirwa, N. R., Kamwanga, F., and Mangambu, M. (2015). Exploitation de bambous (*Sinarundinaria alpina* (K. schum.) C.S. chao et renvoize), cause des conflits entre le parc national de kahuzi-biega et la population environnante: Stratégie de conservation et de résolution de conflit. *Int. J. Environ. Sci. Technol.* 72 (2), 265–287. doi: 10.1080/00207233.2014.961270

Dapar, M. L. G., Alejandro, G. J. D., Meve, U., and Liede-Schumann, S. (2020). Quantitative ethnopharmacological documentation and molecular confirmation of medicinal plants used by the manobo tribe of agusan del sur, Philippines. J. Ethnobiol. Ethnomed. 16, 14. doi: 10.1186/s13002-020-00363-7

Das, M., Das, A., Seikh, S., and Pandey, R. (2022). Nexus between indigenous ecological knowledge and ecosystem services: A socio-ecological analysis for sustainable ecosystem management. *Environ. Sci. Pollut. Res.* 29, 61561–61578. doi: 10.1007/s11356-021-15605-8

da Silva, T. L. L., Junior, W. S. F., and Albuquerque, U. P. (2020). Is there a biological basis in the selection of medicinal plants in the human species? An initial approach based on chemosensory perception of taste. *Ethnobiol. Conserv.* 9, 3. doi: 10.15451/ec2020-01-9.03-1-15

Dassou, H. G. (2014). Diversité, usages vétérinaires et vulnérabilité des plantes médicinales au nord-bénin. *Int. J. Biol. Chem. Sci.* 8 (1), 189-210. doi: 10.4314/ ijbcs.v8i1.18

Dassou, H. G., Yedomonhan, H., Adomou, A. C., Ogni, C. A., Tossou, M. G., and Akoegninou, A. (2015). Facteurs socioculturels et environnementaux déterminant la connaissance ethno vétérinaire au bénin. *Afrique Sci.* 11 (5), 335–360.

Djego, J., Djego-Djossou, S., Cakpo, Y., Agnani, P., and Sinsin, B. (2011). Evaluation du potentiel ethnobotanique des populations rurales au sud et au centre du bénin. *Int. J. Biol. Chem. Sci.* 5 (4), 1432–1447. doi: 10.4314/ijbcs.v5i4.10

Estomba, D., Ladio, A., and Lozada, M. (2006). Medicinal wild plant knowledge and gathering patterns in a mapuche community from northwestern Patagonia. *J. Ethnopharmacol.* 103, 109–119. doi: 10.1016/j.jep.2005.07.015

Gaoué, O. G., Coe, M. A., Bond, M., Hart, G., Seyler, B. C., and McMillen, H. (2017). Theories and major hypotheses in ethnobotany. *Econ. Bot.* 71 (3), 269–287. doi: 10.1007/s12231-017-9389-8

Gaoué, O. G., and Ticktin, T. (2007). Patterns of harvesting foliage and bark from the multipurpose tree khaya senegalensis in Benin: Variation across ecological regions and its impacts on population structure. *Biodivers. Conserv.* 137, 424–436. doi: 10.1016/ j.biocon.2007.02.020

Goussanou, C., Tente, B., Djego, J., Agbani, P., and Sinsin, B. (2011). Inventaire, caractérisation et mode de gestion de quelques produits forestiers non ligneux du bassin versant de la donga. *Annales Des. Sci. Agronom.* 14 (1), 77–99.

Gouwakinnou, G. N., Lykke, A. M., Assogbadjo, A. E., and Sinsin, B. (2011). Local knowledge, pattern and diversity of use of *Sclerocarya birrea*. J. Ethnobiol. Ethnomed. 7 (8), 1746–4269. doi: 10.1186/1746-4269-7-8

Hanazaki, N., Herbst, D. F., Marques, M. S., and Vandebroek, I. (2013). Evidence of the shifting baseline syndrome in ethnobotanical research. *J. Ethnobiol. Ethnomed.* 9, 75. doi: 10.1186/1746-4269-9-75

Hothorn, T., Hornik, K., and Zeileis, A. (2006). Unbiased recursive partitioning: A conditional inference framework. *J. Comput. Graphic. Stat* 14 (3), 675–699. doi: 10.1198/106186006X133933

Houehanou, T., Assogbadjo, A., Glèlè Kakaï, R., Houinato, M., and Sinsin, B. (2011). Valuation of local preferred uses and traditional ecological knowledge in relation to three multipurpose tree species in Benin (West Africa). *For. Policy Econ.* 13, 554–562. doi: 10.1016/j.forpol.2011.05.013

Hseini, S. (2008). Etude ethnobotanique de la flore médicinale dans la région de Rabat, (Maroc occidental) (Rabat, Maroc: Thèse de Doctorat National, Université Mohamed V, Facultés des Sciences), 173.

INSAE (2016). Rapport du quatrième recensement général de la population et de l'Habitation (Bénin: Ministère du Plan et du Développement. République du Bénin).

Jhariya, M. K., and Yadav, D. K. (2018). Biomass and Carbon Storage Pattern in Natural and Plantation Forest Ecosystem of Chhattisgarh, India. *J. Environ. Sci.* 34 (1), 1–11. doi: 10.7747/JFES.2018.34.1.1

Kamari, P., Otaghvaria, A. M., Govindapyari, H., Bahuguna, M., and Uniyal, P. (2009). Some ethno-medically important plants of India. *Int. J. Med. Aroma. Plants* 1 (1), 18–22.

Kang, Y., Łuczaj, Ł, Kang, J., and Zhang, S. (2013). Wild food plants and wild edible fungi in two valleys of the qinling mountains (Shaanxi, central China). *J. Ethnobiol. Ethnomed.* 9, 26. doi: 10.1186/1746-4269-9-26

Klein, A. (2019). Drug problem or medicrime? Distribution and use of falsified tramadol medication in Egypt and West Africa. J. Illicit Econ. Dev. 1 (1), 52–62. doi: 10.31389/jied.10

Kouchadé, A. S., Adomou, A. C., Tossou, G. M., Yédomonhan, H., Dassou, G. H., and Akoègninou, A. (2016). Étude ethnobotanique des plantes médicinales utilisées dans le traitement des maladies infantiles et vendues sur les marchés au sud du bénin. *J. Anim. Plant Sci.* 28 (2), 4418–4438. Lahsissene, H. (2010). Recherches ethnobotaniques et floristiques des plantes médicinales utilisées dans la région de zaîr (Maroc occidental) (Rabat, Maroc: Thèse de Doctorat National, Université Mohamed V, Facultés des Sciences), 258.

Lazarus, M., Mazur, J., Wszałek-Rożek, K., and Zwolicki, A. (2021). How environmental stressors affect reproductive potential in a saltmarsh plant species *Plantago maritima. Ecol. Evol.* 11, 3274–3285. doi: 10.1002/ece3.7277

Low, B. S. (1996). Behavioral ecology of conservation in traditional societies. *Hum. Nat.* 7, 353–379. doi: 10.1007/BF02732899

Mangambu, M., Van Diggelen, R., Mwanga Mwanga, J.-C., Ntahobavuka, H., Malaisse, F., and Robbrecht, E. (2012). Etude ethnoptéridologique, évaluation des risques d'extinction et stratégies de conservation aux alentours du parc national de kahuzi biega en R.D. Congo. *Rev. int. géol. géogr. d'ecol. tropicales* 36 (1/2), 137–158.

Mehdioui, R. (2008). Etude ethnobotanique et socio-économique auprès de la population des communes d'Imi N'Tilt et d'Imgrade (Province d'Essaouira, maroc) (Rabat, Maroc: Thèse de Doctorat National, Université Mohamed V, Facultés de Sciences), 166.

Nzuki, B. F. (2016). Recherches ethnobotaniques sur les plantes médicinales dans la région de mbanza-ngungu, RDC (Belgique: Thèse de Doctorat (PhD), Faculté des Sciences en Bio-Ingénierie, Université de Gand), 349.

Ouachinou, J. M. A. S., Dassou, G. H., Idohou, R., Adomou, A. C., and Yédomonhan, H. (2019). National inventory and usage of plant-based medicine to treat gastrointestinal disorders with cattle in Benin (West Africa). *South Afr. J. Bot.* 122, 432–446. doi: 10.1016/j.sajb.2019.03.037

Philips, O., and Gentry, A. H. (1993). The useful plants of tambopata, Peru, II statistical hypothesis tests with a new quantitative technique. *Econ. Bot.* 47 (1), 33–43. doi: 10.1007/BF02862204

Posthouwer, C., Verheijden, T. M. S., and van Andel, T. R. (2016). A rapid sustainability assessment of wild plant extraction on the Dutch Caribbean island of St. *Eustatius. Econ. Bot.* 70, 320–331. doi: 10.1007/s12231-016-9356-9

Pouliot, M., and Treue, T. (2013). Rural People's Reliance on Forests and the Non-Forest Environment in West Africa: Evidence from Ghana and Burkina Faso. *World Dev.* 43, 180–193. doi: 10.1016/j.worlddev.2012.09.010

R Core Team (2017). A language and environment for statistical computing (Vienna, Austria: R Foundation for Statistical Computing). Available at: https://www.R-project.org/.

Reyes-García, V., Huanca, T., Vadez, V., and Wilkie, D. (2006). Cultural, practical, and economic value of wild plants: A quantitative study in the Bolivian Amazon. *Econ Bot* 60, 62–74. doi: 10.1663/0013-0001(2006)60[62:CPAEVO]2.0.CO;2

Salhi, S., Fadli, M., Zidane, L., and Douira, A. (2010). Etudes floristique et ethnobotanique des plantes médicinales de la ville de kénitra (Maroc). *Lazaroa* 31, 133–146. doi: 10.5209/rev\_LAZA.2010.v31.9

Shapi, M., Matengu, K., and Mu Ashekele, H. (2009). Indigenous knowledge system pilot studyoshikoto region (University of Namibia, Windhoek: Multidisciplinary Research Centre).

Sharafatmandrad, M., and Khosravi Mashizi, A. (2020). Ethnopharmacological study of native medicinal plants and the impact of pastoralism on their loss in arid to semiarid ecosystems of southeastern Iran. *Sci. Rep.* 10, 15526. doi: 10.1038/s41598-020-72536-z

Sinsin, B., Djègo, J., Adomou, A., and Houéssou, L. (2009). Etude ethnobotanique des forêts classées de goungoun, de sota et de la rôneraie de goroubi au bénin (Bénin: Rapport d'étude Cerget-Ong/PGFTR), 91.

Tamboura, H., Kaboré, H., and Yaméogo, S. M. (1998). Ethnomédecine vétérinaire et pharmacopée traditionnelle dans le plateau central du Burkina Faso: cas de la province du passoré. *Biotechnol. Agronom. Société Environ.* 2 (3), 181–191. Available at: https://popups.uliege.be/1780-4507/index.php?id=15886.

Tardio, J., and Pardo-de-Santayana, M. (2008). Cultural importance indices: A comparative analysis based on the useful wild plants of southern cantabria (Northern Spain). *Econ. Bot.* 62, 24–39. doi: 10.1007/s12231-007-9004-5

Tuttolomondo, T., Licata, M, Leto, C, Savo, V, Bonsangue, G, Gargano, ML, et al. (2014). Ethnobotanical investigation on wild medicinal plants in the monti sicani regional park (Sicily, Italy). *J. Ethnopharmacol.* 153, 568–586. doi: 10.1016/j.jep.2014.02.032

Upadhyay, B., Singh, K. P., and Kumar, A. (2011). Ethno-veterinary uses and informants consensus factor of medicinal plants of sariska region, rajasthan, India. *J. Ethnopharmacol.* 133, 14–25. doi: 10.1016/j.jep.2010.08.054

Vandebroek, I., Van Damme, P., Van Puyvelde, L., Arrazola, S., and De Kimpe, N. (2004). A comparison of traditional healers' medicinal plant knowledge in the Bolivian Andes and Amazon. *Soc. Sci. Med.* 59, 837–849. doi: 10.1016/j.socscimed.2003.11.030

Van de Waal, D. B., Elser, J. J., Martiny, A. C., Sterner, R. W., and Cotner, J. B. (2018). Editorial: Progress in ecological stoichiometry. *Front. Microbiol.* 9. doi: 10.3389/fmicb.2018.01957

Voeks, R. A. (2004). Disturbance pharmacopoeias: Medicine and myth from the humid tropics. Ann. Assoc. Am. Geogr. 94, 868–888.

Vorrath, J., and Voss, M. (2019). The hidden dangers of falsified and substandard medicines: developing countries are most affected by the illegal trade. (SWP comment, 25/2019) (Berlin: Stiftung Wissenschaft und Politik-SWP Deutsches Institut für Internationale Politik und Sicherheit). doi: 10.18449/2019C25

Yaoitcha, A. S. (2016). Biologie de la conservation des plantes ligneuses médicinales au bénin (République du Bénin: Diversité, Vulnérabilité et Priorisation, Thèse de Doctorat, FSA/UAC), 194.

Yoro, B. M. (2012). Pluralisme thérapeutique et recours aux soins en milieu rural ivoirien: Approche méthodologique. *Recherches Qualit.* 31 (1), 47–61. doi: 10.7202/1085022ar

Zeileis, A., Leisch, F., Hornik, K., and Kleiber, C. (2002). Strucchange: An r package for testing for structural change in linear regression models. *J. Stat. Softw.* 7 (2), 1–38. doi: 10.18637/jss.v007.i02